# UNITED STATES SECURITIES AND EXCHANGE COMMISSION

WASHINGTON, D.C. 20549

# FORM 10-K

# ANNUAL REPORT PURSUANT TO SECTION 13 OR 15(d) OF THE SECURITIES EXCHANGE ACT OF 1934

For the fiscal year ended December 31, 2024

OR

# □ TRANSITION REPORT PURSUANT TO SECTION 13 OR 15(d) OF THE SECURITIES EXCHANGE ACT OF 1934

For the transition period from \_\_\_\_\_ to \_\_\_\_\_

| ommission File<br>Number | Exact Na<br>Principal Executiv        | me of Registran | State of Incorporation | I.R.S. Employer<br>Identification No |          |            |
|--------------------------|---------------------------------------|-----------------|------------------------|--------------------------------------|----------|------------|
| 001-37665                | HERTZ GLOBAL HOLDINGS, INC            |                 |                        |                                      | Delaware | 61-1770902 |
|                          | 8501 Williams Road,<br>(239) 301-7000 | Estero,         | Florida                | 33928                                |          |            |
| 001-07541                | THE HERTZ CORPORATION                 |                 |                        |                                      | Delaware | 13-1938568 |
|                          | 8501 Williams Road,<br>(239) 301-7000 | Estero,         | Florida                | 33928                                |          |            |

Securities registered pursuant to Section 12(b) of the Act:

|   |   | Title of each class  | Trading<br>Symbol(s) | Name of each exchange on w<br>registered | hich        |
|---|---|--|----------------------|--|-------------|
| Hertz Global Holdings, Inc.   | Common Stock  | Par value \$0.01 per share   | HTZ                  | The Nasdaq Stock Market LLC              |             |
| Hertz Global Holdings, Inc.   | Warrants to purchase<br>Common Stock                            | Each exercisable for one share of Hertz<br>Global Holdings, Inc. common stock at a<br>exercise price of \$13.61 per share, subje<br>adjustment | in                   | The Nasdaq Stock Market LLC              |             |
| The Hertz Corporation   | None  |  | None                 | None                                     |             |
|   | Sec   | urities registered pursuant to Section 12(g  | g) of the Act:       |  |             |
| Hertz Global Holdings, Inc.   | None  |  |                      |  |             |
| The Hertz Corporation   | None  |  |                      |  |             |
| Indicate by check mark if the regis<br>Hertz Global Holdings, I<br>The Hertz Corporation  | nc. Yes 🗵 No 🗆  | ed issuer, as defined in Rule 405 of the Secur   | ities Act.           |  |             |
| Indicate by check mark if the regis<br>Hertz Global Holdings, I<br>The Hertz Corporation¹ | nc. Yes □ No ⊠  | orts pursuant to Section 13 or Section 15(d)   | of the Act.          |  |             |
|   | iod that the Registrant was re<br>nc. Yes ⊠ No □                | I reports required to be filed by Section 13<br>quired to file such reports), and (2) has been   |                      |  | preceding   |
|   |   | ct to the filing requirements of Section 13 or<br>preceding 12 months as if it was subject to su   |                      |  | all reports |
|   | 12 months (or for such shorten nc. Yes $\boxtimes$ No $\square$ | ectronically every Interactive Data File requir<br>er period that the registrant was required to su  |                      | suant to Rule 405 of Regulation S-T (§2  | 232.405 of  |
|   |   | rated filer, an accelerated filer, a non-acceler<br>', "smaller reporting company" and "emerging   |                      |  | company.    |
| Hertz Global Holdings, Inc.   | Large accelerate  | ed filer   Accelerate  | ed filer 🛛 🗵         | Non-accelerated filer                    |             |
|   | Smaller reporting c   |  |                      |  |             |
|   | use the extended transiti                                       | pany, indicate by checkmark if the registrant<br>ion period for complying with any new of<br>ided pursuant to Section 13(a) of the Exchan      | r revised financial  |  |             |
|   |   |  |                      |  | _           |

 The Hertz Corporation
 Large accelerated filer
 Accelerated filer
 Non-accelerated filer
 Non-accelerated filer

 Smaller reporting company
 Emerging growth company
 Image: Company

| use the exter   | growth company, indicate by checkmark if the registrant had<br>ded transition period for complying with any new or re-<br>ndards provided pursuant to Section 13(a) of the Exchange.   | evised financial  |  |  |
|---|--|---|--|--|
|   | iled a report on and attestation to its management's assess<br>i U.S.C. 7262(b)) by the registered public accounting firm the  | ment of the effectiveness of its internal control over financial reporting at prepared or issued its audit report.                            |  |  |
| If securities are registered pursuant to Section 12(b<br>an error to previously issued financial statements.<br>Hertz Global Holdings, Inc. □<br>The Hertz Corporation □  | ) of the Act, indicate by check mark whether the financial sta   | atements of the registrant included in the filing reflect the correction of   |  |  |
| Indicate by check mark whether any of those error of<br>executive officers during the relevant recovery perio<br>Hertz Global Holdings, Inc. □<br>The Hertz Corporation □ |  | is of incentive-based compensation received by any of the registrant's  |  |  |
| Indicate by check mark whether the registrant is a s<br>Hertz Global Holdings, Inc. Yes □ No ☑<br>The Hertz Corporation Yes □ No ⊠  | hell company (as defined in Rule 12b-2 of the Exchange Act<br>]  | t).   |  |  |
|   |  | Holdings, Inc. as of June 30, 2024, the last business day of the most<br>of Market on such date was \$438 million. There is no market for The |  |  |
| Indicate by check mark whether the registrant has to the distribution of securities under a plan confirm  |  | on 12, 13 or 15(d) of the Securities Exchange Act of 1934 subsequent  |  |  |
| Indicate the number of shares outstanding of each   | of the registrants' classes of common stock, as of the latest p  | practicable date.   |  |  |
|   | Class  | Shares Outstanding as of February 6, 2025   |  |  |
| Hertz Global Holdings, Inc.   | Common Stock, par value \$0.01 per share   | 306,833,824   |  |  |
| The Hertz Corporation (1)   | Common Stock, par value \$0.01 per share   | 100   |  |  |
|   |  | <sup>(1)</sup> (100% owned by<br>Rental Car Intermediate Holdings, LLC)   |  |  |
|   | DOCUMENTS INCORPORATED BY REFERE   | NCE   |  |  |
| Hertz Global Holdings, Inc.   | Certain information required by Items 10, 11, 12 and 13 of Part III of this Form 10-K is incorporated by reference to Hertz<br>Global Holdings, Inc.'s definitive proxy statement for its 2025 Annual Meeting of Stockholders. Hertz Global Holdings, Inc.<br>intends to file such definitive proxy statement with the Securities and Exchange Commission no later than 120 days after its<br>fiscal year ended December 31, 2024. |   |  |  |
| The Hertz Corporation   | None   |   |  |  |

# TABLE OF CONTENTS

|                  |   | Page       |
|------------------|---|------------|
| <u>GLOSSARY</u>  | <u>OF TERMS</u>   | i          |
| <u>EXPLANATC</u> |   | <u>iv</u>  |
| CAUTIONAR        | RY NOTE REGARDING FORWARD-LOOKING STATEMENTS AND SUMMARY OF RISK FACTORS              | <u>v</u>   |
| PART I           |   |            |
| <u>ITEM 1.</u>   | BUSINESS  | <u>1</u>   |
| <u>ITEM 1A.</u>  | RISK FACTORS  | <u>20</u>  |
| <u>ITEM 1B.</u>  | UNRESOLVED STAFF COMMENTS   | <u>41</u>  |
| <u>ITEM 1C.</u>  | CYBERSECURITY   | <u>41</u>  |
| <u>ITEM 2.</u>   | PROPERTIES  | <u>42</u>  |
| <u>ITEM 3.</u>   | LEGAL PROCEEDINGS   | <u>43</u>  |
| <u>ITEM 4.</u>   | MINE SAFETY DISCLOSURES   | <u>43</u>  |
|                  | ON ABOUT OUR EXECUTIVE OFFICERS   | <u>44</u>  |
| PART II          |   |            |
| <u>ITEM 5.</u>   | MARKET FOR REGISTRANT'S COMMON EQUITY, RELATED STOCKHOLDER MATTERS AND ISSUER         |            |
|                  | PURCHASES OF EQUITY SECURITIES  | <u>46</u>  |
| <u>ITEM 6.</u>   | [RESERVED]  | <u>47</u>  |
| <u>ITEM 7.</u>   | MANAGEMENT'S DISCUSSION AND ANALYSIS OF FINANCIAL CONDITION AND RESULTS OF OPERATIONS | <u>47</u>  |
| <u>ITEM 7A.</u>  | QUANTITATIVE AND QUALITATIVE DISCLOSURES ABOUT MARKET RISK                            | <u>73</u>  |
| <u>ITEM 8.</u>   | FINANCIAL STATEMENTS AND SUPPLEMENTARY DATA   | <u>75</u>  |
| <u>ITEM 9.</u>   | CHANGES IN AND DISAGREEMENTS WITH ACCOUNTANTS ON ACCOUNTING AND FINANCIAL DISCLOSURE  | <u>153</u> |
| <u>ITEM 9A.</u>  | CONTROLS AND PROCEDURES   | <u>153</u> |
| <u>ITEM 9B.</u>  | OTHER INFORMATION   | <u>154</u> |
| <u>ITEM 9C.</u>  | DISCLOSURE REGARDING FOREIGN JURISDICTIONS THAT PREVENT INSPECTIONS                   | <u>154</u> |
| <u>PART III</u>  |   |            |
| <u>ITEM 10.</u>  | DIRECTORS, EXECUTIVE OFFICERS AND CORPORATE GOVERNANCE                                | <u>155</u> |
| <u>ITEM 11.</u>  | EXECUTIVE COMPENSATION  | <u>156</u> |
| <u>ITEM 12.</u>  | SECURITY OWNERSHIP OF CERTAIN BENEFICIAL OWNERS AND MANAGEMENT AND RELATED            |            |
|                  | STOCKHOLDER MATTERS   | <u>156</u> |
| ITEM 13.         | CERTAIN RELATIONSHIPS AND RELATED TRANSACTIONS, AND DIRECTOR INDEPENDENCE             | <u>156</u> |
| <u>ITEM 14.</u>  | PRINCIPAL ACCOUNTANT FEES AND SERVICES  | 157        |
| PART IV          |   |            |
| ITEM 15.         | EXHIBITS AND FINANCIAL STATEMENT SCHEDULES  | <u>158</u> |
| EXHIBIT INC      | ) <u>EX</u>   | <u>159</u> |
| SIGNATURE        | <u>S</u>  | <u>171</u> |
|                  |   |            |

#### **GLOSSARY OF TERMS**

Unless the context otherwise requires in this Annual Report on Form 10-K for the year ended December 31, 2024, we use the following defined terms:

- "2024 Annual Report" or "Combined Form 10-K" means this Annual Report on Form 10-K for the year ended December 31, 2024, which combines the annual reports on Form 10-K for each of Hertz Global Holdings, Inc. and The Hertz Corporation into a single filing;
- (ii) "Amendment No. 8" means the April 2024 amendment to the First Lien Credit Agreement as further described in Note 7, "Debt," in Part II, Item 8 of this 2024 Annual Report;
- (iii) "Americas RAC" means our rental car reportable segment consisting of the countries and regions of the U.S., Canada, Latin America and the Caribbean;
- (iv) "Bankruptcy-related litigation reserve" means the litigation reserve related to a make-whole and post-petition interest claim by a holder of certain of the Company's unsecured senior notes, which were paid in full and terminated in connection with our bankruptcy emergence in June 2021, as further described in Note 15, "Contingencies and Off-Balance Sheet Commitments," in Part II, Item 8 of this 2024 Annual Report;
- (v) "Board" means the Hertz Holdings Board of Directors;
- (i) "Code" means the Internal Revenue Code of 1986, as amended;
- (ii) "Company," "we," "our" and "us" mean Hertz Global and Hertz interchangeably;
- (iii) "company-operated" rental locations are those through which we, or an agent of ours, rent vehicles that we own or lease;
- (iv) "concessions" mean licensing or permitting agreements or arrangements granting us the right to conduct our vehicle rental business at airports;
- (v) "EVs" means electric vehicles;
- (vi) "Exchangeable Notes" means the 8.000% Exchangeable Senior Second-Lien Secured Paid-in-Kind ("PIK") Notes due 2029 as further described in Note 7, "Debt," in Part II, Item 8 of this 2024 Annual Report;
- (vii) "Exchange Act" means the Securities Exchange Act of 1934, as amended;
- (viii) "FASB" means the Financial Accounting Standards Board;
- (ix) "First Lien Credit Agreement" means the credit agreement Hertz entered into in June 2021 governing the First Lien RCF and Term Loans;
- (x) "First Lien Credit Facilities" means the First Lien RCF and Term Loans, collectively, provided for under the First Lien Credit Agreement;
- (xi) "First Lien RCF" means the senior secured revolving credit facility governed under the First Lien Credit Agreement;
- (xii) "First Lien Senior Notes" means the 12.625% First Lien Senior Secured Notes due 2029 as further described in Note 7, "Debt," in Part II, Item 8 of this 2024 Annual Report;

- (xiii) "Hertz" means The Hertz Corporation, its consolidated subsidiaries and VIEs, our primary operating company and a direct wholly owned subsidiary of Rental Car Intermediate Holdings, LLC, which is wholly owned by Hertz Holdings;
- (xiv) "Hertz Global" means Hertz Global Holdings, Inc., our top-level holding company, its consolidated subsidiaries and VIEs, including The Hertz Corporation;
- (xv) "Hertz Gold Plus Rewards" means our customer loyalty program and our global expedited rental program;
- (xvi) "Hertz Holdings" means Hertz Global Holdings, Inc., excluding its subsidiaries and VIEs;
- (xvii) "Hertz Ultimate Choice" is an offering at select airport locations in the U.S. that allows customers to choose their vehicle from a range of makes, models and colors available within the zone indicated on their reservation;
- (xviii) "HVF III" refers to Hertz Vehicle Financing III LLC, a wholly owned, special-purpose and bankruptcy-remote subsidiary of Hertz;
- (xix) "International RAC" means our rental car reportable segment consisting of the countries and regions outside of the U.S., Canada, Latin America and the Caribbean;
- (xx) "non-program vehicles" means vehicles not purchased under repurchase or guaranteed depreciation programs and thus for which we are exposed to residual risk;
- (xxi) "Plan Sponsors" means collectively Apollo Capital Management L.P. and its affiliates, Knighthead Capital Management, LLC and its affiliates and Certares Opportunities LLC and its affiliates, whom sponsored the Company's emergence from bankruptcy in June 2021;
- (xxii) "program vehicles" means vehicles purchased under repurchase or guaranteed depreciation programs with vehicle manufacturers;
- (xxiii) "Public Warrants" means 30-year public warrants as further described in Note 18, "Public Warrants Hertz Global," in Part II, Item 8 of this 2024 Annual Report;
- (xxiv) "replacement renters" means renters who need vehicles while their vehicle is being repaired or is temporarily unavailable for other reasons;
- (xxv) "SEC" means the United States Securities and Exchange Commission;
- (xxvi) "Term Loans" means the Term B Loan, Incremental Term B Loan and Term C Loan, collectively, which are governed under the First Lien Credit Agreement;
- (xxvii) "U.K." means the United Kingdom;
- (xxviii) "U.S." means the United States of America;
- (xxix) "U.S. GAAP" means accounting principles generally accepted in the U.S.;
- (xxx) "vehicles" means cars, vans, crossovers and light trucks; and
- (xxxi) "VIE" means variable interest entity.

We have proprietary rights to a number of trademarks used in this 2024 Annual Report that are important to our business, including, without limitation, Hertz, Dollar, Thrifty, Hertz Gold Plus Rewards and Hertz Ultimate Choice. Solely for convenience, we have omitted the ® and ™ trademark designations for trademarks named in this 2024 Annual Report, but references should not be construed as any indicator that their respective owners will not assert, to the fullest extent under applicable law, their rights thereto.

# EXPLANATORY NOTE

# COMBINED FORM 10-K

This 2024 Annual Report combines the annual reports on Form 10-K for the year ended December 31, 2024 of Hertz Global and Hertz.

Hertz Global owns all shares of the common stock of Hertz through its wholly owned subsidiary, Rental Car Intermediate Holdings, LLC.

Management operates Hertz Global and Hertz as one enterprise. The management of Hertz Global consists of the same members as the management of Hertz. These individuals are officers of Hertz Global and Hertz and are employees of Hertz. The members of Hertz's Board are all executive officers of Hertz Global.

We believe combining the annual reports on Form 10-K of Hertz Global and Hertz into this single report results in the following benefits:

- enhancing investors' understanding of Hertz Global and Hertz by enabling investors to view the business as a whole in the same manner as management views and operates the business;
- eliminating duplicative disclosure and providing a more streamlined and readable presentation since a substantial portion of the disclosures apply to both Hertz Global and Hertz; and
- creating time and cost efficiencies through the preparation of one combined annual report instead of two separate annual reports.

Hertz, generally through its subsidiaries, holds all of the revenue earning vehicles, property, plant and equipment, and all other assets, including the ownership interests in consolidated and unconsolidated VIEs, of the business. Hertz conducts the operations of the business and is structured as a corporation with no publicly traded equity. Except to the extent that net proceeds from security issuances by Hertz Global and cash exercises of Hertz Global Public Warrants, are contributed to Hertz, Hertz generates its required capital through its operations or financing activities, including the incurrence of indebtedness.

Hertz Global does not conduct business itself, other than issuing public equity or debt obligations, or receiving proceeds from cash exercises of Public Warrants from time to time, and incurring expenses required to operate as a public company.

Differences between the financial statements of Hertz Global and Hertz are generally limited to the activity described above and the remaining assets, liabilities, revenues and expenses of Hertz Global and Hertz are the same on their respective financial statements.

Although Hertz is generally the entity that enters into contracts, holds assets and incurs debt, Hertz Global consolidates Hertz for financial statement purposes, and therefore, disclosures that relate to activities of Hertz also generally apply to Hertz Global. In the sections that combine disclosures of Hertz Global and Hertz, this report refers to actions as being actions of the Company, or Hertz Global. When appropriate, Hertz Global and Hertz are named specifically for their individual disclosures, and any significant differences between the operations and results of Hertz Global and Hertz are separately disclosed and explained.

This report also includes separate Exhibit 31 and Exhibit 32 certifications for each of Hertz Global and Hertz in order to establish that the Chief Executive Officer and the Chief Financial Officer of each entity have made the requisite certifications and that Hertz Global and Hertz are compliant with Rule 13a-15 and Rule 15d-15 of the Exchange Act and with 18 U.S.C. §1350.

This Combined Form 10-K is separately filed by Hertz Global Holdings, Inc. and The Hertz Corporation. Each registrant hereto is filing on its own behalf all of the information contained in this 2024 Annual Report that relates to such registrant. Each registrant hereto is not filing any information that does not relate to such registrant and therefore makes no representation as to any such information.

iv

#### CAUTIONARY NOTE REGARDING FORWARD-LOOKING STATEMENTS AND SUMMARY OF RISK FACTORS

Certain statements contained or incorporated by reference in this 2024 Annual Report include "forward-looking statements." Forward-looking statements are identified by words such as "believe," "expect," "project," "potential," "anticipate," "intend," "plan," "estimate," "seek," "will," "may," "would," "should," "could," "forecasts," "guidance" or similar expressions, and include information concerning our liquidity, our results of operations, our business strategies, economic and industry conditions and other information. These forward-looking statements are based on certain assumptions that we have made in light of our experience in the industry, as well as our perceptions of historical trends, current conditions, expected future developments and other factors. We believe these judgments are reasonable, but you should understand that these forward-looking statements are not guarantees of future performance or results, and our actual results could differ materially from those expressed in the forward-looking statements due to a variety of important factors, both positive and negative.

Important factors that could affect our actual results and cause them to differ materially from those expressed in forward-looking statements include, among other things, those that may be disclosed from time to time in subsequent reports filed with or furnished to the SEC, those described under Item 1A, "Risk Factors," set forth in this 2024 Annual Report, and the following, which also summarizes the principal risks of our business:

- mix of program and non-program vehicles in our fleet, which can lead to increased exposure to residual value risk upon disposition;
- the potential for residual values associated with non-program vehicles in our fleet to decline, including suddenly or unexpectedly, or fail to follow historical seasonal patterns;
- our ability to purchase adequate supplies of competitively priced vehicles at a reasonable cost in order to efficiently service rental demand, including upon any disruptions in the global supply chain;
- our ability to effectively dispose of vehicles, at the times and through the channels, that maximize our returns;
- the age of our fleet and its impact on vehicle carrying costs and customer service scores, as well as on our ability to sell vehicles at acceptable prices and times;
- disruptions in the supply chain, including in connection with any increase in tariffs;
- whether a manufacturer of our program vehicle fulfills its repurchase obligations;
- the frequency or extent of manufacturer safety recalls;
- levels of travel demand, particularly business and leisure travel in the U.S. and in global markets;
- seasonality and other occurrences that disrupt rental activity during our peak periods, including in critical geographies;
- our ability to accurately estimate future levels of rental activity and adjust the number, location and mix of vehicles used in our rental operations accordingly;
- our ability to implement our business strategy or strategic transactions, including our ability to implement plans to support a modern mobility ecosystem;
- our ability to achieve cost savings and normalized depreciation levels, as well as revenue enhancements from our profitability initiatives and other operational programs;
- our ability to adequately respond to changes in technology impacting the mobility industry;
- significant changes in the competitive environment and the effect of competition in our markets on rental volume and pricing;
- our reliance on third-party distribution channels and related prices, commission structures and transaction volumes;
- our ability to offer services for a favorable customer experience, and to retain and develop customer loyalty and market share;

#### CAUTIONARY NOTE REGARDING FORWARD LOOKING STATEMENTS AND SUMMARY OF RISK FACTORS (Continued)

- our ability to maintain our network of leases and vehicle rental concessions at airports and other key locations in the U.S. and internationally;
- our ability to maintain favorable brand recognition and a coordinated branding and portfolio strategy;
- our ability to attract and retain effective front-line employees, senior management and other key employees;
- our ability to effectively manage our union relations and labor agreement negotiations;
- our ability to manage and respond to cybersecurity threats and cyber attacks on our information technology systems or those of our third-party providers;
- our ability, and that of our key third-party partners, to prevent the misuse or theft of information we possess, including as a result of cyber attacks and other security threats;
- our ability to evaluate, maintain, upgrade and consolidate our information technology systems;
- our ability to comply with current and future laws and regulations in the U.S. and internationally regarding data protection, data security and privacy risks;
- risks associated with operating in many different countries, including the risk of a violation or alleged violation of applicable anticorruption or anti-bribery laws, and our ability to repatriate cash from non-U.S. affiliates without adverse tax consequences;
- risks relating to tax laws, including those that affect our ability to recapture accelerated tax depreciation and expensing, as well as any adverse determinations or rulings by tax authorities;
- our ability to utilize our net operating loss carryforwards;
- our exposure to uninsured liabilities relating to personal injury, death and property damage, or otherwise, including material litigation;
- the potential for adverse changes in laws, regulations, policies or other activities of governments, agencies and similar organizations, including those related to environmental matters, optional insurance products or policies, franchising and licensing matters, the ability to pass-through rental car related expenses or taxes, among others, that affect our operations, our costs or applicable tax rates;
- the risk of an impairment of our long-lived assets, which risk could be impacted by, among other things, the timing of our fleet rotation;
- our ability to recover our goodwill and indefinite-lived intangible assets when performing impairment analysis;
- the potential for changes in management's best estimates and assessments;
- our ability to maintain an effective compliance program;
- the availability of earnings and funds from our subsidiaries;
- our ability to comply, and the cost and burden of complying, with corporate and social responsibility regulations or expectations
  of stakeholders, and otherwise advance our corporate responsibility priorities;
- the availability of additional, or continued sources, of financing at acceptable rates for our revenue earning vehicles and to refinance our existing indebtedness, and our ability to comply with the covenants in the agreements governing our indebtedness;
- the extent to which our consolidated assets secure our outstanding indebtedness;
- volatility in our share price, our ownership structure and certain provisions of our charter documents, which could, among other things, negatively affect the market price of our common stock;

## CAUTIONARY NOTE REGARDING FORWARD LOOKING STATEMENTS AND SUMMARY OF RISK FACTORS (Continued)

- our ability to implement an effective business continuity plan to protect the business in exigent circumstances;
- · our ability to effectively maintain effective internal control over financial reporting; and
- our ability to execute strategic transactions.

You should not place undue reliance on forward-looking statements. All forward-looking statements attributable to us, or persons acting on our behalf, are expressly qualified in their entirety by the foregoing cautionary statements. All such statements speak only as of the date of this 2024 Annual Report and, except as required by law, we undertake no obligation to update or revise publicly any forward-looking statements, whether as a result of new information, future events or otherwise.

#### PART I

#### **ITEM 1. BUSINESS**

#### **OUR COMPANY**

Hertz Holdings was incorporated in Delaware in 2015 to serve as the top-level holding company for Rental Car Intermediate Holdings, LLC, which wholly owns Hertz, Hertz Global's primary operating company. Hertz was incorporated in Delaware in 1967 and is a successor to corporations that have been engaged in the vehicle rental and leasing business since 1918.

We are engaged principally in the business of renting vehicles primarily through our Hertz, Dollar and Thrifty brands. As of December 31, 2024, we operated our vehicle rental business globally from approximately 11,200 company-operated and franchisee locations across approximately 160 countries and jurisdictions, including the U.S., Europe, Africa, Asia, Australia, Canada, the Caribbean, Latin America, the Middle East and New Zealand. We are one of the largest worldwide vehicle rental companies and our Hertz brand name is among the most recognized globally. We have an extensive network of airport and off airport rental locations in the U.S. and major European markets.

#### Our Strategy

Our strategy is focused on excellence in execution of the basics. We are committed to delivering unmatched customer experiences, optimizing fleet economics and building on our leadership in ride share. Continuing to build on our brand strength, global network and global fleet management capabilities, while also combining those efforts with investments in technology, shared mobility and a digital-first customer experience, will allow us to deliver on the basics and remain a central player in the modern mobility ecosystem.

#### OUR BUSINESS SEGMENTS

The Company has identified two reportable segments, which are consistent with its operating segments, as follows:

- Americas RAC Rental of vehicles, as well as sales of vehicles and value-added services, in the U.S., Canada, Latin America and the Caribbean. We maintain a substantial network of company-operated rental locations in this segment and we have franchisees and partners that operate rental locations under our brands; and
- International RAC Rental of vehicles, as well as sales of vehicles and value-added services, in locations other than the U.S., Canada, Latin America and the Caribbean. We maintain a substantial network of company-operated rental locations, a majority of which are in Europe, and we have franchisees and partners that operate rental locations under our brands. As of December 31, 2024, approximately 70% of our franchised locations were in markets covered by our International RAC segment.

In addition to the two reportable segments, we have corporate operations. We assess performance and allocate resources based upon the financial information for our operating segments.

For further financial information on our segments, see (i) "Management's Discussion and Analysis of Financial Condition and Results of Operations–Results of Operations and Selected Operating Data by Segment" in Part II, Item 7 of this 2024 Annual Report and (ii) Note 19, "Segment Information," in Part II, Item 8 of this 2024 Annual Report.

#### **ITEM 1. BUSINESS (Continued)**

### Americas RAC and International RAC Segments

#### **Our Brands**



Our Americas RAC and International RAC vehicle rental businesses are primarily operated through our three largest brands — Hertz, Dollar, and Thrifty. We offer multiple brands to provide customers a full range of rental services at different price points, levels of service, offerings and products. These brands generally maintain separate rental locations (e.g., separate airport counters), and use distinct reservation, marketing and other customer contact activities. We achieve synergies across our brands by, among other things, utilizing a single fleet and fleet management team and, where applicable, combined vehicle maintenance, vehicle cleaning and back office functions.

Our top tier brand, Hertz, is one of the most recognized brands in the world. It offers premium customer service, as evidenced by the numerous published best-in-class vehicle rental awards that the brand has been awarded over time, both in the U.S. and internationally. The Hertz brand's tagline of "Hertz. Let's Go!" expresses our commitment to quality, seamless travel. The Hertz brand provides customers with several innovative offerings, such as Hertz Gold Plus Rewards, Hertz Ultimate Choice and access to vehicles offered through our specialty collections. The Hertz brand seeks to maintain its position as a premier provider of vehicle rental services through an intense focus on service, loyalty, quality and product innovation.

Our smart value brand, Dollar, is marketed as a smart choice for financially focused travelers looking for a dependable car. The Dollar brand's core focus is serving family, leisure and small business travelers through the airport vehicle rental channel, both in the U.S. and internationally. Dollar's tagline of "We never forget whose dollar it is" expresses the brand's mission of providing a reliable rental experience at a price that works.

Our deep value brand, Thrifty, competes as a cost-conscious offering for travelers seeking to find a good deal. The Thrifty brand's core focus is serving leisure travelers through the airport vehicle rental channel, both in the U.S. and internationally. Thrifty's tagline of "The Absolute Best Car for Your Money" expresses the brand's focus on being the rental brand that puts the customer in control of where to splurge and where to save.

## Operations

#### Locations

We operate our brands at both airport and off airport locations that utilize common vehicle fleets, are supervised by common country, regional and local area management, use many common systems and rely on common vehicle maintenance and administrative centers. Additionally, our airport and off airport locations utilize common marketing activities and have many of the same customers. We regard both types of locations as aspects of a single, unitary vehicle rental business. Off airport revenues comprised 34% of our worldwide vehicle rental revenues in 2024 and 2023. Our Americas RAC vehicle rental operations have company-operated locations primarily in the U.S. and Canada. Our International RAC vehicle rental operations have company-operated locations, the Czech Republic, France, Germany, Italy, Luxembourg, the Netherlands, New Zealand, Slovakia, Spain and the United Kingdom.

#### Airport

As of December 31, 2024, we had approximately 2,000 airport rental locations in our Americas RAC segment and approximately 1,500 airport rental locations in our International RAC segment. We believe that our extensive global network of locations contributes to our success by providing consistency of our service, cost control, improved Vehicle Utilization (as defined in Part II, Item 7 of this 2024 Annual Report), competitive pricing and our ability to offer one-way rentals.

## **ITEM 1. BUSINESS (Continued)**

For our airport company-operated rental locations, we are dependent on, and have obtained, concessions or similar leasing agreements or arrangements, that grant us the right to conduct a vehicle rental business at the respective airport. Our concessions were obtained from the airports' operators, which are typically governmental bodies or authorities, following either negotiation or bidding for the right to operate a vehicle rental business. The terms of an airport concession typically require us to pay the airport's operator concession fees based upon a specified percentage of the revenues we generate at the airport, subject to a minimum annual guarantee. Under most concessions, we are required to pay fixed rent for terminal counters or other leased properties and facilities. Most concessions are for a fixed length of time, while others create operating rights and payment obligations that are terminable at any time.

The terms of our concessions typically do not forbid us from seeking, and in most instances actually explicitly permit us to seek, reimbursement from customers for concession fees we pay; however, in certain jurisdictions the applicable law limits or forbids our ability to do so. Where we are permitted to seek such reimbursement, it is our general practice to do so. Certain of our concession agreements may require the consent of the airport's operator in connection with material changes in our ownership. A growing number of larger airports are building, or assessing the feasibility of, consolidated airport vehicle rental facilities to alleviate congestion at the airport. These consolidated rental facilities provide a more common customer experience and may eliminate certain competitive advantages among the brands as competitors operate out of one centralized facility for both customer rental and return operations, share consolidated transportation operations and maintain image standards mandated by the airports. The costs associated with the development of these consolidated facilities are typically funded through the collection of customer facility charges, which are required to be collected by rental car companies from their customers.

#### Off Airport

As of December 31, 2024, we had approximately 3,000 off airport locations in our Americas RAC segment and approximately 4,700 off airport rental locations in our International RAC segment. Our off airport rental customers include people who prefer to rent vehicles closer to their home or place of work for business or leisure purposes, as well as those needing to travel to or from airports. Our off airport customers also include people who have been referred by, or whose rental costs are being wholly or partially reimbursed by, insurance companies following accidents in which their vehicles were damaged, those expecting to lease vehicles that are not yet available from their leasing companies and replacement renters. In addition, our off airport customers include drivers for certain ride share companies (our "Ride Share Partners"), which is further described in "Ride Share Rentals" below.

When compared to our airport rental locations, an off airport rental location typically uses a smaller rental facility with fewer employees, conducts pick-up and delivery services and serves replacement renters using specialized systems and processes. On average, off airport locations generate fewer transactions per period than airport locations.

Our off airport locations offer the following benefits:

- providing customers a more convenient and geographically extensive network of rental locations, thereby creating revenue opportunities from replacement renters, non-airline travel renters and airline travelers with local rental needs;
- providing us a more balanced revenue mix by reducing our reliance on air travel and therefore reducing our exposure to external events that may disrupt airline travel trends;
- contributing to higher Vehicle Utilization as a result of the longer average rental periods associated with off airport business, compared to those of airport rentals;
- creating efficiencies in vehicle and labor demand planning, as replacement rental volume is less seasonal than that of other business and leisure rentals; and
- creating cross-selling opportunities for us to promote off airport rentals among frequent airport Hertz Gold Plus Rewards program renters and, conversely, to promote airport rentals to off airport renters.

# **ITEM 1. BUSINESS (Continued)**

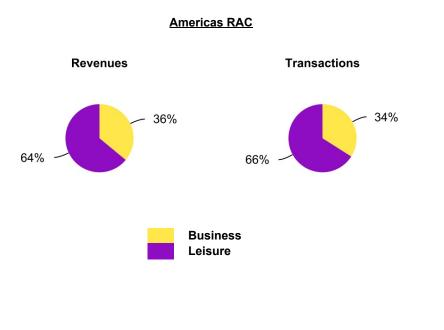
#### **Customers and Business Mix**

We conduct various sales and marketing programs to attract and retain customers. Our sales force calls on companies, government agencies and other organizations whose employees and associates need to rent vehicles for business or official purposes. Our sales force also calls on organizations, such as insurance and leasing companies, automobile repair companies and vehicle dealers whose customers need replacement rentals. In addition, our sales force works with membership associations, tour operators, travel companies, ride share companies and other groups whose members, participants and customers rent vehicles for either business or leisure purposes.

We also market directly to individual renters. We advertise our vehicle rental offerings through traditional media channels, partner publications (e.g., affinity clubs, airline and hotel partners) and direct mail. We also rely on digital marketing and, for the Hertz brand, we are increasingly seeking to expand access to and use of the Hertz smartphone app.

In addition to advertising, we conduct other forms of marketing and promotion, including travel industry business partnerships and press and public relations activities.

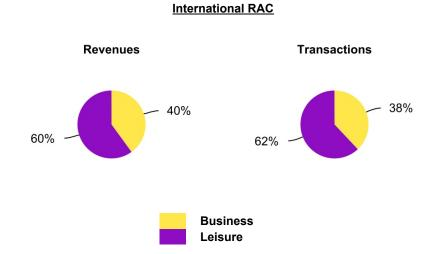
We categorize our vehicle rental business based on the general purpose (business or leisure) and type of location (airport or off airport) from which customers rent from us. The below charts set forth the percentages of rental revenues and rental transactions in our Americas RAC and International RAC segments based on these categories.



4

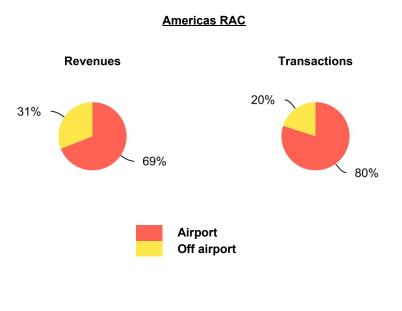
# VEHICLE RENTALS BY CUSTOMER Year Ended December 31, 2024

#### **ITEM 1. BUSINESS (Continued)**



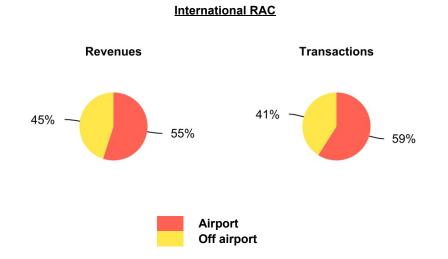
Customers who rent from us for "business" purposes include those who require vehicles in connection with commercial activities, including drivers for our Ride Share Partners, the activities of governments and other organizations or for temporary vehicle replacement purposes (i.e., replacement rentals). Most business customers rent vehicles from us on terms that we have negotiated with their employers or other entities with which they are associated, and those terms can differ from the terms on which we rent vehicles to the general public.

Customers who rent from us for "leisure" purposes include individual travelers booking vacation rentals and people renting to meet other personal needs (other than replacement rentals). Leisure rentals are generally longer in duration and generate more revenue per transaction than business rentals. Leisure rentals also include rentals by customers of U.S. and international tour operators, which are usually a part of tour packages that can include air travel and hotel accommodations.



# VEHICLE RENTALS BY LOCATION Year Ended December 31, 2024

#### **ITEM 1. BUSINESS (Continued)**



Demand for airport rentals is generally correlated with airline travel patterns, and transaction volumes generally follow global airline passenger traffic and Gross Domestic Product trends. Customers often make reservations for airport rentals when they book their flight plans, which make our relationships with travel agents, associations and other participants in the broader travel industry (e.g., airlines and hotels) a key competitive strategy in generating consistent and recurring revenue streams.

Off airport rentals include insurance replacements, and we have agreements with the referring insurers establishing the relevant rental terms, including the arrangements made for billing and payment.

#### **Customer Service Offerings**

We offer customers a wide range of services to differentiate ourselves from the competition and increase and diversify our revenue.

#### Hertz Gold Plus Rewards Program

At our major airport rental locations and certain smaller airport and off airport locations, customers participating in our Hertz Gold Plus Rewards program are able to rent vehicles in an expedited manner. Participants in our Hertz Gold Plus Rewards program often bypass the rental counter entirely and proceed directly to their vehicle upon arrival at our facility. They are also eligible to earn Hertz Gold Plus Rewards points that may be redeemed for free rental days or converted to awards of other companies' loyalty programs.

Our Hertz Gold Plus Rewards program offers three elite membership tiers that provide more frequent renters the opportunity to earn additional reward points and vehicle upgrades. When Hertz Gold Plus Rewards members make a reservation for a midsize car or above, they have access to exclusive vehicles based on their membership tier via our Hertz Ultimate Choice program which allows customers in the U.S. or Canada to choose their vehicle from a range of makes, models and colors available within the zone indicated on their reservation. Alternatively, they may upgrade at the pick-up location for a fee by choosing a vehicle from a premium upgrade zone. As of December 31, 2024, the Hertz Ultimate Choice program was offered at approximately 60 U.S. and Canada airport locations.

For the year ended December 31, 2024, rentals by Hertz Gold Plus Rewards members accounted for approximately 30% of our worldwide rental transactions. We believe the Hertz Gold Plus Rewards program provides us with a significant competitive advantage, particularly among frequent travelers, and we have targeted such travelers for participation in the program.

### **ITEM 1. BUSINESS (Continued)**

#### Other Customer Service Offerings

While our Hertz Gold Plus Rewards Members in the U.S. and Canada can regularly skip the counter through our Hertz Ultimate Choice program, starting in 2024, eligible Hertz, Dollar and Thrifty customers in the U.S. have access to our digital check-in product, which allows them to skip the counter, choose coverage options and ultimately a specific vehicle, including upgrade options. This experience saves our customers time and allows them to more precisely select a vehicle that meets their needs, allowing us to serve customers more efficiently at peak hours while providing an elevated customer experience.

We offer electronic rental agreements and returns for our Hertz and certain Dollar and Thrifty customers. Simplifying the rental transaction saves customers time and provides greater convenience through access to digitally available rental contracts. We also offer Mobile Gold Alerts, a service available to participating Hertz Gold Plus Rewards customers, through which a text message and/or email with the vehicle information and location is sent approximately 30 minutes prior to arrival, providing a renter the option to choose another vehicle. We offer Hertz e-Return, which allows customers to drop off their vehicle and go without the need to visit the rental counter. Customers can also use cashless toll lanes with our PlatePass offering where the license plate acts as a transponder.

#### **Ride Share Rentals**

We have partnered with certain ride share companies to offer vehicle rentals to their drivers in select cities in North America and Europe. This program enables us to rent vehicles on a longer-term basis than traditional business rentals and is a component of our strategy to be an active participant in the future of mobility. Using vehicles for ride share rentals also results in an increased supply of higher mileage, and thus more economical, used vehicles for our vehicle disposition programs discussed below.

Drivers for our Ride Share Partners reserve vehicles online through Ride Share Partner websites and applications and pick up vehicles from select locations. Ride share drivers can extend the vehicle rental on a recurring basis.

#### Rates, Fees and Value-Added Services

We rent a wide variety of makes and models of vehicles. We rent vehicles on an hourly (in select international markets), daily, weekend, weekly, monthly or multi-month basis, with rental charges computed on a limited or unlimited mileage rate, or on a time rate plus a mileage charge. Our rates vary by brand and at different locations depending on local market conditions and other competitive and cost factors, such as vehicle supply and overall demand. While vehicles are usually returned to the locations from which they are rented, we also allow one-way rentals from and to certain locations.

We also generate revenues from charges for value-added services, such as supplemental equipment (e.g., child seats and ski racks), loss or collision damage waivers, theft protection, liability and personal accident/effects insurance coverage, premium emergency roadside service and satellite radio. We generate additional revenues from reimbursements by customers of airport concession fees, unless the law limits or forbids us from doing so, and of vehicle licensing costs, fueling and electric charging.

#### Reservations

We price and accept reservations for our vehicles through each of our brands. Reservations are generally for a class of vehicles, such as compact, midsize or sport utility vehicle. Our inclusion of EVs in the fleet in certain cities has enabled us to also provide the opportunity for customers in those locations to reserve an EV rather than an internal-combustion engine vehicle.

We distribute pricing and content and accept reservations through multiple channels. Direct reservations are accepted at Hertz.com, Dollar.com and Thrifty.com, each of which has global and local versions in multiple languages. Hertz.com offers a range of products, prices and additional services, as well as Hertz Gold Plus

# **ITEM 1. BUSINESS (Continued)**

Rewards benefits, serving both company-operated and franchise locations. In addition to our websites, direct reservations are enabled via our Hertz smartphone application, which includes additional connected products and services. Customers may also seek reservations via travel agents or third-party travel websites.

In our major markets, including the U.S. and all other countries with company-operated locations, customers may also reserve vehicles for rental from us and our franchisees through local, national or toll-free telephone calls to our reservations center, directly through our rental locations or, in the case of insurance replacement rentals, through proprietary automated systems serving the insurance industry.

#### Franchisees

In certain U.S. and international markets, we have found it efficient to issue licenses under franchisee arrangements to independent operators who are engaged in the vehicle rental business. Franchisees rent vehicles that they own or lease and may provide related services to customers, primarily under our Hertz, Dollar or Thrifty brands. In many markets, franchisees operate franchises for multiple brands.

Although this may vary by region, franchisees generally pay an initial license fee, royalties based on a percentage of their revenues, as well as other fees, and in return are provided the use of the applicable brand name, certain operational support and training, reservations through our reservation channels, including access to reservations from corporate contracts and other services. Additionally, in countries with both corporate and franchised operations, franchisees may utilize our vehicles, and we may utilize their vehicles, to support one-way business within the country. Franchisee arrangements enable us to offer expanded national and international service and a broader one-way rental program. In addition to vehicle rental, certain international franchisees engage in vehicle leasing and the rental of chauffeur-driven vehicles, camper vans and motorcycles.

The ability to transfer a franchisee license is limited and requires our consent. Franchisee licenses are generally terminable by us only for cause or after a fixed term. All of these agreements also include a company right of first refusal should a franchisee receive a bona fide offer to sell its business. Franchisees in the U.S. typically may terminate without cause only on prior notice, generally 180 days. In certain international jurisdictions, franchisees typically do not have early termination rights absent cause. We continue to issue new licenses and, from time to time, re-acquire franchised businesses or sell company-operated locations to franchisees.

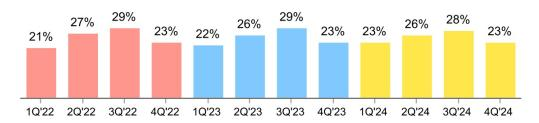
Franchise operations, including fleet acquisition, are financed independently by the franchisees, and we do not have an investment interest in the franchisees. Fees from franchisees, including initial franchise fees, generally support a portion of our brand awareness program costs, reservations system, sales and marketing efforts and certain other services and comprised approximately 2% of our worldwide vehicle rental revenues for the year ended December 31, 2024.

#### Seasonality

Our vehicle rental operations are a seasonal business with decreased levels of business in the winter months and heightened activity during the spring and summer months (our "peak season") for the majority of countries where we generate our revenues. To accommodate increased demand, we typically increase our available fleet and staff in the second and third quarters of the year to add a significant number of part-time and seasonal workers. A number of our other major operating costs, including airport concession fees, commissions and vehicle liability expenses, are directly related to revenues or transaction volumes and thus also increase in the second and third quarters. Certain operating expenses, including real estate taxes, rent, insurance, utilities, facility maintenance and other facility-related expenses, the costs of operating our information technology systems and minimum staffing costs, remain fixed and therefore do not vary based on seasonal demand.

### **ITEM 1. BUSINESS (Continued)**

The following chart presents the proportionate contribution of each quarter to full year revenue for each of the years ended December 31, 2024, 2023 and 2022. As discussed above, our peak season historically has been the second and third quarters of the year.



# **Quarterly % of Annual Worldwide Vehicle Rental Revenues**

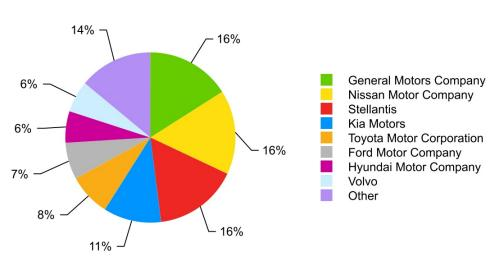
#### Fleet

During the year ended December 31, 2024, we operated a peak rental fleet in our Americas RAC and International RAC segments of approximately 473,200 vehicles and 138,000 vehicles, respectively. Purchases of vehicles are financed by active and ongoing global borrowing programs and through cash from operations. The vehicles purchased are either program vehicles or non-program vehicles. We periodically review the efficiencies of an optimal mix between program and non-program vehicles in our fleet and adjust the ratio of program and non-program vehicles as needed based on availability, vehicle economics and contract negotiations.

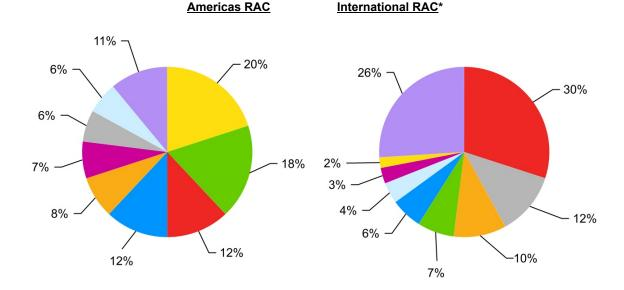
During the year ended December 31, 2024, our approximate average holding period for rental vehicles sold was 25 months in our Americas RAC segment, up approximately 20% compared to 2023 due to our accelerated fleet rotation initiative that began in the second half of 2024, which prioritized selling older vehicles. In our International RAC segment, our approximate average holding period for rental vehicles sold was 17 months, which is comparable to 2023.

# **ITEM 1. BUSINESS (Continued)**

As of December 31, 2024, our fleet composition included the following manufacturers in total and for each of our Americas RAC and International RAC segments:



Fleet Composition by Vehicle Manufacturer\* As of December 31, 2024



\* Vehicle manufacturers Daimler AG (Mercedes Benz and Smart), Renault, Mitsubishi, Mazda, Volkswagen Group and Rover Group together comprise another 21% of the International RAC fleet and are included as "Other" in the overall and International RAC charts above.

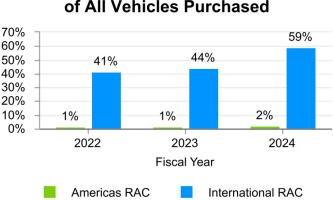
We maintain vehicle maintenance centers that provide maintenance for our fleet, many of which include sophisticated vehicle diagnostic and repair equipment, and are accepted by automobile manufacturers, as eligible, to perform warranty work. Collision damage and major repairs are generally performed by independent contractors.

# **ITEM 1. BUSINESS (Continued)**

#### Vehicle Repurchase Programs

Program vehicles are purchased under repurchase or guaranteed depreciation programs with vehicle manufacturers wherein the manufacturers agree to repurchase vehicles at a specified price or guarantee the depreciation rate on the vehicles during established repurchase periods, subject to, among other things, certain vehicle condition, mileage and holding period requirements. Repurchase prices under repurchase programs are based on the original cost less a set daily depreciation amount. These repurchase and guaranteed depreciation programs limit our residual risk with respect to vehicles purchased under the programs and allow us to reduce the variability of depreciation expense for each vehicle; however, typically the acquisition cost is higher. Program vehicles generally provide us with flexibility to increase or reduce the size of our fleet based on market demand. When we increase the percentage of program vehicles, the average age of our fleet decreases since the average holding period for program vehicles is shorter than for non-program vehicles.

Program vehicles as a percentage of all vehicles purchased within our Americas RAC and International RAC segments during the last three fiscal years were as follows:



# **Program Vehicles as a Percentage** of All Vehicles Purchased

# Other Vehicle Disposition Channels

During the year ended December 31, 2024, the vehicles sold in our U.S. and international vehicle rental operations that were not repurchased by manufacturers were sold through a variety of channels, including dealer direct wholesale channels, direct sales to third parties, retail channels and auction. We use multiple channels to provide greater flexibility and the opportunity for improved returns.

Our company-operated retail sales channel, Hertz Car Sales, consists of a network of company-operated vehicle sales locations throughout the U.S. dedicated to the sale of vehicles from our rental fleet. Vehicles disposed of through our retail outlets provide for ancillary vehicle sales revenue, such as warranty, financing and aftermarket products.

#### Competition

Competition among vehicle rental industry participants is intense and is primarily based on vehicle availability and quality, price, service, reliability, rental locations, product innovation and competition from online travel agents and vehicle rental brokers. We believe that the strength of the Hertz, Dollar and Thrifty brands, our extensive worldwide network of vehicle rental operations and our commitment to innovation provide us with a strong competitive

# **ITEM 1. BUSINESS (Continued)**

advantage. Our principal vehicle rental industry competitors are Avis Budget Group, Inc., which currently operates the Avis, Budget, ZipCar and Payless brands; Enterprise Holdings, which operates the Enterprise Rent-A-Car Company, National Car Rental and Alamo Rent A Car brands; and SIXT. We also compete with local and regional vehicle rental companies, ride share companies and peer-to-peer car sharing marketplaces.

#### Geographic Markets

# <u>U.S.</u>

The U.S. represented approximately \$37.9 billion in estimated annual industry revenues for 2024. The average number of vehicles in the U.S. vehicle rental industry in 2024 was approximately two million vehicles. U.S. industry Revenue Per Unit Per Month in 2024 was approximately \$1,387.

#### <u>Europe</u>

Europe represented approximately \$19.1 billion in estimated annual industry revenues for 2024. Europe has generally demonstrated a lower historical reliance on air travel because the European off airport vehicle rental market has been significantly more developed than in the U.S. Within Europe, the largest markets in which we do business are France, Germany, Italy, Spain and the United Kingdom. Throughout Europe, we do business through company-operated rental locations and through our franchisees or partners.

#### Asia Pacific

Asia Pacific represented approximately \$20.7 billion in estimated annual industry revenues for 2024. Within this region, the largest markets in which we do business are Australia, China, Japan and New Zealand. In each of these countries, we do business through company-operated rental locations and through our franchisees or partners.

#### Middle East and Africa

The Middle East and Africa represented approximately \$3.7 billion in estimated annual industry revenues for 2024. Within these regions, the largest markets in which we do business are South Africa and the United Arab Emirates. In each of these countries, we do business through our franchisees.

#### Latin America

Latin America represented approximately \$5.1 billion in estimated annual industry revenues for 2024. Within Latin America, the largest markets in which we do business are Argentina, Mexico and Panama. In each of these countries, we do business through our franchisees or partners.

## EMPLOYEES AND HUMAN CAPITAL MANAGEMENT

As of December 31, 2024, we employed approximately 26,000 persons, consisting of approximately 19,500 persons in the U.S. and approximately 6,500 persons internationally.

Certain employees outside the U.S. are covered by a wide variety of union contracts and governmental regulations affecting, among other things, compensation, job retention rights and pensions. Labor contracts covering the terms of employment of approximately 30% of our workforce in the U.S. (including those in the U.S. territories) are presently in effect with local unions, affiliated primarily with the International Brotherhood of Teamsters and other plans. Labor contracts covering approximately 20% of these employees will expire during 2025. We have had no material work stoppage as a result of labor problems during the last ten years, and we believe our labor relations to be good.

# **ITEM 1. BUSINESS (Continued)**

In addition to the employees referred to above, we engage outside services, as is customary in the industry, principally for the non-revenue movement of rental vehicles between rental locations.

#### Human Capital Management

Our people are our greatest asset. We believe that to continue to evolve as a business, and achieve our strategic goals, we must attract and retain the right talent. We therefore strive to have a constant focus on, and remain attentive to, matters concerning our employees.

Our human capital management strategy begins with our Board and senior leadership team. Our Board and Board committees periodically review our employee programs and initiatives, and oversee our approach to attracting, retaining and developing talent. Our Board reviews key senior management compensation and benefit programs. Our senior leadership team uses various tools to strive to ensure its human capital management strategies are delivering intended results. We conduct confidential surveys, seeking feedback from our employees on topics including, but not limited to, effectiveness of company communication, confidence in leadership, competitiveness of our compensation and benefits packages and career growth and development opportunities. Survey results are reviewed by our senior leadership team and shared with employees, along with action plans, for leveraging employee insights to drive meaningful improvements in our employees' experiences.

Our focus on talent retention requires that we invest in our employees' professional development, as well as their physical, emotional and financial well-being. We regularly assess our benefits and program offerings to provide a compelling and comprehensive portfolio, which currently includes the following in the U.S. (specific offerings vary for employees represented by labor unions):

- competitive salaries and wages;
- paid time off;
- retirement savings with a 401(k) Plan and an employer match, up to a certain percentage;
- comprehensive health insurance, including medical, dental and vision plans for employees and their dependents;
- employer provided life insurance;
- employer provided disability insurance;
- no-cost employee assistance program, providing confidential counseling to help employees and their families dealing with hardships;
- paid parental leave;
- adoption benefits;
- free health screenings and programs for tobacco cessation, weight management and wellness coaching;
- employee and family rental car and Hertz Car Sales discounts;
- employee training, professional development, education and tuition aid programs;
- employee relief fund that provides immediate, short-term financial assistance to employees through employee contributions and company match to assist employees dealing with natural disasters;
- · training and development opportunities; and
- employee resource groups.

Outside of the U.S., we are committed to offering similar comprehensive programs that leverage the best of global benefits tailored by country to reflect local practices and culture. We evaluate our total benefits and programs annually and use feedback from employees to make thoughtful changes to ensure our programs continue to meet the needs of employees.

We are also committed to an inclusive workplace around the globe that champions equality, values different backgrounds and celebrates individuality. We believe the varied perspectives, experiences, skills and talents of our employees represent a significant part of our culture, as well as our success and reputation as a company.

# **ITEM 1. BUSINESS (Continued)**

As a global business, we have a firm commitment to equal opportunity, non-discrimination and anti-harassment. In addition, we strive to adhere to all relevant laws and mandatory reporting requirements. We are proud to have a diverse workforce around the world, and we are committed to a journey that gives growth and opportunities throughout our organization. We embrace and encourage our employees' differences in age, race, religion, disability, ethnicity, gender, sexual orientation and other characteristics that make our employees unique.

At every level, we are committed to developing policies, practices and ways of working that support diversity and inclusion and aim to create a workplace where everyone feels respected and heard.

## CORPORATE RESPONSIBILITY

We recognize our influence and are committed to do the right thing, the right way, every time for our employees and customers, as well as our communities and our planet. Delivering on this responsibility is a never-ending journey and one that we are proud to be on. We are committed to managing our businesses ethically and responsibly as we believe doing so enables us to realize the continuous improvement, sustainable innovation and enhanced business performance that are critical to our success.

#### The Environment

We are committed to understanding and addressing the impact of our operations and broader value chain on the environment and our communities through sustainable business practices, strategic decision-making, community partnerships and smart investments in future technologies, and to be a leader in the modern mobility landscape.

#### Climate Performance

We recognize the importance of reducing our greenhouse gas emissions as both a climate and business imperative. We are committed to our goal of being at the center of the modern mobility ecosystem and believe our investments in a diversified vehicle fleet including both EVs and fuel-efficient gas-powered vehicles will contribute towards our goal of enhancing the sustainability of our operations.

## Fuel Efficient Fleet

As a critical connector between drivers, vehicles and technology, we have entered into relationships around lower emissions vehicles and technology. We offer a diverse fleet of EVs and fuel-efficient gas-powered vehicles through agreements with a variety of vehicle manufacturers. We also have partnerships with certain ride share companies to provide EVs to drivers using their networks.

#### Water

We work to integrate environmental sustainability across our operations, including in our car washes. Car washes are the primary source of our water use, and we are focused on minimizing our demand on municipal water systems. We are committed to reviewing our procedures to prioritize water conservation from system efficiency upgrades in water stressed regions where we operate.

## Waste Reduction and Recycling

Resource conservation and waste reduction is a component of our commitment to environmental sustainability across our global footprint. Recycling efforts include, but are not limited to, recycling used oils and solvents, tires, batteries, information technology equipment and general mixed materials.

# **ITEM 1. BUSINESS (Continued)**

#### Facilities and Construction

We seek to maximize energy and water efficiency at our facilities and rely on renewable energy at a number of locations. We incorporate sustainable design and construction practices based on the Leadership in Energy and Environmental Design ("LEED") standards. LEED is administered by the U.S. Green Building Council and is the most widely used and respected green building rating system. Our world headquarters in Estero, Florida is LEED Gold<sup>®</sup> certified, and we have locations in Charlotte, Denver, Dulles, Newark and St. Louis airports that are also LEED certified. In addition to LEED, ISO 14001 sets environmental management standards and certifies facilities to those standards, while ISO 45001 addresses employee safety and workplace risks. Our Hertz European Service Center in Dublin, Ireland has achieved and maintains ISO 14001 and ISO 45001 certifications. Both LEED and ISO standards enhance the health and comfort of building occupants, improve overall building performance and deliver cost savings.

In addition to incorporating leading standards into our buildings, we also strive to include on-site renewables consisting of solar photovoltaic systems at certain locations, which decreases our carbon footprint while lowering utility costs.

#### **Our People and Communities**

Our employees help drive our progress, innovation and success. We strive to empower our employees so they can build trust with our customers and the communities we serve around the world. As discussed above, attracting and retaining top talent is more than a measure of our business success; it is a measure of who we are and what we value. We also are committed to making a positive difference in the communities where we work, live and serve through our charitable giving and volunteer programs.

## Our Business

#### Governance

We are committed to ensuring appropriate oversight and accountability of our corporate responsibility initiatives and our Board and senior management are directly engaged in this effort. Our Board's Governance Committee oversees this work and receives regular reports from management on our corporate responsibility efforts. We maintain a sustainability disclosure committee, comprised of senior leaders from a cross-functional spectrum, which is responsible for overseeing our sustainability-focused disclosure processes, resources and results.

#### Ethics

We seek to operate in compliance with all applicable laws and maintaining the highest standards of ethical conduct. Integrity is essential to every aspect of our business, both in policy and practice. Our Code of Conduct outlines specific practices to identify acceptable and unacceptable behavior for employees, officers and directors and helps promote our culture of acting ethically and doing the right thing in our operations around the world. Our Code of Conduct also outline our policies and guidelines to help our employees navigate a variety of situations in relationships with each other and our stakeholders.

## Supplier Diversity

We recognize that supporting diversity goes beyond our internal policies and practices, and we seek to build sustainable relationships with suppliers who integrate diversity into their own hiring processes and supply chain. Through our supplier diversity program, we are committed to the equal and fair treatment of all suppliers. We aim to provide minority-owned, woman-owned and other socially or economically disadvantaged small businesses who perform at high levels the opportunity to compete to deliver products and services that support our brands.

# **ITEM 1. BUSINESS (Continued)**

As a long-standing member of the National Minority Supplier Development Council and the Women's Business Enterprise National Council, we actively seek to do business with suppliers who are certified by such councils that recognize women and minorities.

Through these efforts, we seek to emphasize a supplier representation that reflects the customers and communities we serve. We believe that leveraging the global diversity of our workforce and supplier relations will enable us to address the local needs of the communities in which we live and work around the world.

#### INSURANCE AND RISK MANAGEMENT

In addition to managing risk associated with our business, rental car operations introduce several industry-specific generally insurable risks:

- · legal liability arising from the operation of our vehicles (i.e., vehicle liability);
- legal liability to members of the public and employees from other causes (i.e., general liability/workers' compensation); and
- risk of property damage and/or business interruption and/or increased cost of operating as a consequence of property damage.

In many cases, we self-insure for these risks or insure risks through wholly owned insurance subsidiaries. We mitigate our exposure to large liability losses by maintaining excess insurance coverage, subject to deductibles and caps, through unaffiliated carriers. For certain of our international operations, we maintain some liability insurance coverage with unaffiliated carriers.

In addition, we offer customers optional liability insurance and other products providing insurance coverage, which create additional risk exposures for us. Our risk of property damage is also increased when we waive the provisions in our rental contracts that hold a renter responsible for damage or loss under an optional loss or damage waiver that we offer. We bear these and other risks, except to the extent the risks are transferred through insurance or contractual arrangements.

#### **Third-Party Liability**

In our U.S. operations, we are required by applicable financial responsibility laws to maintain insurance against legal liability for bodily injury, death or property damage to third parties arising from the operation of our vehicles, sometimes called "vehicle liability," in stipulated amounts. In most jurisdictions, we satisfy those requirements by qualifying as a self-insurer, a process that typically involves governmental filings and demonstration of financial responsibility, which sometimes requires the posting of a bond or other security. In the remaining jurisdictions, we obtain an insurance policy from an unaffiliated insurance carrier and indemnify the carrier for any amounts paid under the policy. The regulatory method for protecting against such vehicle liability should be considered in the context of the Graves Amendment, as we generally bear limited economic responsibility for U.S. vehicle liability attributable to the negligence of our drivers, except to the extent that we successfully transfer such liability to others through insurance or contractual arrangements.

For our vehicle rental operations in Europe, we have established a wholly owned insurance subsidiary, Probus Insurance Company Europe DAC ("Probus"), a direct writer of insurance domiciled in Ireland. In certain European countries with company-operated locations, we have purchased from Probus the vehicle liability insurance required by law. In other European countries, this coverage is purchased from unaffiliated carriers. Accordingly, as with our U.S. operations, we bear economic responsibility for vehicle liability in our European vehicle rental operations, except to the extent that we transfer such liability to others through insurance or contractual arrangements. For our international operations outside of Europe, we maintain some form of vehicle liability insurance coverage with unaffiliated carriers. The nature of such coverage and our economic responsibility for covered losses varies considerably. Nonetheless, we believe the amounts and nature of the coverage we obtain is adequate in light of the respective potential hazards.

# **ITEM 1. BUSINESS (Continued)**

In our U.S. and international operations, periodically in the course of our business, we become legally responsible to members of the public for bodily injury, death or property damage arising from causes other than the operation of our vehicles, sometimes known as "general liability." As with vehicle liability, we bear economic responsibility for general liability losses, except to the extent we transfer such losses to others through insurance or contractual arrangements. In addition, to mitigate these exposures, we maintain excess liability insurance coverage with unaffiliated insurance carriers.

In our U.S. vehicle rental operations, we offer an optional liability insurance product, Liability Insurance Supplement ("LIS"), that provides vehicle liability insurance coverage substantially higher than state minimum levels to the renter and other authorized operators of a rented vehicle. LIS coverage is primarily provided under excess liability insurance policies issued by an unaffiliated insurance carrier, the risks under which are reinsured with a wholly owned subsidiary, HIRE Bermuda Limited. Our offering of LIS coverage in our U.S. vehicle rental operations is conducted pursuant to limited licenses or exemptions under state laws governing the licensing of insurance producers.

Provisions on our books for self-insured public liability and property damage vehicle liability losses are made by charges to expense based upon evaluations of estimated ultimate liabilities on reported and unreported claims.

#### Damage to Our Property

We bear the risk of damage to our property, unless such risk is transferred through insurance or contractual arrangements.

To mitigate our risk of large, single-site property damage losses globally, we maintain property insurance with unaffiliated insurance carriers in such amounts as we deem adequate in light of the respective hazards, where such insurance is available on commercially reasonable terms.

Our rental contracts typically provide that the renter is responsible for damage to or loss (including loss through theft) of rented vehicles. We generally offer an optional rental product, known in various countries as "loss damage waiver," "collision damage waiver" or "theft protection," under which we waive or limit our right to make a claim for such damage or loss.

Collision damage costs and the costs of stolen or unaccounted-for vehicles, along with other damage to our property, are charged to expense as incurred.

#### Other Risks

To manage other risks associated with our businesses, or to comply with applicable law, we purchase other types of insurance carried by business organizations, such as workers' compensation and employer's liability, commercial crime and fidelity, performance bonds, directors' and officers' liability insurance, terrorism insurance and cybersecurity insurance, all from unaffiliated insurance companies in amounts we deem to be adequate in light of the respective hazards, where such coverage is obtainable on commercially reasonable terms.

#### **GOVERNMENT REGULATION AND ENVIRONMENTAL MATTERS**

We are subject to numerous types of governmental controls, including those relating to prices and advertising, privacy and data protection, currency controls, labor matters, credit and charge card operations, insurance, environmental protection, used vehicle sales and licensing.

#### **Dealings with Customers**

In the U.S., vehicle rental transactions are generally subject to Article 2A of the Uniform Commercial Code, which governs leases of tangible personal property. Vehicle rental is also specifically regulated in more than half of the states of the U.S. and many other international jurisdictions. The subjects of these regulations include the methods

# **ITEM 1. BUSINESS (Continued)**

by which we advertise, the methods used to quote and charge prices, the consequences of failing to honor reservations, the terms on which we deal with vehicle loss or damage (including the protections we provide to renters purchasing loss or damage waivers) and the terms and method of sale of the optional insurance coverage that we offer. Some states (including California, Nevada and New York) regulate the price at which we may sell loss or damage waivers, and many state insurance regulators have authority over the prices and terms of the optional insurance coverage we offer. See "Insurance and Risk Management—Damage to Our Property" above for further discussion regarding the loss or damage waivers and optional insurance coverages that we offer renters. In addition, various consumer protection laws and regulations may generally apply to our business operations. Internationally, regulatory regimes vary greatly by jurisdiction and include increasing scrutiny from consumer law regulators in Europe and a stronger focus on corporate compliance, but the regimes do not generally prevent us from dealing with customers in a manner similar to that employed in the U.S.

Both in the U.S. and internationally, we are subject to increasing regulation relating to customer privacy and data protection. In general, we are required to disclose our data collection and processing practices, as well as our use and sharing of data that we collect from or about renters. In doing so, we are obligated to take reasonable steps to protect customer data while it is in our possession and comply with individual privacy right requests. Our failure to do so could subject us to substantial legal liability, require us to bear significant remediation costs or seriously damage our reputation.

#### Changes in Government Regulations

Changes in government regulation of our businesses have the potential to materially alter our business practices or our profitability. Depending on the jurisdiction, those changes may come about through new legislation, the passage of new laws and regulations or changes in the interpretation of existing laws, regulations and treaties by a court, regulatory body or governmental official. Those changes may have prospective and/or retroactive effect, particularly when a change is made through reinterpretation of laws or regulations that have been in effect for some time. Moreover, changes in regulation that may seem neutral on their face could have a more significant effect on us than on our competitors, depending on the circumstances. Several U.S. states historically required "bundled pricing" by rental vehicle companies but those same states subsequently enacted statutory exceptions to allow for the separate pass-through of certain fees (e.g., airport concession fees, customer facility charges and vehicle licensing fees) with proper disclosure. In addition, the Canadian Competition Bureau has interpreted Canadian consumer law to prohibit "drip pricing" such that base rate advertising is not allowed and the first price that consumers view on the websites of rental vehicle companies must reflect the bundled price for the proposed rental. Recent or potential changes in laws or regulations that may affect us relate to insurance intermediaries, customer privacy, like-kind exchange programs, data security and rate regulation and our retail vehicle sales operations.

In addition, our operations, as well as those of our competitors, could also be affected by any limitation in the fuel or energy supply or by any imposition of mandatory allocation or rationing regulations. We are not aware of any current proposal to impose such a regime in the U.S. or internationally. Such a regime could, however, be quickly imposed if there was a serious disruption in supply for any reason, including an act of war, terrorist incident or other problem affecting petroleum or energy supply, petroleum refining or energy distribution or pricing.

## **Environmental**

We are subject to extensive federal, state, local and foreign environmental and safety laws, regulations, directives, rules and ordinances concerning, among other things, the operation and maintenance of vehicles; the ownership and operation of tanks for the storage of petroleum products, including gasoline, diesel fuel and oil; and the generation, storage, transportation and disposal of waste materials, including oil, vehicle wash sludge and waste water.

When applicable, we estimate and accrue for certain environmental costs, such as to study potential environmental conditions at sites deemed to require investigation or clean-up activities and for costs to implement remediation actions, including ongoing maintenance, as required. Based on information currently available, we believe that the ultimate resolution of existing environmental remediation actions and our compliance in general with environmental

# **ITEM 1. BUSINESS (Continued)**

laws and regulations will not have a material effect on our operating results or financial condition. However, it is difficult to predict with certainty the potential impact of future compliance efforts and environmental remedial actions, and thus future costs associated with such matters may exceed the amount of the estimated accrued amount.

# AVAILABLE INFORMATION

You may access, free of charge, Hertz Global and Hertz's reports filed with or furnished to the SEC (including the Annual Report on Form 10-K, Quarterly Reports on Form 10-Q and Current Reports on Form 8-K and any amendments to those reports) directly through the SEC's website (www.sec.gov) or indirectly through our website (www.hertz.com). Reports filed with or furnished to the SEC will be available as soon as reasonably practicable after they are filed with or furnished to the SEC. The information found on our website is not part of this 2024 Annual Report or any other report filed with or furnished to the SEC.

#### **ITEM 1A. RISK FACTORS**

Our business is subject to significant risks and uncertainties, and they should be carefully considered along with all of the information in this 2024 Annual Report. We believe that the information in this Item 1A., "Risk Factors" identifies the material risks and uncertainties most likely to affect Hertz Global and Hertz; however, these are not the only risks and uncertainties that we encounter in our operations. Additional risks and uncertainties that are not currently known to us or that we currently deem to be immaterial may also materially and adversely affect our business, results of operations, financial condition, liquidity and cash flows in future periods. In such a case, you may lose all or part of your investment in Hertz Global's common stock or The Hertz Corporation's debt securities. You should carefully consider each of the following risks and uncertainties. Any of the following risks and uncertainties could materially and adversely affect our business, results of operations, liquidity and cash flows in future periods.

#### **RISKS RELATED TO OUR FLEET**

# The mix of program and non-program vehicles in our fleet, as well as declining values of our non-program vehicles, can subject us to an increased residual value risk.

We use program and non-program vehicles in our fleet. With program vehicles, vehicle manufacturers agree to repurchase the vehicles at a specified price or guarantee the depreciation rate on the vehicles during a specified time period. Using program vehicles in our fleet can often alleviate our residual value risk because of the terms of our agreements with the vehicle manufacturer for repurchases and guaranteed depreciation on those vehicles. Additionally, program vehicles provide flexibility because we may be able to sell certain program vehicles shortly after having acquired them at a higher value than what we could for a similar non-program vehicle at that time, which is useful in managing demand for vehicles. These benefits diminish when there are fewer program vehicles in our fleet, which has generally been the case in recent years.

The significant majority of vehicles in our fleet are non-program vehicles. Overall, the percentage of our non-program fleet that we hold exposes us to residual value risk. Decreases in residual values of our non-program vehicles, or the failure of residual values to follow historical patterns, could result in a substantial loss on the sale of such vehicles, or accelerated depreciation while we own the vehicles. Each of these outcomes can materially adversely affect our results of operations, financial condition, liquidity and cash flows.

# Vehicle residual values are variable and subject to market conditions, as well as seasonal fluctuations. If vehicle residual values decline, we may experience a greater risk of loss on vehicle sales, an increase in depreciation expense, a negative impact on our results of operations, and we may also experience challenges in meeting collateral requirements in our fleet financing facilities.

Used vehicle prices are subject to overall market conditions and seasonal fluctuations. If there is a decline in residual values for non-program vehicles in our fleet and those residual values fail to improve, it may cause us to hold vehicles longer, sustain a substantial loss on the sale for such vehicles or require us to depreciate those vehicles at a more accelerated rate than currently anticipated while we own them.

If the market value of the vehicles in our fleet is reduced or our ability to sell vehicles in the used vehicle marketplace were to become severely limited, we may have difficulty meeting collateral requirements under our asset-backed and asset-based financing arrangements, requiring us to either reduce the outstanding principal amount of debt or provide more collateral (in the form of cash, vehicles and/or certain other contractual rights) to the creditors under any such affected arrangement.

If we sustain substantial losses on sale of vehicles, depreciation is accelerated or our access to, or the terms of, our asset-backed and assetbased debt financing are adversely affected, it could have a material adverse effect on our results of operations, financial condition, liquidity and cash flows.

## ITEM 1A. RISK FACTORS (Continued)

# We may be unable to purchase adequate supplies of competitively priced vehicles or the cost of the vehicles we purchase may increase significantly without a compensating increase in vehicle rental rates or residual values.

Our vehicle purchase strategies have historically been and may in the future be affected by commercial, economic, market and other conditions, including a reduction of supply from auto manufacturers and any rebates or other incentives offered by them for our purchases. Purchases of vehicles from manufacturers are generally made pursuant to a master agreement or framework agreements and are generally subject to potential delay or cancellation by manufacturers. Although we work with manufacturers on a continuous basis to gain a mutual understanding of their supply of, and our demand for, vehicles, the process by which we normally purchase vehicles does not always guarantee the availability of the desired vehicles on a timely basis, or provide us with remedies for any unavailability. Used vehicle supply and pricing can be impacted by the same factors relevant to the available supply and pricing of new vehicles, or the new vehicle market itself. Consequently, there is no guarantee that we can purchase a sufficient number of vehicles, whether new or used, at competitive prices and on competitive terms and conditions, or that we would be able to compensate for increased acquisition costs through vehicle rental rates or residual values. In addition, if we are unable to purchase new vehicles at competitive prices to refresh our fleet, increased maintenance costs in relation to our existing fleet may adversely affect our results of operations, financial condition, liquidity and cash flows.

#### We may not be able to effectively dispose of non-program vehicles, at the times or through the channels, that we desire.

The significant majority of vehicles in our fleet are non-program vehicles. We sell our non-program vehicles through a variety of channels, including auction, dealer direct wholesale, direct sales to third parties and retail in an effort to maximize sale prices and have access to an array of sales channels to dispose of vehicles in a timely manner. However, there are many factors that can affect the market for used vehicles. Vehicle purchases are typically discretionary for consumers and the market for used vehicles is subject to many economic factors, such as demand, consumer interests, inventory levels, pricing of new car models, interest rates, inflation, fuel costs, tariffs and other general economic conditions. Any combination of these factors can make it more difficult for us to successfully dispose of vehicles and optimize our fleet mix. Similarly, combinations of these factors may make our retail sales channels less capable of providing stable or desirable vehicle prices compared to the wholesale disposition channels. If we are unable to sell vehicles at our preferred times and through our preferred channels, it may adversely affect our results of operations, financial condition, liquidity and cash flows.

# Our vehicle carrying costs, customer service scores and ability to dispose of vehicles at acceptable prices and times may be negatively impacted if we lengthen the age of our fleet.

In recent years, the average age of our fleet has become older and the percentage of pre-owned vehicles in our fleet has grown, both as a result of a variety of factors, including greater customer acceptance of higher mileage vehicles, our strategic revenue initiatives (such as ride share and reinvigoration of our value brands) and choices that we make in light of residual value dynamics at any given time. However, aged vehicles present additional risks to our operations, including the risk of higher maintenance costs while in the fleet and lower customer satisfaction scores. In addition, it may be more difficult for us to sell highly aged vehicles at reasonable prices, or through our preferred retail channels, or at the time that we prefer. Our inability to rotate aged vehicles for newer vehicles may have an adverse effect on our results of operations, financial condition, liquidity and cash flows.

# Our business, results of operations and financial condition are dependent on the efficient operation of a complex global supply chain. Disruption in that supply chain may adversely affect our ability to service demand, or to do so efficiently.

Our supply chain, particularly with respect to access to new vehicles, is complex and reliant on raw goods and finished materials that are obtained from or manufactured by many different market participants, both within and outside the U.S. The global automotive supply chain has been negatively impacted by the military conflicts between

# ITEM 1A. RISK FACTORS (Continued)

Russia and Ukraine, and in the Middle East. Governments in the U.S., United Kingdom and European Union have each imposed export controls on certain products and financial and economic sanctions on certain industry sectors and parties in Russia. Shortages in materials and increased costs for transportation, energy and raw materials, particularly with respect to raw materials extracted from, or components produced in, Russia and/or Ukraine, which are important to the vehicle manufacturing industry, including the production of EV batteries, can impact vehicle production volumes, delivery schedules and costs. The price of new cars and their components may be impacted by tariffs. We cannot predict what further action may be taken with respect to tariffs or trade relations between the U.S. and other governments. The new U.S. presidential administration has proposed to increase significantly tariffs on foreign imports into the U.S., particularly from Canada, China and Mexico, and these tariff increases can adversely impact the global automotive supply chain. In addition, the global supply chain can be impacted by logistics provider capacity issues, inflationary pressures, increased freight costs, depleted inventory levels, labor shortages and demand peaks. As a result of the foregoing and other factors, various automotive manufacturers have been forced to delay or stall new vehicle production in recent years, which caused limitations in supply and delays in our receiving new vehicles. These conditions may continue, or other global and regional supply chain disruptions may in the future cause similar issues. Consequently, there is no guarantee that we will be able to purchase a sufficient number of new vehicles at competitive prices and on competitive terms and conditions to fulfill demand, or to do so efficiently.

# The failure of a manufacturer of our program vehicles to fulfill its obligations under a repurchase or guaranteed depreciation program could expose us to losses on those program vehicles.

If any manufacturer of our program vehicles does not fulfill its obligations under its repurchase or guaranteed depreciation agreement with us, whether due to default, reorganization, bankruptcy or otherwise, then we would have to dispose of those program vehicles without receiving the benefits of the associated repurchase programs. In addition, we could be left with a substantial unpaid claim against the manufacturer with respect to program vehicles that were sold back to the manufacturer but not paid for, or that were sold for less than their agreed repurchase price or guaranteed value.

The failure by a manufacturer to pay such amounts could cause a credit enhancement deficiency under our asset-backed and asset-based financing arrangements, requiring us to either reduce the outstanding principal amount of debt or provide more collateral (in the form of cash, vehicles and/or certain other contractual rights) to the creditors under any such affected arrangement.

If one or more manufacturers were to adversely modify or eliminate repurchase or guaranteed depreciation programs in the future, our access to and the terms of our asset-backed and asset-based debt financing could be adversely affected, which could in turn have a material adverse effect on our results of operations, financial condition, liquidity and cash flows.

## Manufacturer safety recalls could require costly and time-consuming repairs to our fleet.

The Raechel and Jacqueline Houck Safe Rental Car Act of 2015 prohibits us from renting or selling vehicles with open federal safety recalls and requires us to repair or address these recalls. If a large number of vehicles are the subject of a recall at one time, or if needed replacement parts or skilled labor are not in adequate supply, we may not be able to service all of our available demand for a significant period of time. The potential impact of a recall may be particularly severe if it impacts a model that comprises a significant proportion of our fleet, or parts that are common across numerous model types. These types of disruptions could jeopardize our ability to fulfill existing contractual commitments or satisfy demand for our vehicles and could also result in the loss of business to competitors whose fleets are not similarly impacted. Depending on the severity of any recall, it could materially adversely affect, among other things, our revenues, create customer service problems, present liability claims, reduce the residual value of the recalled vehicles and harm our general reputation.

# ITEM 1A. RISK FACTORS (Continued)

#### **RISKS RELATED TO OUR BUSINESS**

#### Our vehicle rental business is particularly sensitive to reductions in the levels of business and leisure travel.

The vehicle rental industry is particularly affected by changes in the demand for business and leisure travel, especially with respect to levels of airline passenger traffic. Reductions in levels of air travel, whether caused by general economic conditions, such as inflation, higher airfare costs or other events such as work stoppages, military conflicts, terrorist incidents, civil unrest, cybersecurity incidents, natural disasters, epidemic or pandemic diseases, government shutdowns, recessions or other economic or labor market downturns, or the response of governments to any of these events, could have a material adverse effect on the demand for vehicle rentals overall and for our rental vehicles in particular.

For example, business and leisure travel were significantly adversely affected in all global markets by the COVID-19 pandemic and the unprecedented measures taken by governments and businesses in response resulted in a material adverse effect on our results of operations, financial condition, liquidity and cash flows. Resurgence of the COVID-19 virus or variants thereof, or other global or regional health crises, could have similar impacts.

In addition to the impact of broad-based travel trends, our results of operations and financial condition are also impacted by regional and local trends. We derive significant revenues from key leisure destinations, including California, Florida, Hawaii, New York and Texas in the U.S. and major cities in Europe. Travel to leisure destinations is dependent upon the ability and willingness of consumers to travel on vacation, which in turn is impacted by a variety of factors, including weather and climate-related events, geopolitical dynamics in a location and the effect of economic cycles on consumers' discretionary travel. Uncertainty in overall consumer sentiment in the current economic environment, coupled with military conflicts, such as between Russia and Ukraine, and in the Middle East, may adversely affect leisure travel to certain key markets, and thus have a negative impact on our business.

# Our business is highly seasonal, and any occurrence that disrupts rental activity during our peak periods could materially adversely affect our results of operations, financial condition, liquidity and cash flows.

The second and third quarters of the year have historically been the strongest quarters for our vehicle rental business due to increased levels of leisure travel during the summer months in the geographies where we generate most of our revenue. We seek to manage seasonal increases in demand by increasing our available fleet and staff during peak periods, but we may not always be successful in doing so. Any circumstance, occurrence or situation that disrupts rental activity during our peak periods, or our inability to effectively meet heightened demand in those periods, could have a materially adverse effect on our results of operations, financial condition, liquidity and cash flows.

# We may be unable to accurately estimate future levels of rental activity and adjust the number, location and mix of vehicles used in our rental operations accordingly.

Vehicle costs typically represent our largest expense and vehicle purchases are often made weeks or months in advance of the expected use of the vehicle. Accordingly, our business is dependent upon the ability of our management to accurately estimate future levels of rental activity and consumer preferences with respect to the mix of vehicles used in our rental operations and the location of those vehicles. If we are unable to purchase a sufficient number of vehicles, or the right types of vehicles, to meet consumer demand, we may lose revenue or market share to our competitors. If we purchase too many vehicles, our Vehicle Utilization could be adversely affected and we may not be able to dispose of excess vehicles in a timely and cost-effective manner. If our fleet management systems are unable to accurately estimate future levels of rental activity and determine the appropriate mix of vehicles to purchase and maintain in our rental operations, the results may be obsolescence and excessive aging of fleet, the inability to sell fleet at adequate prices, sub-optimal fleet size and utilization, increased fleet costs, lower customer satisfaction, lost or missing fleet assets, reduced margins and cash flows and other unfavorable consequences, which may materially adversely affect our results of operations, financial condition, liquidity and cash flows.



# ITEM 1A. RISK FACTORS (Continued)

#### Our EV fleet exposes us to a number of risks.

We had previously emphasized an EV strategy that was focused on electrification and advancing mobility. While we have de-emphasized the use of EVs, we continue to own a number of EVs and expect that we will continue to purchase EVs in the future. There are a number of risks associated with our EV fleet, including, but not limited to, the following:

- volatility in the pricing of new EVs by manufacturers, which can impact the residual values of EVs in our fleet;
- demand for EVs, which may be impacted by customer sentiment regarding EVs overall, including with respect to the reliability and safety of EVs and access to charging infrastructure;
- the frequency of damage and collision to EVs, which may be impacted by lack of familiarity with EVs by drivers;
- our ability to successfully deploy EVs to ride share drivers;
- costs associated with maintaining or repairing EVs and related infrastructure, which may remain elevated until the market for labor and parts for EV and EV infrastructure repair and maintenance matures;
- our ability to attract, retain and train talent that is capable of managing an EV fleet;
- risks related to the battery cells on which EVs depend, including the safety of such products and the associated need to maintain and significantly grow access to battery cells and raw materials;
- risks related to the data connectivity and the technology upon which the success of these initiatives will rely, such as risks of unauthorized access to modify or use such technology;
- uncertainty with respect to government regulations, as well as economic and tax incentives and conditions;
- volatility resulting from the removal of certain EV-related tax incentives, which could negatively impact our vehicle costs; and
- the possibility that our EVs are not as attractive to our customers, especially our ride share customers, as anticipated.

Although we source EVs from a growing number of manufacturers, in the near term, we remain exposed to a number of risks related to the potential concentration of EV makes and models in our fleet, including the risk that a malfunction, recall or lack of availability of replacement parts or skilled labor for a particular EV make and model could have an outsized impact on our ability to offer EVs, or that demand from our customers for the particular EVs we acquire may be lower than we anticipate.

We generally believe that demand for EVs by ride share drivers is a growth opportunity, and that, as a result, our ride share rentals are subject to the factors described above. Furthermore, the success of our ride share rentals are dependent on the continuation of our partnerships with key ride share companies, and any disruption or termination of those partnerships could materially adversely affect ride share rentals.

In addition, the results of our use of EVs generally depend on the economic factors ultimately associated with EVs, including depreciation rates and residual values of EVs, as well as the cost of financing EVs. These factors, which are evolving due to the development of the EV market, will impact the attractiveness of EVs to us and to our customers.

Government and economic incentives – including certain tax exemptions, tax credits and rebates – that support the development and adoption of EVs in the U.S. and abroad may be reduced, eliminated, amended or exhausted from time to time. For example, previously available incentives favoring EVs in certain areas have expired, were cancelled or have temporarily become unavailable; in some cases, these incentives have not been replaced or reinstituted.

# ITEM 1A. RISK FACTORS (Continued)

In December 2023, we made the decision to significantly reduce the size of our global EV fleet and initiated EV vehicle dispositions, which took place over the course of 2024. Our decision to reduce our EV fleet resulted in the recognition, during the year ended December 31, 2024, of \$223 million of incremental net depreciation expense related to the sale of EVs. While we expect that this action will better balance supply against expected demand of EVs, position us to eliminate a disproportionate number of lower margin rentals, and reduce collision and damage expense associated with EVs, as well as ultimately improve our financial results, we cannot guarantee that we will be able to execute EV dispositions so that the expected benefits of this action will materialize.

If we do not adequately address potential risks related to EVs, our results of operations, financial condition, liquidity and cash flows may be adversely impacted, and our ability to pursue our EV initiatives could be compromised.

#### We may fail to adequately respond to changes in technology that are impacting the mobility industry.

The mobility industry has recently been characterized by rapid changes in technology innovation and deployment to address evolving customer demands, improve operational efficiency and disrupt competitive dynamics. Examples include technology solutions designed to: address increasing customer expectations, improve vehicle maintenance and utilization and enable traditional and non-traditional competitors to introduce transportation offerings, consumption models and vehicle platforms, including EVs and autonomous vehicles and other potentially disruptive technologies. Our ability to continually improve our technology platforms, processes and products in this environment is essential to maintain a competitive position in customer satisfaction, market share and cost structure.

Due to natural complexity in technology innovation, potentially high costs of certain initiatives and the competition for talent in the technology space, we may experience technical or other difficulties that could delay or prevent the development, introduction or marketing of new products or enhanced product offerings. These challenges related to emerging technology may result in loss of competitive differentiation, margin erosion, decline in market share, inability to achieve our strategic initiatives, inefficient or outdated service delivery platforms, inability to attract or retain key talent and other unfavorable consequences that may materially adversely affect our results of operations, financial condition, liquidity and cash flows.

#### We face intense competition that may lead to downward pricing or an inability to increase prices.

We believe that price is one of the primary competitive factors in the vehicle rental market and various factors beyond our control may prevent us from pricing our offerings at a level that we believe is appropriate for the quality and service we offer, or that is necessary to fund reinvestments in innovative offerings for customers. Technology has enabled cost-conscious customers, including business travelers, to compare rates available from rental companies more easily and for competitors to monitor our pricing decisions in real time. Our competitors, some of whom may have greater resources and better access to capital than us, may seek to reduce prices in order to, among other things, attempt to gain a competitive advantage, capture share in a particular geography or class of rental or compensate for declines in rental activity.

Additionally, pricing in the vehicle rental industry is impacted by the supply of vehicles available for rent. Any significant fluctuations in the supply of rental vehicles available in the market due to unexpected changes in demand, supply chain disruptions, residual value declines or actions taken by our competitors could require us to make changes to our pricing. Our ability to compete effectively depends, in part, on our ability to maintain a competitive and agile cost structure. If we cannot maintain our costs at a competitive level and with the ability to adapt to changing circumstances, then our business could be materially adversely affected.

We also compete with non-traditional companies for vehicle rental market share, including auto manufacturers, ride-hailing and car sharing companies and other competitors in the mobility industry. To the extent we do not react appropriately to our competition or optimize our revenue and pricing strategies to react to the actions of these competitors, we may experience sub-optimal pricing, sub-optimal asset utilization, poor customer satisfaction, lost revenue and other unfavorable consequences which may materially adversely affect our revenues and results of operations, financial condition, liquidity and cash flows.



#### ITEM 1A. RISK FACTORS (Continued)

# We rely on third-party distribution channels for a significant amount of our revenues, and adverse changes in our access to, prominence within, cost to participate in, or volume delivered pursuant to these distribution channels could have a material adverse effect on our business, financial condition, results of operations, liquidity and cash flows.

Third-party distribution channels account for a significant amount of our vehicle rental reservations. These third-party distribution channels include traditional and online travel agencies, third-party internet sites, airlines and hotel companies, marketing partners, such as credit card companies and membership organizations, and global distribution systems that allow travel agents, travel service providers and customers to connect directly to our reservations systems. Loss of access to or prominence within any of these channels, changes in pricing or commission structures or other terms within these channels, or a reduction in transaction volume through these channels could have a material adverse effect on our business, financial condition, results of operations, liquidity and cash flows, particularly if our customers are unable to access our reservation systems through alternate channels.

# If our customers develop loyalty to internet travel intermediaries rather than our brands, our business and revenues could be adversely affected.

Certain internet travel intermediaries, such as online travel agencies and third-party internet sites, use generic indicators of the type of vehicle (such as "standard" or "compact") at the expense of brand identification. In addition, some intermediaries have launched their own loyalty programs to develop loyalties to their reservation system rather than to our brands. If the volume of sales made through internet travel intermediaries increases significantly and consumers develop stronger loyalties to these intermediaries than to our brands, or if our market share suffers due to lower levels of customer loyalty, our business and our results of operations, financial condition, liquidity and cash flows could be adversely affected.

# Our commercial off airport leases and airport concession agreements expose us to numerous risks that could cause our financial results to suffer.

We maintain a substantial network of vehicle rental locations at off airport and airport locations in the U.S. and internationally. If we are unable to continue operating these facilities at their current locations due to the termination of leases or the termination of vehicle rental concessions at airports, which comprise a majority of our revenues, our operating results could be adversely affected. These leases and concession agreements typically include minimum payment obligations that are required even if our volume significantly declines, which could increase our costs as a percentage of revenues. In addition, if the costs of these leases and/or concession agreements increase and we are unable to increase our pricing structure to offset the increased costs, our results of operations, financial condition, liquidity and cash flows could be adversely affected.

# Maintaining favorable brand recognition is essential to our success and failure to do so could materially adversely affect our business.

Our business is heavily dependent upon the favorable brand recognition that our "Hertz", "Dollar" and "Thrifty" brand names have in the markets in which they participate. Factors affecting brand recognition are often outside our control, and our efforts to maintain or enhance favorable brand recognition, such as marketing and advertising campaigns, may not have their desired effects. Negative claims or publicity regarding, among other things, our Company or our operations, offerings, practices or customer service may damage our brands or reputation, even if such claims are untrue. In addition, although our licensing partners are subject to contractual requirements to protect our brands, it may be difficult to monitor or enforce such requirements, particularly in foreign jurisdictions, and various laws may limit our ability to enforce the terms of these agreements or to terminate the agreements. Any decline in perceived favorable recognition of our brands or damage to our reputation could materially adversely affect our results of operations, financial condition, liquidity and cash flows.

#### ITEM 1A. RISK FACTORS (Continued)

#### RISK RELATED TO OUR EMPLOYEES

## The ability to attract and retain front-line employees, senior management and other key personnel is critical to the success of our business.

The success of our business depends on our ability to hire and retain front-line employees, senior management and other key personnel in sufficient numbers and with the necessary skills to meet demand. We develop and maintain a talent management strategy that defines current and future talent requirements (e.g., experience, skills, location requirements, timing, etc.) based on our strategic direction, actively conduct talent reviews and succession planning to be prepared if executives, managers or other key personnel resign, retire or their service is otherwise interrupted. We strive to maintain competitive compensation and benefits, employee development and retention programs and build an inclusive culture. Competition for qualified employees is intense, particularly with respect to technology roles that are critical to our strategic and information technology initiatives. Changing employee expectations about remote work and workplace flexibility complicate our employee recruiting, retention and talent management strategies. In addition, recent inflationary trends overall have driven market pressure for increased wages, and declines in our share price have impacted the retention value of existing equity awards. If we do not succeed in building and maintaining our talent pipeline through attracting and retaining qualified personnel, particularly at the management level, our ability to execute our business plan may be adversely affected, which could harm our operating results or financial condition. In addition, we may find it difficult to hard at certain a sufficient number of qualified front-line employees to meet demand at certain locations. Overall, the failure of our talent management strategies could result in inadequate staffing levels, declines in customer satisfaction, an inability to execute our business plan, eroding employee morale and productivity, an increase in operating expenses or an inability to achieve internal control, regulatory or other compliance-related requirements.

#### We may face issues with our union-represented employees.

Active labor contracts covering the terms of employment for the Company's union-represented employees in the U.S. are presently in effect, many of which cover employees at our larger airport locations, primarily with the International Brotherhood of Teamsters and the International Association of Machinists. These contracts are renegotiated periodically, and we anticipate renegotiating labor contracts with approximately 20% of these employees in 2025. Failure to negotiate a new labor agreement when required could result in a work stoppage. Although we believe that our labor relations have generally been good, it is possible that we could become subject to additional work rules imposed by agreements with labor unions, or that contract extensions, work stoppages or other labor disturbances could occur in the future. In addition, our non-union-represented workforce has been subject to unionization efforts in the past, and we could be subject to future unionization, which could lead to increases in our operating costs and/or constraints on our operating flexibility.

#### RISKS RELATED TO INFORMATION TECHNOLOGY, CYBERSECURITY AND PRIVACY

# Cybersecurity threats continue to increase in frequency and sophistication, and a successful cybersecurity incident could interrupt or disrupt our information technology systems, or those of our third-party business partners, which could, among other things, disrupt our business, force us to incur costs or cause us reputational harm.

We encounter continuous risk of exposure to cybersecurity attacks, cybersecurity incidents, and other cybersecurity threats to our information networks and systems, as well as those of our third-party service providers, and the information stored on those networks and systems. Cybersecurity attacks are increasing in their frequency, sophistication and intensity, have become increasingly difficult to detect and may be exacerbated by geopolitical tensions. Cybersecurity incidents vary in their form and can include the deployment of harmful malware or ransomware, denial-of-services attacks and other attacks, which may affect business continuity and threaten the availability, confidentiality and integrity of our systems and information. Cybersecurity incidents can also include fraud, phishing or other social engineering attempts or other methods to cause confidential information, payments, account access or access credentials, or other data to be transmitted to an unintended recipient. Cybersecurity threat actors also may attempt to exploit vulnerabilities in software including software commonly used by companies



#### ITEM 1A. RISK FACTORS (Continued)

in cloud-based services and bundled software. Like many other companies, we detect attempts by threat actors to gain access to our systems and networks on a frequent basis, and the frequency of such attempts could increase in the future. At this time, we do not have any indication that any risks from cybersecurity threats have had, or are reasonably likely to have, a material effect on our business strategy, results of operations or financial condition. We have invested in the protection of data and information technology, and actively work to enhance our business continuity and disaster recovery capabilities; however, there can be no assurance that our efforts will be successful.

We monitor our obligations under and compliance with global laws requiring information security safeguards and potential notification requirements in the event of a cybersecurity incident. We maintain procedures for detecting, communicating and addressing cybersecurity incidents. We have also taken steps to assess cybersecurity of third parties business partners, including service providers, licensees and franchisees, that handle, possess, process and store our material information. We require these third parties to maintain certain security controls. However, because of the rapidly changing nature and sophistication of cybersecurity threats, which can be difficult to detect, there can be no guarantee that our controls, policies and procedures have or will detect or prevent all of these cybersecurity threats, and we cannot predict the full impact of any past or future cybersecurity incident.

A cybersecurity incident relating to our information or systems or that of our third-party business partners, or any failure by us or our third-party business partners to effectively address, enforce and maintain our information technology infrastructure and cybersecurity requirements may result in substantial harm to our business strategy, results of operations and financial condition, including major disruptions to business operations, loss of intellectual property, release of confidential information, alteration or corruption of data or systems, costs related to remediation or the payment of ransom and litigation, including individual claims or consumer class actions, commercial litigation, administrative, and civil or criminal investigations or actions, regulatory intervention and sanctions or fines, investigation and remediation costs, and possible prolonged negative publicity.

Our customers' information, including their loyalty account login information, can be a target for cyber criminals. Given that customers may share common credentials across multiple sites, a compromise of one site can provide cyber criminals the means to compromise customer accounts of other merchants and any customer information contained therein.

Although we maintain a cyber insurance policy, there is no guarantee that such coverage will be sufficient to address costs, liabilities and damages we may incur in connection with a cybersecurity incident or that such coverage will continue to be available on commercially reasonable terms or at all.

# Our business is heavily reliant upon information technology systems, some of which are managed, hosted, provided or used by third parties, including cloud-based service providers, and any significant failures or disruptions to these systems could adversely impact our business.

Our ability to, among other things, accept reservations, process rental and sales transactions, manage our pricing, manage our revenue earning vehicles, manage our financing arrangements, account for our activities and otherwise conduct our business depends on the performance and availability of our networks and systems, as well as those of third-party cloud-based providers and other business partners. We have experienced, and from time to time in the future may experience, a failure or interruption that results in the unavailability of certain information systems. Additionally, our major information technology systems, reservations and accounting functions are centralized in a few locations worldwide. Any disruption, termination or substandard provision of services, including by third-party cloud providers or other business partners, whether as the result of localized conditions (e.g., fire or explosion), failure of our systems to function as designed, as the result of a cybersecurity incident, technology vulnerability or malfunction, or as the result of events or circumstances of broader geographic impact (e.g., earthquake, storm, flood, epidemic, strike, act of war, civil unrest or terrorist act), could materially adversely affect our business by disrupting normal reservations, customer service, accounting and technology functions; interfering with our ability to manage our vehicles; delaying or disrupting rental and sales processes; adversely affecting our ability to comply with our financing arrangements; and otherwise impacting our ability to manage our business. These events could, individually or in the aggregate, lead to lower revenues, increased costs or other adverse effects on our results of

### ITEM 1A. RISK FACTORS (Continued)

operations, financial condition, liquidity and cash flows, and could cause reputational harm, any of which may be material.

# If we fail to evaluate, maintain, upgrade and consolidate our information technology systems, our business could be adversely affected.

In the ordinary course of our business, we take steps to evaluate, maintain, upgrade and consolidate our information technology systems, including by making changes to legacy systems, replacing legacy systems with successor systems with new functionality, outsourcing certain systems and acquiring new systems with new functionality. We deploy significant capital expenditures in connection with these activities. If we fail to maintain effective technology enablement and processes, we may be unable to support business growth expectations, and such failure could result in excessive overhead costs, high rates of transaction failures and rework, detrimental impact to customers, cybersecurity threats or incidents, excessive write-offs, service quality issues, declining employee morale, loss of key talent and other unfavorable consequences. If we fail to effectively implement system upgrades, system changes or our outsourcing plans, we may experience negative impacts, including our ability to manage our business, disrupt our internal control structure, incur additional administration and operating expenses, place undue demands on management time and experience other negative impacts associated with delays or difficulties in transitioning to new systems. Although we have made progress to reduce the number of aged systems, such risks are elevated when legacy systems and infrastructure updates are delayed or otherwise not made on a timely basis, which can result in a heightened security risk. In addition, the implementation of our technology initiatives and systems, including updates to legacy systems, may cause disruptions in our business operations by severely degrading performance or a complete loss of service and have an adverse effect on our business and operations if not anticipated and appropriately mitigated.

# The misuse or theft of information we possess, including as a result of cybersecurity incidents, could harm our brand, reputation or competitive position and give rise to liabilities which may materially adversely affect our results of operations, financial condition, liquidity and cash flows.

In the normal course of business, we regularly collect, process and store information about millions of individuals and businesses, including payment card information and other sensitive and confidential personal information. In addition, our customers regularly transmit personal information and other sensitive and confidential information to us via the internet and through other electronic means. Despite the security measures and compliance programs we currently maintain and monitor, our facilities, vehicles and systems and those of our third-party business partners may contain defects in design or manufacture or other problems that could compromise information security. Unauthorized parties may also attempt to gain access to our facilities or systems, or those of third parties with whom we do business, through fraud, misrepresentation, or other forms of deception or attack. We and our third-party business partners may not anticipate or prevent all types of attempts to obtain unauthorized access, and techniques used to obtain unauthorized access to systems change frequently. For example, in recent years, many companies have been subject to high-profile cybersecurity incidents that involved attacks on the company's infrastructure and the compromise of non-public sensitive and confidential information. These attacks were often not recognized or detected until after the disclosure of sensitive information notwithstanding the security measures the companies had maintained. Although we evaluate our security throughout our business and make enhancements designed to safeguard our systems and data, our efforts may not be sufficient to maintain the confidentiality, security or availability of the data we collect, store and use to operate our business. Additionally, any failure to manage information privacy in compliance with applicable laws, whether as a result of our own error or the error or malfeasance of others, could result in significant regulatory fines and sanctions, litigation, prolonged negative publicity, data breaches, declining customer confidence, loss of key customers, employee liability and other unfavorable consequences.

# We may face particular data protection and privacy risks in connection with the European Union's Global Data Protection Regulation, the California Consumer Privacy Act and other privacy laws and regulations.

Our business requires the processing and storage of personal information relating to our customers, employees, business partners and others. Strict data privacy laws regulating the collection, transmission, storage and use of



### ITEM 1A. RISK FACTORS (Continued)

employee data and consumers' personal information are continuously evolving in the European Union, U.S. and other jurisdictions in which we operate. In particular, the European Union's General Data Protection Regulation (the "GDPR") imposes compliance obligations for the collection, use, retention, security, processing, transfer and deletion of personally identifiable information of individuals. In addition, countries, such as the United Kingdom, have implemented the GDPR through their own legislation, for example, the UK Data Protection Act of 2018. Privacy laws in the U.S. include the California Consumer Privacy Act, as amended, as well as other similar state privacy laws, which expand the definition of personal information and may grant, among other things, individual rights to access and delete personal information, and the right to opt out of the sale of personal information. These laws and regulations can also impose significant forfeitures and penalties for noncompliance and afford private rights of action to individuals under certain circumstances.

We actively monitor compliance with data protection and privacy-related laws and other regulations, including pending legislation, in the jurisdictions we operate; however, these laws are developing rapidly and may create inconsistent or conflicting requirements. Changes in the legal and regulatory environments in the areas of customer and employee privacy, data security and cross-border data flows, among other things, could have a material adverse effect on our business, primarily through the regulation of our marketing and transaction processing activities, the limitation on the types of information that we may collect, process and retain, the resulting costs of complying with such legal and regulatory requirements and potential monetary forfeitures and penalties for noncompliance, which could be significant. Such regulations also may increase our compliance and administrative burden significantly and require us to invest resources and management attention in order to update our information technology systems to meet new requirements. Any failure to manage data privacy in compliance with applicable laws and regulations could result in significant regulatory investigations, fines, sanctions, consumer and class action litigation, commercial litigation, prolonged negative publicity, data breaches, declining customer confidence, loss of key customers, employee liability and other unfavorable consequences.

#### RISKS RELATED TO LEGAL, REGULATORY AND TAX MATTERS

# Our U.S. and foreign operations expose us to risks that may materially adversely affect our results of operations, financial condition, liquidity and cash flows.

Operating in the U.S. and in many different countries exposes us to varying risks, which include: (i) multiple, and sometimes conflicting, U.S. and foreign regulatory requirements and laws that are subject to change, including but not limited to, laws relating to income and other direct or indirect taxes, including corporate alternative minimum taxes, automobile-related liability, insurance rates, insurance products, consumer privacy, data security, employment matters, cost and fee recovery, and the protection of our trademarks and other intellectual property; (ii) the effect of foreign currency translation risk, as well as limitations on our ability to repatriate income; (iii) varying tax regimes, including consequences from changes in applicable tax laws and our ability to repatriate cash from non-U.S. affiliates without adverse tax consequences; (iv) foreign country ownership or investment requirements, as well as difficulties in obtaining financing in foreign countries for local operations; (v) changes in the proportion of revenue between the U.S. and foreign countries with varying tax rates or imposition of global minimum tax rates; and (vi) political and economic instability, natural calamities, civil unrest, war, terrorism and other hostilities.

The effects of these risks may, individually or in the aggregate, materially adversely affect our results of operations, financial condition, liquidity and cash flows.

# The disposition of revenue earning vehicles may result in taxable income, which might not be fully offset by the taxable expense associated with newly purchased revenue earning vehicles.

We were permitted under the Tax Cuts and Jobs Act (the "TCJA") to expense, in the year of acquisition, 100% of the acquisition costs for vehicles purchased during the years 2017 through 2022. The TCJA reduces the expensing percentage ratably by 20% each year between 2023 and 2027. This reduction in expensing percentage could create situations whereby tax depreciation could be significantly less than the tax gain on the disposition of vehicles acquired in prior years. In addition, vehicles purchased using certain financing arrangements are not eligible for this accelerated depreciation election. If we choose to purchase vehicles using such financing arrangements, or if our

### ITEM 1A. RISK FACTORS (Continued)

existing financing arrangements are deemed not to qualify under the Code, our ability to claim accelerated expensing would be limited.

Further, a material and extended reduction in vehicle purchases by our U.S. vehicle rental business, for any reason, would similarly limit the amount of tax expense available to offset the tax cost associated with the disposition of vehicles.

Any of the foregoing developments could result in the requirement for us to make future material cash tax payments on the disposition of revenue earning vehicles, which could materially adversely affect our results of operations, financial condition, liquidity and cash flows.

# Our ability to utilize our net operating loss carryforwards ("NOLs") may be limited as a result of ownership change under Section 382 of the Code.

In general, Section 382 of the Code provides an annual limitation with respect to the ability of a corporation to utilize its NOLs and other tax attributes, as well as certain built-in-losses ("BILs"), against future taxable income in the event of a change in ownership. Limitations imposed on our ability to use NOLs, other tax attributes and BILs to offset future taxable income may cause U.S. federal income taxes to be paid earlier than otherwise would be paid if such limitations were not in effect and could cause such NOLs and other tax attributes to expire unused. Similar rules and limitations may apply for state and foreign income tax purposes. If we experience an ownership change, it is possible that a significant portion of our tax attributes could be limited for use to offset future taxable income.

#### We face risks related to liabilities and insurance.

Our businesses expose us to claims for personal injury, death and property damage resulting from the use of the vehicles rented or sold by us, and for employment-related injury claims by our employees. We are currently a defendant in numerous actions and have received numerous claims for which actions have not yet been commenced for public liability and property damage arising from the operation of motor vehicles rented from us. There can be no assurance that we will not be exposed to uninsured liability at levels in excess of our historical levels, that liabilities in respect of existing or future claims will not exceed the level of our insurance or reserves, that we will have sufficient capital available to pay any uninsured claims or that insurance with unaffiliated carriers will continue to be available to us on economically reasonable terms or at all. See Item 1, "Business - Insurance and Risk Management" and Note 15, "Contingencies and Off-Balance Sheet Commitments," in Part II, Item 8 of this 2024 Annual Report.

In addition to litigation associated with our ongoing operations, we are a defendant in certain litigation related to our emergence from bankruptcy in June 2021, including the case adversary proceeding captioned Wells Fargo Bank, National Association v. The Hertz Corporation, et. al. See Note 15, "Contingencies and Off-Balance Sheet Commitments," in Part II, Item 8 of this 2024 Annual Report. We cannot predict the ultimate outcome or timing of this litigation; however, in light of the amount potentially at issue in the case, the adverse ruling by the U.S. Court of Appeals for the Third Circuit, followed by entry of an order of judgment, could have a material adverse impact on the Company's financial condition, results of operations, liquidity or cash flows, particularly in the period in which an adverse judgment is entered.

# We are subject to evolving laws and regulations, and the compliance costs, or any imposed liabilities or obligations (including for failing to satisfy these laws and regulations) could materially adversely affect our results of operations, financial condition, liquidity and cash flows.

We are subject to an increasing number of federal, state, local and foreign laws and regulations relating to corporate and social responsibility matters, including environmental and climate change laws.

The rapidly evolving sustainability regulatory landscape is significant to us in relation to our operations, including with respect to the ownership and operation of tanks for the storage of petroleum products, such as gasoline, diesel fuel, and motor and used oils. We cannot guarantee that the tanks will remain free from leaks or that the use of



### ITEM 1A. RISK FACTORS (Continued)

these tanks will not result in significant spills or leakage. If a leak or a spill occurs, it is possible that the costs to investigate and remediate resulting impacts, as well as any associated fines, litigation or reputational harm could be significant. Historically, we have indemnified property owners for the costs associated with remediating certain hazardous substance storage, recycling or disposal sites and, in some instances, for natural resource damages. Compliance with existing or future environmental laws and regulations may require material expenditures by us or otherwise have a material adverse effect on our consolidated financial condition, results of operations, liquidity or cash flows. See Item 1, "Business—Government Regulation and Environmental Matters" in this 2024 Annual Report.

Legislative and regulatory authorities in the U.S. and abroad have considered, and will likely continue to consider (and some have passed) measures related to climate change, and other corporate and social responsibility topics, such as the EU's Corporate Sustainability Reporting Directive ("CSRD") and the EU's Corporate Sustainability Due Diligence Directive ("CSDDD"), as well as the California Climate Corporate Data and Accountability Act, and the California Climate-Related Financial Risk Act (collectively, the "California's Climate Laws"); Australia has also recently passed new legislation related to climate-related reporting. As these regulations become effective for establishing greater due diligence within the supply chain with respect to human rights and/or environmental risks, the mitigation efforts needed extend beyond our own operations. Additionally, the aforementioned regulatory requirements may place limitations on greenhouse gas emissions and imposing fees on entities deemed to be responsible for greenhouse gas emissions, demand for our services could be affected, our vehicle and compliance, and/or other costs could increase and our business could be adversely affected. Moreover, governments may continue to pursue measures, such as vehicle travel restrictions, related to climate change and greenhouse gas emissions. Should rules establishing bans on diesel or fuel vehicles from entering certain locations become effective in the countries in which we operate, demand for our services could be affected, our fleet and/or other costs could increase and our business could be adversely impacted. Furthermore, if our greenhouse gas emissions-related (or other relevant) data, processes or reporting are incomplete or inaccurate, or if we fail to comply with relevant reporting frameworks from newly emerging regulations, we may incur monetary penalties and reputational harm, investor demand for our securities may decrease, and we could become subject to litigation or government investigations, which may adverse

Moreover, we cannot predict the nature, scope or effect of the implementation of the above-mentioned, or the passing or amending of future, sustainability regulatory requirements, nor can we predict the manner in which existing or future laws, rules or regulations may be administered or interpreted. Any alleged or actual violations of any such law, rule or regulation, as well as changes in such laws, rules and regulations, and their interpretation, may require us to incur additional expenses, subject us to governmental or third-party scrutiny, investigation and civil and criminal penalties, limit our ability to provide services in any of the countries in which we operate, and could result in a material adverse impact on our reputation, business, financial position or results of operations.

# Changes in the legal and regulatory environment that affect our operations could disrupt our business, increase our expenses or otherwise have a material adverse effect on our results of operations, financial condition, liquidity and cash flows.

We are subject to a wide variety of U.S. and international laws and regulations and changes in the level of government regulation of our business that have the potential to materially alter our business practices and materially adversely affect our results of operations, financial condition, liquidity and cash flows. Those changes may occur through new laws and regulations or changes in the interpretation of existing laws and regulations.

For example, any new, or change in existing, U.S. law and regulation with respect to optional insurance products or policies could increase our costs of compliance or make it uneconomical to offer such products. For further discussion regarding how changes in the regulation of insurance intermediaries may affect us, see Item 1, "Business—Insurance and Risk Management" in this 2024 Annual Report. If customers decline to purchase supplemental liability insurance products from us as a result of any changes in these laws or otherwise, our results of operations, financial condition, liquidity and cash flows could be materially adversely affected.

### ITEM 1A. RISK FACTORS (Continued)

Also, we derive revenue through rental activities of our brands under franchise and license arrangements. These arrangements are subject to various international, federal and state laws and regulations that impose limitations on our interactions with our counterparties. In addition, the used-vehicle sale industry, including our network of company-operated retail vehicle sales locations, is subject to a wide range of federal, state and local laws and regulations, such as those relating to motor vehicle sales, retail installment sales and related finance and insurance matters, advertising, licensing, consumer protection and consumer privacy. Changes in the laws and regulations that impact our franchising and licensing agreements, or our used-vehicle sales operation could adversely affect our results.

In most jurisdictions where we operate, we pass-through various expenses, costs and fees to our rental customers as separate charges. We believe that our pass-throughs, where imposed, are properly disclosed and are lawful. However, in the event of incorrect calculations or disclosures with respect to pass-throughs, or a successful challenge to the methodology we have used for determining our pass-through treatment, we could be subject to fines or other liabilities. In addition, we may in the future be subject to potential legislative, regulatory or administrative changes or actions which could limit, restrict or prohibit our ability to separately state, charge and recover various expenses, costs and fees.

Certain proposed or enacted laws and regulations with respect to the banking and finance industries, including the Dodd-Frank Wall Street Reform and Consumer Protection Act (including risk retention requirements) and amendments to the SEC's rules relating to asset-backed securities, could restrict our access to certain financing arrangements and increase our financing costs, which could have a material adverse effect on our results of operations, financial condition, liquidity and cash flows.

# We are subject to many different forms of taxation in various jurisdictions throughout the world, which could lead to disagreements with tax authorities regarding the application of tax laws.

We are subject to many forms of taxation in the jurisdictions throughout the world in which we operate, including, but not limited to, income tax, withholding tax, indirect tax, value-added tax, premium tax and payroll-related taxes. Tax law and administration are extremely complex and often require us to make subjective determinations. For example, in accordance with Section 482 of the Code and the OECD guidelines, we have established transfer pricing policies to govern our intercompany operations. Implementing transfer pricing policies can be extremely complex. Tax authorities could disagree with our policies, which disagreements could result in lengthy legal disputes and, ultimately, the payment of substantial funds to government authorities, which could have a material adverse effect on our results of operations, financial condition, liquidity and cash flows.

#### An impairment of our long-lived assets could have a material impact on our results of operations.

Our long-lived assets consist primarily of revenue earning vehicles, right of use ("ROU") assets and property and equipment. We make estimates about the expected economic lives, projected residual values and the potential for impairment. We amortize long-lived assets using the straight-line method over the estimated economic lives. Long-lived assets are reviewed for impairment whenever events or changes in circumstances indicate that the carrying value of such assets may not be recoverable. Factors which could be indicators of impairment include, but are not limited to, (i) significant decrease in market prices of the assets, (ii) current period operating or cash flow losses or a projection or forecast that demonstrates continuing losses and (iii) significant changes in the estimated useful lives. Determination of recoverability is based on an estimate of undiscounted future cash flows resulting from the use of the asset and its eventual disposition. Measurement of an impairment loss for long-lived assets that management expects to hold and use is based on the estimated fair value of the asset. Long-lived assets to be disposed of are reported at the lower of carrying value or estimated fair value less costs to sell.

For example, during the third quarter of 2024, at the conclusion of our historical peak rental season, there was a reduction in the cash flow projections in our Americas RAC and International RAC segments, indicating that the carrying values of our long-lived assets may not be recoverable. The reduction was largely attributed to the acceleration of the rental fleet rotation in our segments, where shortening the useful life reduced the potential future cash flows expected to be earned from the fleet. Operating cash flow projections also deteriorated from delayed



### ITEM 1A. RISK FACTORS (Continued)

timing of operating cost improvements and longer timeframes associated with revenue maximization initiatives. As a result, we tested the recoverability of our long-lived assets in our Americas RAC and International RAC segments by comparing the carrying values against undiscounted future cash flow projections, and we determined that an impairment existed. This determination resulted in the recognition of a total impairment charge of \$1.0 billion.

To the extent that there are further changes in market conditions or in the performance of our long-lived assets, there is a possibility that we could incur additional impairments in the future, which could have a material impact on our results of operations.

#### An impairment of our goodwill and other indefinite-lived intangible assets could have a material impact to our results of operations.

On an annual basis as of October 1, and at interim periods when circumstances require as a result of a triggering event, we test the recoverability of our goodwill and indefinite-lived intangible assets by performing an impairment analysis. The reviews of fair value involve judgment and estimates, including projected revenues, projected cash flows, long-term growth rates, royalty rates and discount rates. A significant decline in any of the items used to determine fair value, as well as other triggering events, could result in a material impairment charge. For details of our annual impairment testing, see Note 6, "Goodwill and Intangible Assets, Net," in Part II, Item 8 of this 2024 Annual Report.

# Changes in management's estimates and assumptions could have a material impact to our results of operations, financial condition, liquidity and cash flows.

In preparing our periodic reports under the Exchange Act, including our consolidated financial statements, our management is required under applicable rules and regulations to make estimates and assumptions as of a specified date. These estimates and assumptions are based on management's best estimates and experience as of that date and are subject to substantial risk and uncertainty. Materially different results may occur as circumstances change and additional information becomes known. Areas requiring significant estimates and assumptions by management include depreciation for revenue earning vehicles; accruals for estimated liabilities, including public liability, property damage and litigation reserves; the recoverability of our goodwill and indefinite-lived intangible assets; and income taxes. Changes in estimates or assumptions or the information underlying the assumptions, such as changes in our business or fleet plans or the market for used vehicles, or general market conditions, could affect reported amounts of assets, liabilities or expenses.

# Our global business requires a compliance program to promote organizational adherence to applicable laws and regulations, and it the compliance program does not operate as designed, it can increase numerous risks to the Company.

We have a compliance program that promotes a culture of ethical behavior and adherence to applicable laws and regulations. In addition to other key compliance topics, the program is designed to: (i) identify applicable anti-bribery requirements (e.g., laws limiting commercial bribery and corruption); (ii) identify applicable antitrust requirements (e.g., laws to prevent price fixing, contract rigging, market or customer allocations, etc.); (iii) interpret the application of such requirements; (iv) educate target audiences; (v) enable whistleblower and investigations process; and (vi) provide independent, ongoing compliance monitoring.

Operating in many different countries increases the risk of a violation, or alleged violation, of the U.S. Foreign Corrupt Practices Act, the United Kingdom Bribery Act, other applicable anti-corruption laws and regulations, the economic sanctions programs administered by the U.S. Treasury Department's Office of Foreign Assets Control and the anti-boycott regulations administered by the U.S. Department of Commerce's Office of Anti-Boycott Compliance. The failure of our compliance program to operate as designed can result in a failure to comply with the laws outlined above or with other applicable laws, which could result in significant penalties or otherwise harm the Company's reputation and business. There can be no guarantee that all of our employees, contractors and agents will comply with the Company's policies that mandate compliance with these laws. Violations of these laws could result in legal and regulatory sanctions, increased litigation and fines, prolonged negative publicity, diminished investor

### ITEM 1A. RISK FACTORS (Continued)

confidence, declining employee morale and other unfavorable consequences, which could have a material adverse effect on our business, results of operations, financial condition, liquidity and cash flows.

#### Hertz Holdings is a publicly traded holding company with no operations of its own and depends on its subsidiaries for cash.

The operations of Hertz Holdings are conducted nearly entirely through its subsidiaries, and its ability to generate cash is dependent on the earnings and the receipt of funds from its subsidiaries via return of paid-in capital, dividends or intercompany loans to meet any of its operating expenses or debt obligations, or to pay dividends, if any, on its common stock. None of the subsidiaries of Hertz Holdings, however, are obligated to make funds available to Hertz Holdings for the payment of operating expenses, debt obligations or dividends. In addition, certain states' laws and the terms of certain of our debt agreements significantly restrict, or prohibit, the ability of Hertz and its subsidiaries to pay dividends or to make other distributions, make loans or otherwise transfer assets to Hertz Holdings, including state laws that require dividends to be paid only from surplus. If Hertz Holdings does not receive cash from its subsidiaries, then Hertz Holdings' financial condition could be materially adversely affected.

## Failure to meet corporate and social responsibility expectations or standards or to advance our corporate responsibility priorities could adversely affect our business, results of operations and financial condition.

There has been an increased focus from stakeholders and activists on the corporate and social responsibility performance of companies, including environmental stewardship (e.g., climate, sustainability and water use); diversity, equity and inclusion initiatives; sourcing and supply chain activities; human capital and human rights records; and overall corporate governance profile. This has resulted in expanding and increasingly complex expectations related to reporting, diligence and disclosure on corporate and social responsibility topics, as well as pressure to modify product offerings and business practices to drive change on these issues. These developments and other rapidly changing laws, regulations, policies and related interpretations, as well as increased enforcement actions by various governmental and regulatory agencies, may alter the environment in which we do business.

As the nature, scope and complexity of corporate and social responsibility reporting, diligence and disclosure requirements expand, including compliance with, among other new regulations, CSRD, CSDDD, and California's Climate Laws regarding, among other matters, greenhouse gas emissions, we may need to undertake additional costs to control, assess and report on corporate and social responsibility metrics. Identifying, monitoring, quantifying, aggregating and disclosing the associated data and information relating to such issues can require significant investments of time and resources, both initially and as the requirements evolve over time, and may increase the ongoing costs of compliance, which could adversely impact our business, results of operations and financial condition. In addition, such data and information may be unreliable particularly when obtained from third parties.

Given our commitment to being a responsible corporate citizen, we actively monitor and manage corporate and social responsibility trends through various initiatives, which we may refine or expand further in the future, and we could be criticized for any commitments we may establish. Our failure or perceived failure to achieve any goals, maintain practices that align with stakeholder expectations for "best practices," or comply with new corporate and social responsibility expectations and regulatory requirements could harm our reputation, adversely impact our ability to attract and retain customers and talent, and expose us to increased scrutiny from a range of stakeholders. Our reputation also may be harmed by the perceptions that our stakeholders have about our action or inaction on issues related to corporate and social responsibility matters. Damage to our reputation may reduce demand for our products and services and thus have an adverse effect on our future financial results.

#### **RISKS RELATED TO OUR INDEBTEDNESS**

#### Our indebtedness exposes us to various risks, which could impair our financial condition.

As of December 31, 2024, we had total indebtedness of approximately \$16.3 billion, including \$11.2 billion of vehicle related debt and \$5.1 billion of non-vehicle related debt, as disclosed in Note 7, "Debt," in Part II, Item 8 of this 2024

### ITEM 1A. RISK FACTORS (Continued)

Annual Report. A portion of our indebtedness bears interest at variable rates, which exposes us to risks inherent in interest rate fluctuations and higher interest expenses in the event of continued increases in interest rates. See Item 7A, "Quantitative and Qualitative Disclosures About Market Risk" in this 2024 Annual Report for additional information related to interest rate risk.

Our ability to satisfy and manage our debt obligations depends on our ability to generate cash flow and on overall financial market conditions. Factors driving the overall condition of the financial markets are beyond our control. Furthermore, if we are unable to generate sufficient cash flow from operations to service our debt obligations and meet our other cash needs, we may experience limited access or be unable to access financial markets for additional capital and may be forced to reduce or delay capital expenditures, sell or curtail assets or operations, or seek to restructure or refinance our indebtedness. If we must reduce or delay investment or sell or curtail our assets or operations, it may negatively affect our ability to generate sufficient cash flow to service our debt obligations and to meet our cash needs. Additionally, there can be no assurance that we would be able to borrow additional amounts or refinance our current indebtedness to fund working capital, capital expenditures, debt service requirements, execution of our business strategy or acquisitions and other purposes on favorable terms. Certain of our debt agreements limit our capacity to incur incremental debt and may limit the type of debt we incur for refinancing our existing debt, which may in turn limit our flexibility to strategically refinance our existing debt – on terms favorable to us or at all.

# Our reliance on asset-backed and asset-based financing arrangements to purchase vehicles subjects us to a number of risks, many of which are beyond our control.

We rely significantly on asset-backed and asset-based financing to purchase vehicles. If we are unable to refinance or replace our existing asset-backed and asset-based financing or continue to finance new vehicle acquisitions through asset-backed or asset-based financing on favorable terms, on a timely basis, or at all, then our costs of financing could increase significantly and have a material adverse effect on our liquidity, interest costs, financial condition, cash flows and results of operations, including, more broadly, the financial performance of the Company.

Our asset-backed and asset-based financing capacity could be decreased, our financing costs and interest rates could be increased, or our future access to the financial markets could be limited, as a result of risks and contingencies, many of which are beyond our control, including: (i) the acceptance by and/or demand from credit markets of the structures and structural risks associated with our asset-backed and asset-based financing arrangements; (ii) the credit ratings provided by credit rating agencies for our asset-backed indebtedness; (iii) third parties requiring changes in the terms and structure of our asset-backed or asset-based financing arrangements, including increased credit enhancement or required cash collateral and/or other liquid reserves; (iv) the insolvency or deterioration of the financial condition of one or more of our principal vehicle manufacturers; (v) changes in laws or regulations that negatively affect any of our asset-backed or asset-based financing arrangements; or (vi) the overall credit condition of Hertz.

Our asset-backed and certain asset-based vehicle financing facilities include credit enhancement provisions that require us to provide cash or additional vehicle collateral in the event the estimated market values for the vehicles used as collateral decreases below net book values. As a result, reductions in the estimated market value of vehicles used as collateral could adversely affect our liquidity, cash flow, and ultimately, the profitability of our Company, or otherwise require us to use cash intended for other purposes as collateral, and potentially lead to decreased borrowing base availability. Similarly, if the demand for used vehicles were to decline, resulting in sales of vehicles below the net book value required by our asset-backed and certain asset-based financings, we may have difficulty meeting the minimum required collateral levels resulting in a contractual obligation to add additional collateral in the form of cash or additional vehicles to the under collateralized asset-backed and certain asset-based financing. In the event that we cannot post additional collateral, the principal under our asset-backed and certain assetbased financing arrangements may be required to be repaid sooner than anticipated with vehicle disposition proceeds and lease payments we make to our special-purpose financing subsidiaries. If that event were to occur (or any other liquidation events), the holders of our asset-backed and certain asset-backed and certain asset-backed debt may have the ability to exercise their right to, directly or indirectly, foreclose on and sell vehicles to generate proceeds sufficient to repay such debt.



### ITEM 1A. RISK FACTORS (Continued)

Failure by us to have proper financing and debt management processes in place may result in cash shortfalls and liquidity problems, the need to seek emergency financing at high interest rates, violations of debt covenants and an inability to execute strategic initiatives. These outcomes could negatively affect our liquidity and our ability to maintain sufficient levels of revenue earning vehicles to meet customer demands and could trigger cross-defaults under certain of our other financing arrangements.

# Substantially all of our consolidated assets secure certain of our outstanding indebtedness, which could materially adversely affect our debt and equity holders and our business.

Substantially all of our consolidated assets are subject to security interests or are otherwise encumbered for the benefit of our creditors. The bulk of our consolidated assets consists of our revenue earning vehicles and certain related vehicle assets and are subject to security interests or are otherwise encumbered for the benefit of our asset-backed and asset-based financing arrangements. Substantially all of our remaining consolidated assets are encumbered by and pledged to our senior creditors as collateral for certain of our senior debt obligations. As a result of substantially all of our assets being encumbered for the benefit of certain creditors, our various secured creditors have liquidation priorities ahead of other stakeholders of our business.

As a result of substantially all of our assets being encumbered under various financing arrangements, our ability to incur additional secured indebtedness or to sell or dispose of assets to raise capital may be impaired or contractually limited under our existing financings. If our ability to secure additional indebtedness or dispose of assets were to occur, it could have a material adverse effect on our financial flexibility and force us to attempt to incur additional unsecured indebtedness, which may not be available to us or may not be available to us at favorable rates and terms.

# We may not be able to deduct certain business interest expenses, which could have a material adverse effect on our results of operations and liquidity.

The TCJA, which was temporarily modified by the Coronavirus Aid, Relief, and Economic Security Act, imposed significant limitations on the deductibility of business interest expense under Section 163(j) of the Code. These limitations could result in additional material cash tax payments that could have a material adverse effect on our results of operations and liquidity. Furthermore, in the event our debt instruments were to be recharacterized as equity for tax purposes, the Company would not be entitled to deduct the payments as interest and could be assessed withholding taxes on payments to certain lenders, which could have a material adverse effect on our results of operations and liquidity.

#### RISKS RELATED TO OWNERSHIP OF OUR COMMON STOCK

# We cannot guarantee that our share repurchase program will be fully consummated or that it will enhance long-term stockholder value. Share repurchases could also increase the volatility of our stock and could diminish our liquidity.

Our Board has authorized a share repurchase program that does not have an expiration date. The program does not obligate us to repurchase any specific dollar amount or to acquire any specific number of shares of our common stock, and we have not repurchased any of our common stock since December 2023. Certain of our debt agreements contain restrictions that may limit our ability to make restricted payments to Hertz Holdings for the purpose of conducting share repurchases through the share repurchase program. We cannot guarantee that the share repurchase program will be fully consummated or that it will enhance long-term stockholder value. Furthermore, share repurchases could affect the market price of our common stock or increase its volatility and decrease our cash balances and/or our liquidity. Beginning in 2023, the Inflation Reduction Act of 2022 imposed a non-deductible 1% excise tax on the fair market value of share repurchases that exceed \$1 million in a taxable year. If share repurchases are conducted, the excise tax will increase the cost of such share repurchases.

### ITEM 1A. RISK FACTORS (Continued)

#### The share price of our common stock may be volatile.

Numerous factors, including many that are outside of our control, may have a significant impact on the market price of our common stock. These risks include those described or referred to in this "Risk Factors" section and in the other documents incorporated herein by reference as well as, among other things:

- our operating and financial performance and prospects;
- our successful execution of our business strategy, including with respect to our ongoing fleet rotation;
- sales of a substantial number of shares of our common stock in the public market, or the perception in the market that the holders of
  a large number of shares of common stock intend to sell;
- our ability to repay our debt;
- adverse market reactions to any additional debt we incur in the future;
- our credit ratings;
- our access to financial and capital markets to refinance our debt or replace the existing credit facilities;
- investor perceptions of us and the industry and markets in which we operate;
- our dividend policy;
- future sales of equity or equity-related securities;
- announcements and actions filed by third parties of significant claims or proceedings against us;
- issuances of new or updated research reports by security or industry analysts, or those analysts not publishing or ceasing to publish reports about us, our industry or our market;
- speculative trading activities by third parties, driven by, among other things, social media coverage;
- changes in, or results that vary from, earnings estimates or buy/sell recommendations by analysts;
- · additions or departures of key management personnel; and
- general financial, domestic, economic and other market conditions.

In addition, stock markets experience significant price and volume fluctuations from time to time that are not related to the operating performance of particular companies. These market fluctuations may have a material adverse effect on the share price of our common stock.

# Anti-takeover provisions in our charter documents and under Delaware law, as well as ownership of a significant percentage of our common stock by the Plan Sponsors, could make an acquisition of us more difficult, limit attempts by our stockholders to replace or remove our current management and may negatively affect the market price of our common stock.

Provisions in the Hertz Holdings Certificate of Incorporation and Bylaws may have the effect of delaying or preventing a change of control or changes in our management, including, generally, provisions that:

- do not provide cumulative voting in the election of directors, which limits the ability of minority stockholders to elect director candidates;
- provide for a classified Board with three-year staggered terms, which could delay the ability of stockholders to change the membership of a majority of the Board;
- allow for removal of directors only for cause;
- allow only the Board to fill a vacancy created by the expansion of the Board or the resignation, death, retirement, disqualification or removal of a director;
- require advance notice for stockholder proposals to be brought before a meeting of stockholders, including proposed nominations of persons for election to the Board;
- only allow stockholder action to be taken at an annual or special meeting;
- limit the ability of stockholders to call a special meeting; and
- authorize blank check preferred stock.

### ITEM 1A. RISK FACTORS (Continued)

These provisions may make it more difficult for stockholders to replace members of our Board, which is responsible for appointing the members of our management. In addition, we have elected not to be governed by DGCL Section 203, which generally prohibits a Delaware corporation from engaging in any of a broad range of business combinations with a stockholder owning 15% or more of our outstanding voting stock, unless the stockholder has held the stock for a period of at least three years.

The significant ownership interests held by our Plan Sponsors, which, as of December 31, 2024, exceeded 50% of our outstanding common stock (without taking into account the dilutive impact of outstanding Public Warrants or Exchangeable Notes) means that the Plan Sponsors have the ability to control matters requiring stockholder approval, such as director elections, amendments to the Hertz Holdings Certificate of Incorporation and significant corporate transactions. With respect to such matters, the Plan Sponsors' interests may not align with those of other stockholders, or they may take actions that other stockholders do not view as beneficial. This could delay or prevent a change of control transaction or discourage a potential acquirer from pursuing such a transaction, which transaction might have otherwise been of benefit to the other stockholders. The Plan Sponsors' ownership may also adversely affect the trading price for our common stock if potential investors perceive disadvantages in investing in a company with controlling stockholders.

# The choice of forum provision in the Certificate of Incorporation of Hertz Holdings could limit our stockholders' ability to obtain a favorable judicial forum for disputes with us or our directors, officers or agents.

Our Certificate of Incorporation provides that, unless we consent in writing to an alternative forum, to the fullest extent permitted by law, the Delaware Chancery Court is the sole and exclusive forum for any stockholder to bring any state law claim for: (i) any derivative action or proceeding brought on our behalf; (ii) any action asserting a claim of a breach of fiduciary duty owed by any director, officer, employee or agent of the Company to us or to our stockholders; (iii) any action asserting a claim against us arising pursuant to the DGCL, our Certificate of Incorporation or Bylaws; (iv) any action or proceeding as to which the DGCL confers jurisdiction on the Delaware Chancery Court; and (v) any action asserting a claim against us that is governed by the internal affairs doctrine. In addition, the choice of forum provision provides that, unless the Company consents in writing to the selection of an alternative forum, claims brought under the Securities Act of 1933, as amended, must be brought exclusively in the federal district courts of the U.S. The choice of forum provision may limit a stockholder's ability to bring a claim in a judicial forum that it finds favorable for disputes with us or our directors, officers or agents, which provision may discourage such lawsuits against us and our directors, officers and agents. Alternatively, if a court were to find the choice of forum provision contained in our Certificate of Incorporation to be inapplicable or unenforceable in an action, we may incur additional costs associated with resolving such action in other jurisdictions, which could adversely affect our business and financial condition.

#### **GENERAL RISK FACTORS**

# A business continuity plan is necessary for our global business, and the failure of such plan may materially adversely affect our results of operations, financial condition, liquidity and cash flows.

We have a business continuity management plan designed to: (i) identify key assets, operations and underlying threats; (ii) define and assess relevant threats (e.g., natural disasters, pandemics, civil unrest, terrorism, etc.) on business operations; (iii) develop and maintain disaster recovery strategies and business resumption plans to minimize the impact of both known and unknown threats; and (iv) test the adequacy of our action plans. If our business continuity management plan fails to operate as intended, we may experience significant business disruptions, release of confidential information, malicious corruption of data, regulatory intervention and sanctions, prolonged negative publicity, litigation and liabilities, product and service quality failures, irreparable harm to customer relationships and other unfavorable consequences which may materially adversely affect our results of operations, financial condition, liquidity and cash flows.

#### ITEM 1A. RISK FACTORS (Continued)

# Our results of operations and share price could be materially adversely affected if we are unable to maintain effective internal control over financial reporting.

The accuracy of our financial reporting is dependent on the effectiveness of our internal controls. We are required to provide a report from management to our shareholders on our internal control over financial reporting that includes an assessment of the effectiveness of these controls. Internal control over financial reporting has inherent limitations, including human error, the possibility that controls could be circumvented or become inadequate because of changed conditions, and fraud. Because of these inherent limitations, internal control over financial reporting might not prevent or detect all misstatements or fraud. If we cannot maintain and execute adequate internal control over financial reporting or implement required new or improved controls that provide reasonable assurance of the reliability of the financial reporting and preparation of our financial statements for external use, we could suffer harm to our reputation, incur incremental compliance costs, fail to meet our public reporting requirements on a timely basis, be unable to properly report on our business and our results of operations, or be required to restate our financial statements, and our results of operations, our share price and our ability to obtain new business could be materially adversely affected.

## We may use AI in our business, and challenges with properly managing its use could result in reputational harm, competitive harm and legal liability, and could have adverse effects on our results of operations, financial condition, liquidity and cash flows.

We may incorporate AI solutions into our business, and we may leverage AI, including generative AI, into our business operations. Our competitors or other third parties may incorporate AI into their products more quickly or more successfully than we do, which could impair our ability to compete effectively and could adversely affect our results of operations. In addition, there are significant risks in using AI, and there can be no assurance that the use of AI will enhance our business or be beneficial to our business operations, including our efficiency or our profitability.

Additionally, if our AI applications are based on data, algorithms or other inputs that are flawed, or if our AI applications assist us in producing content, analyses or recommendations that are, or are alleged to be, deficient, inaccurate or biased, our business, results of operations and financial conditions may be adversely affected. The use of AI applications generally has resulted in, and may in the future result in, cybersecurity incidents that implicate the personal data of end users of such applications. Any such cybersecurity incidents related to our own use of AI applications could adversely affect our reputation and results of operations. All also presents emerging ethical issues, and if our use of AI becomes controversial, we may experience brand, reputational or competitive harm, or legal liability. The rapid evolution of AI, including the potential regulation of AI by governmental or other regulatory agencies, will require significant resources to develop, test and implement AI ethically and to minimize any unintended, harmful impacts.

# We may pursue strategic transactions, including acquisitions and divestitures, which could be difficult to implement, disrupt our business or change our business profile significantly.

Any future strategic acquisition or disposition of assets or a business could involve numerous risks, including: (i) potential disruption of our ongoing business and distraction of management; (ii) difficulty integrating the acquired business or segregating assets and operations to be disposed of; (iii) exposure to unknown, contingent or other liabilities, including litigation arising in connection with the acquisition or disposition or against any business we may acquire; (iv) changes to our business profile in ways that could have unintended negative consequences; and (v) the failure to achieve anticipated synergies. If we enter into significant strategic transactions, the related accounting charges may affect our financial condition and results of operations, particularly in the case of an acquisition. The financing of any significant acquisition may result in changes in our capital structure, including the incurrence of additional indebtedness. A material disposition could require the amendment or refinancing of our outstanding indebtedness or a portion thereof.

#### **ITEM 1B. UNRESOLVED STAFF COMMENTS**

None.

### ITEM 1C. CYBERSECURITY

#### **Risk Management and Strategy**

Hertz maintains an enterprise-wide risk management ("ERM") process to identify, assess and monitor risks that are or may become material to our business. Our ERM process includes participation by senior management, other leaders and employees across the business in surveys and discussions about the risk environment. An ERM Committee meets regularly to discuss the Company's top risks. Through our ERM process, we have identified cybersecurity as among the material risks in our business.

One way we manage cybersecurity risks is through our Global Information Security and Compliance ("GISC") program. The GISC program is designed to protect the confidentiality, integrity and availability of our information systems and data. Our GISC program includes procedures that are specifically designed to assess, identify and manage material risks from cybersecurity threats. Our GISC program is designed to:

- monitor and track events on our network to appropriately respond;
- · coordinate between the information security and physical security teams to identify and respond to threats;
- implement appropriate tools to help in the protection of our data and information technology;
- · monitor government and industry sources for news of potential threats;
- maintain policies and procedures to address data security and privacy topics, such as password management; and
- provide cybersecurity awareness training for employees.

Our GISC program also addresses cybersecurity incident response and business continuity planning. Our cybersecurity incident response plan is designed to provide a dynamic and flexible framework for responding to cybersecurity incidents, including in the event of a cybersecurity incident that impacts business continuity. In addition to the cybersecurity incident response plan, individual functions and Hertz locations maintain business continuity plans that identify critical business services, establish recovery objectives and create methods for implementing such plans in the event of business interruption due to a cybersecurity incident or other event. One of the business continuity plans in place at the Company is a plan applicable to our data centers.

Given the dynamic nature of the cybersecurity threat environment, we engage third-party assessors, consultants and others from time to time to assist us with assessing, enhancing, implementing and monitoring our cybersecurity risk-management programs. We review the results of the assessments from these third parties and determine whether to adjust our cybersecurity policies and processes based thereon.

We also have a privacy and data security program, which covers the collection, transfer, storage and use of customer data. We take steps to prevent and detect cybersecurity threats in an effort to protect our information and systems, and in turn, to protect our customers' privacy. Additionally, we have taken steps to address material risks from cybersecurity threats at third parties, including service providers, licensees and franchisees, that handle, possess, process and store our material information. We require these third parties to maintain certain security controls and assess these third parties' compliance with such requirements.

We also monitor attempts by third parties to gain access to our systems and networks. At this time, we do not believe that any risks from cybersecurity threats, including as a result of any previous cybersecurity incidents, have had, or are reasonably likely to have, a material effect on our business strategy, results of operations or financial condition. There can be no assurance, however, that our cybersecurity efforts will always be successful, and it is possible that risks from cybersecurity threats could have a material effect on our business strategy, results of

### ITEM 1C. CYBERSECURITY (Continued)

operations or financial condition in the future. See "Risks Related to Information Technology, Cybersecurity and Privacy" in Item 1A, "Risk Factors" of this 2024 Annual Report.

#### Governance

Our Board oversees significant risks facing the Company. For some categories of risk, the Board has empowered a committee to provide more focused oversight. In the case of cybersecurity and technology risk more broadly, the Board's Audit Committee has that responsibility.

The Audit Committee is informed of risks from cybersecurity threats through regular reports from management and, from time to time, third parties that assist management in managing cybersecurity threats. The Audit Committee also receives regular reports on how management identifies, assesses and manages cybersecurity and broader technology risks. The Audit Committee reviews these reports and discusses them with management.

The Audit Committee provides a regular report to the full Board on key aspects of management's presentations on cybersecurity and broader technology risks. All members of the Board have access to written cybersecurity reports that are provided to the Audit Committee. Audit Committee conversations on cybersecurity topics are open to any member of the Board.

While our Board and Audit Committee oversee risk, our senior leadership is responsible for identifying, assessing and managing our exposure to risk, including material risks from cybersecurity threats. Direct accountability of our cybersecurity program is housed within our Information Technology organization, which is led by our Chief Information Officer ("CIO"). Our CIO has served in this role since October 2021. Our CIO has 12 years of experience in senior technology roles with cybersecurity responsibilities. Prior to joining the Company, our CIO held various executive technology and operations positions, as well as various IT, consulting and commercial roles. Our CIO holds an Executive MBA and a Bachelor of Commerce degree.

Our Chief Information Security Officer ("CISO") is the individual that reports to our CIO and provides day-to-day oversight of our cybersecurity program; our CISO additionally leads our cybersecurity program's ongoing evolution. Our CISO is responsible for assessing and managing risks from cybersecurity threats, including monitoring the prevention, detection, mitigation and remediation of cybersecurity threats. Our CISO oversees direct reports and leverages a multi-disciplinary team that regularly communicates with respect to our prevention, detection, mitigation and remediation of cybersecurity threats and incidents. The team consists of individuals that represent various organizations and departments across the Company who have knowledge, skills and expertise to respond to a cybersecurity incident. Our CISO coordinates with the Company's disclosure teams relating to potentially material cybersecurity incidents, attends the Company's disclosure committee meetings, and regularly discusses with the Audit Committee the effectiveness of the Company's technology security, capabilities for disaster recovery, data protection, cyber threat detection and cyber incident response and management of technology-related compliance risks. Our CISO has served in this role since March 2024. Our CISO has over 11 years of experience in senior technology roles with cybersecurity responsibilities, and more than 20 years of experience in technology and security. Our CISO holds an MBA; in addition, he holds a Bachelor of Computer Science degree and a Bachelor of Mathematics degree.

#### **ITEM 2. PROPERTIES**

We operate vehicle rental locations at or near airports and in central business districts and suburban areas of major cities in the U.S. The states of California, Florida, Hawaii, New York and Texas account for approximately 30% of our Americas RAC segment rental locations. We also operate vehicle rental operations internationally, where Australia, France, Italy, Spain and the U.K. account for approximately 30% of our International RAC segment rental locations.

We own approximately 5% of the locations from which we operate our vehicle rental businesses and in some cases own real property that we lease to franchisees or other third parties. The remaining locations from which we operate our vehicle rental businesses are leased or operated under concessions from governmental authorities and private

### **ITEM 2. PROPERTIES (Continued)**

entities. Our leases and concession agreements typically require minimum lease payments or minimum concession fees and often require us to pay or reimburse operating expenses, pay additional lease payments above guaranteed minimums, which are based on a percentage of revenues or sales at the relevant premises, or to do both.

We own our worldwide headquarters facility in Estero, Florida. We lease a facility in Oklahoma City, Oklahoma at which at which reservations for our vehicle rental operations are processed, global information technology systems are serviced and certain finance and accounting functions are performed. Additionally, we have a 999-year lease for a reservation and financial center near Dublin, Ireland, at which we have centralized our European vehicle rental reservation, customer relations, accounting and human resource functions. We also lease a European headquarters office in Uxbridge, England.

#### **ITEM 3. LEGAL PROCEEDINGS**

For a description of certain pending legal proceedings, see Note 15, "Contingencies and Off-Balance Sheet Commitments," in Part II, Item 8 of this 2024 Annual Report.

#### ITEM 4. MINE SAFETY DISCLOSURES

Not applicable.

### INFORMATION ABOUT OUR EXECUTIVE OFFICERS

The table below sets forth, as of February 6, 2025, the names, ages, and positions of our executive officers.

| Name                 | Age | Position  |
|----------------------|-----|---|
| W. Gil West          | 64  | Chief Executive Officer   |
| Scott M. Haralson    | 51  | Executive Vice President and Chief Financial Officer              |
| Sandeep Dube         | 49  | Executive Vice President and Chief Commercial Officer             |
| Katherine Lee Martin | 48  | Executive Vice President, General Counsel and Corporate Secretary |
| Eric J. Leef         | 51  | Executive Vice President and Chief Human Resources Officer        |
| Kelly Galloway       | 40  | Senior Vice President and Chief Accounting Officer                |

*Mr. West* has served as Chief Executive Officer and as a director of the Company since April 2024. He was Chief Operating Officer of Cruise LLC ("Cruise"), a self-driving car company, from January 2021 to December 2023. Prior to that, from March 2014 to October 2020, Mr. West was Senior Executive Vice President and Chief Operating Officer of Delta Air Lines, Inc. ("Delta"), a global airline company, and from March 2008 to March 2014, he was Senior Vice President of Delta. From 2006 to 2007, prior to joining Delta, Mr. West was President and Chief Executive Officer of Laidlaw Transit Services, Inc., a provider of transportation services. He has served on the board of Virgin Galactic Holdings, Inc. (NYSE: SPCE) since February 2021. In addition, he was a member of the board of Forward Air Corporation from October 2018 to May 2021, and then from February 2024 to June 2024. Mr. West also served on the board of Genesis Park Acquisition Corporation from October 2020 to September 2021.

*Mr. Haralson* has served as Executive Vice President and Chief Financial Officer of the Company since June 2024. Prior to joining the Company, from February 2023 to June 2024, he was Executive Vice President and Chief Financial Officer of Spirit Airlines, Inc. ("Spirit"), an airline company. He served as Senior Vice President and Chief Financial Officer of Spirit from October 2018 to January 2023; as Vice President, Financial Planning and Analysis and Corporate Real Estate from August 2017 to October 2018; and as Vice President, Financial Planning and Analysis from August 2012 to July 2017. Prior to his tenure at Spirit, Mr. Haralson held key financial leadership roles at Dish Network, a television and service provider; Frontier Airlines, an airline company; Guardian Gaming, a tabletop gaming company; Swift Aviation, Inc., an aircraft maintenance and repair company; and U.S. Airways, Inc. (previously, America West Airlines), an airline company.

*Mr. Dube* has served as Executive Vice President and Chief Commercial Officer of the Company since July 2024. Prior to joining the Company, from June 2023 to July 2024, he was Chief Operating Officer of Intuit Mailchimp, a platform automation company. From September 2021 to June 2022, he served as Executive Vice President, Chief Commercial Officer of Activision Blizzard, Inc., a gaming company. From November 2020 to September 2021, Mr. Dube was Senior Vice President, Head of Revenue Management, of Delta. He also served, from September 2018 to November 2020, as Senior Vice President, Head of Digital, Loyalty, Lounges and Consumer Insights, and Chief Executive Officer of Delta Vacations, a subsidiary of Delta, and from January 2015 to August 2018, as Vice President, Customer Loyalty and Consumer Insights. In addition, Mr. Dube was Senior Vice President, Marketing of Wells Fargo Bank, National Association, a financial services company, from 2012 to 2015 and was Senior Vice President, Marketing Strategy and Analytics (Credit Cards) of HSBC USA Inc., a financial services company, from 2006 to 2012.

*Ms. Martin* has served as Executive Vice President, General Counsel and Corporate Secretary since July 2024. She was Interim General Counsel and Assistant Corporate Secretary from April 2024 to July 2024. Ms. Martin joined the Company in May 2023 as Vice President and Chief Counsel and took on the additional role of Chief Compliance Officer from January 2024 to June 2024. From August 2021 to April 2023, she held various leadership positions at X Corp. (formerly, Twitter, Inc.), a social media and technology company. Prior to that, Ms. Martin spent more than a decade as an Assistant U.S. Attorney at the U.S. Department of Justice. She served as a law clerk in the United States District Court for the Eastern District of Virginia following law school and earned her J.D. from the William & Mary Law School. Prior to law school, Ms. Martin worked as a staff member for the U.S. House of Representatives.

### INFORMATION ABOUT OUR EXECUTIVE OFFICERS (Continued)

*Mr.* Leef has served as Executive Vice President and Chief Human Resources Officer of the Company since February 2021, and he served as Senior Vice President and Chief Human Resources Officer beginning in September 2020. Prior to joining the Company, from October 2019 to July 2020, Mr. Leef was Senior Vice President, Chief Human Resources Officer of Atria Senior Living, a provider of independent, assisted living and memory care options. Prior to that, from 2013 to 2019, Mr. Leef served as Executive Director, HR Client Support of General Electric Company and GE Appliances, a Haier company that manufacturers appliances, and beginning in 2003, he held various other human resources roles at GE Appliances.

*Ms. Galloway* has served as Senior Vice President and Chief Accounting Officer of the Company since July 2023. She served as Senior Vice President and Controller from August 2020 to July 2023, as Vice President and Controller from August 2019 to August 2020, as Assistant Corporate Controller from August 2018 to August 2019, and in other Company accounting-related roles from September 2014 to August 2018. Prior to joining the Company, Ms. Galloway held roles at Kforce Inc. and PricewaterhouseCoopers LLP, both professional services firms, and she is a Certified Public Accountant.

#### PART II

# ITEM 5. MARKET FOR REGISTRANT'S COMMON EQUITY, RELATED STOCKHOLDER MATTERS AND ISSUER PURCHASES OF EQUITY SECURITIES

#### HERTZ GLOBAL

Hertz Holdings' common stock and Public Warrants trade on The Nasdaq Global Select Market ("Nasdaq") under the symbols "HTZ" and "HTZWW," respectively. As of February 6, 2025, there were 833 holders of record of Hertz Holdings' common stock.

Hertz Holdings paid no cash dividends on its common stock in 2024 or 2023, and it does not expect to pay dividends on its common stock for the foreseeable future.

Since Hertz Holdings does not conduct business itself, any dividends on, and repurchases of, its common stock must be funded using dividends or amounts borrowed from Hertz or independent borrowings. The credit agreement governing Hertz's First Lien Credit Facilities and the indentures governing the First Lien Senior Notes, the Exchangeable Notes, the Senior Notes Due 2026 and the Senior Notes Due 2029 provide conditions that limit when Hertz can make dividends and certain other restricted payments, including restrictions for distributions to Hertz Holdings used to pay dividends on Hertz Holdings' common stock.

#### **Repurchases of Equity Securities**

#### Share Repurchase Programs for Common Stock

In June 2022, Hertz Global's independent Audit Committee recommended, and its Board approved, a share repurchase program (the "2022 Share Repurchase Program") that authorized repurchases of up to \$2.0 billion worth of shares of Hertz Global's outstanding common stock. The 2022 Share Repurchase Program, announced on June 15, 2022, has no expiration date, does not obligate Hertz Global to acquire any particular amount of common stock and can be discontinued at any time. However, during the effective period of Amendment No. 8, as disclosed in Note 7, "Debt," in Part II, Item 8 of this 2024 Annual Report, the repurchase of Hertz Global common stock is not permitted between April 16, 2024 through April 1, 2025.

Between inception and December 31, 2023, a total of 66,684,169 shares of Hertz Global's common stock were repurchased in open-market transactions under the 2022 Share Repurchase Program at an average share price of \$16.88 for an aggregate purchase price of \$1.1 billion, excluding applicable excise tax. There were no share repurchases during the year ended December 31, 2024. As of December 31, 2024, \$874 million remains available under the 2022 Share Repurchase Program.

Subsequent to the expiration of Amendment No. 8, any future share repurchases will be made at the discretion of Hertz Global's management through a variety of methods, such as open-market transactions (including pre-set trading plans pursuant to Rule 10b5-1 under the Exchange Act), privately negotiated transactions, accelerated share repurchases and other transactions in accordance with applicable securities laws. There can be no assurance as to the timing or number of any share repurchases.

#### Performance Graph

The performance graph below compares the cumulative total stockholder return on Hertz Holdings common stock with the Russell 1000 Index and the Morningstar Rental & Leasing Services Industry Group. The Russell 1000 Index is included because it is comprised of the 1,000 largest publicly traded issuers. The Morningstar Rental & Leasing Services Industry Group is a published, market capitalization-weighted index representing stocks of companies, including Hertz Holdings, that rent or lease various durable goods to the commercial and consumer market, including vehicles and trucks, medical and industrial equipment, appliances, tools and other miscellaneous goods. The results are based on an assumed \$100 invested on November 9, 2021 (the first day of trading pursuant

# ITEM 5. MARKET FOR REGISTRANT'S COMMON EQUITY, RELATED STOCKHOLDER MATTERS AND ISSUER PURCHASES OF EQUITY SECURITIES (Continued)

to a registration statement on Form S-1), at the market close, through December 31, 2024. Share price performance presented below is not necessarily indicative of future results.

COMPARISON OF CUMULATIVE TOTAL RETURN AMONG HERTZ GLOBAL HOLDINGS, INC.,



### HERTZ

There is no established public trading market for the common stock of Hertz. Rental Car Intermediate Holdings, LLC, which is wholly owned by Hertz Holdings, owns all of the outstanding common stock of Hertz.

In 2024, Hertz paid dividends to Hertz Holdings of \$7 million for certain general purposes. Hertz paid dividends to Hertz Holdings of \$321 million and \$2,477 million in 2023 and 2022, respectively, to help fund common stock repurchases, as further disclosed in Note 17, "Equity and Earnings (Loss) Per Common Share – Hertz Global" in Part II, Item 8 of this 2024 Annual Report. The credit agreement governing Hertz's First Lien Credit Facilities and the indentures governing the First Lien Senior Notes, the Exchangeable Notes, the Senior Notes Due 2026 and the Senior Notes Due 2029 provide conditions that limit when Hertz can make dividends and certain other restricted payments, including restrictions for distributions to Hertz Holdings used to pay dividends on Hertz Holdings' common stock.

### ITEM 6. [RESERVED]

Not applicable.

### ITEM 7. MANAGEMENT'S DISCUSSION AND ANALYSIS OF FINANCIAL CONDITION AND RESULTS OF OPERATIONS

Hertz Global Holdings, Inc. is a holding company and its principal, wholly owned subsidiary is The Hertz Corporation. Hertz Global consolidates Hertz for financial statement purposes, and Hertz comprises approximately the entire balance of Hertz Global's assets, liabilities and operating cash flows. In addition, Hertz's operating revenues and operating expenses comprise nearly 100% of Hertz Global's revenues and operating expenses. As such, Management's Discussion and Analysis of Financial Condition and Results of Operations ("MD&A") that follows herein is for Hertz and also applies to Hertz Global in all material respects, unless otherwise noted. Differences between the operations and results of Hertz and Hertz Global are separately disclosed and explained.

### ITEM 7. MANAGEMENT'S DISCUSSION AND ANALYSIS OF FINANCIAL CONDITION AND RESULTS OF OPERATIONS (Continued)

We sometimes use the words "we," "our," "us" and the "Company" in this MD&A for disclosures that relate to all of Hertz and Hertz Global.

The statements in this MD&A regarding industry outlook, our expectations regarding the performance of our business and the other nonhistorical statements are forward-looking statements. These forward-looking statements are subject to numerous risks and uncertainties, including, but not limited to, the risks and uncertainties described in Item 1A, "Risk Factors." The following MD&A provides information that we believe to be relevant to an understanding of our consolidated financial condition and results of operations. Our actual results may differ materially from those contained in or implied by any forward-looking statements. You should read the following MD&A together with the sections entitled "Cautionary Note Regarding Forward-Looking Statements and Summary of Risk Factors," Item 1A, "Risk Factors" and our consolidated financial statements and related notes included in Part II, Item 8 of this 2024 Annual Report.

In this MD&A, we refer to the following non-GAAP measure and key metrics:

- Adjusted Corporate EBITDA important non-GAAP measure to management because it allows management to assess the operational
  performance of our business, exclusive of certain items, and allows management to assess the performance of the entire business on
  the same basis as the segment measure of profitability. Management believes that it is important to investors for the same reasons it is
  important to management and because it allows investors to assess our operational performance on the same basis that management
  uses internally. Adjusted EBITDA, the segment measure of profitability and accordingly a GAAP measure, is calculated exclusive of
  certain items which are largely consistent with those used in the calculation of Adjusted Corporate EBITDA.
- Vehicle Utilization important key metric to management and investors as it is the measurement of the proportion of our vehicles that
  are being used to generate revenues relative to rentable fleet capacity. Higher Vehicle Utilization means more vehicles are being utilized
  to generate revenues.
- Depreciation Per Unit Per Month important key metric to management and investors as depreciation of revenue earning vehicles and lease charges is one of our largest expenses for the vehicle rental business and is driven by the number of vehicles, expected residual values at the expected time of disposal and expected hold period of the vehicles. Depreciation Per Unit Per Month is reflective of how we are managing the costs of our vehicles and facilitates a comparison with other participants in the vehicle rental industry.
- Total Revenue Per Transaction Day ("Total RPD," also referred to as "pricing") important key metric to management and investors as it
  represents a measurement of the changes in underlying pricing in the vehicle rental business and encompasses the elements in vehicle
  rental pricing that management has the ability to control.
- Total Revenue Per Unit Per Month ("Total RPU") important key metric to management and investors as it provides a measure of revenue productivity relative to the number of vehicles in our rental fleet whether owned or leased ("Average Rentable Vehicles"). Average Rentable Vehicles excludes vehicles for sale on our retail lots or actively in the process of being sold through other disposition channels.
- Transaction Days important key metric to management and investors as it represents the number of revenue generating days ("volume"). It is used as a component to measure Total RPD and Vehicle Utilization. Transaction Days represent the total number of 24hour periods, with any partial period counted as one Transaction Day, that vehicles were on rent (the period between when a rental contract is opened and closed) in a given period. Thus, it is possible for a vehicle to attain more than one Transaction Day in a 24-hour period.

Our non-GAAP measure and key metrics should not be considered in isolation and should not be considered superior to, or a substitute for, financial measures calculated in accordance with U.S. GAAP. The above non-GAAP measure and key metrics are defined, and the non-GAAP measure is reconciled to its most comparable U.S. GAAP measure, in the "Footnotes to the Results of Operations and Selected Operating Data by Segment Tables" section of this MD&A.

### ITEM 7. MANAGEMENT'S DISCUSSION AND ANALYSIS OF FINANCIAL CONDITION AND RESULTS OF OPERATIONS (Continued)

#### **OVERVIEW OF OUR BUSINESS AND OPERATING ENVIRONMENT**

#### Our Business

We are engaged principally in the business of renting vehicles primarily through our Hertz, Dollar and Thrifty brands. Our profitability is primarily a function of the volume, mix and pricing of rental transactions and the utilization of vehicles, the related ownership cost of vehicles and other operating costs. Significant changes in the purchase price or residual values of vehicles or interest rates can have a significant effect on our profitability depending on our ability to adjust pricing for these changes. We continue to balance our mix of EVs, non-program vehicles and program vehicles based on market conditions, including residual values. Our business requires significant expenditures for vehicles, and, as such, we require substantial liquidity to finance such expenditures.

Our strategy is focused on excellence in execution of the basics. We are committed to delivering unmatched customer experiences, optimizing fleet economics and building on our leadership in ride share. Continuing to build on our brand strength, global network and global fleet management capabilities, while also combining those efforts with investments in technology, shared mobility and a digital-first customer experience, will allow us to deliver on the basics and remain a central player in the modern mobility ecosystem.

Our revenues are primarily derived from rental and related charges and consist of worldwide vehicle rental revenues from all company-operated vehicle rental operations and charges to customers for the reimbursement of costs incurred relating to airport concession fees and vehicle license fees, the fueling and electric charging of vehicles and revenues associated with value-added services, including the sale of loss or collision damage waivers, theft protection, liability and personal accident/effects insurance coverage, premium emergency roadside service and other products and fees. Also included are collections from customers for vehicle damages, ancillary revenues associated with retail vehicle sales and certain royalty fees from our franchisees (such fees are approximately 2% of total revenues each period).

Our expenses primarily consist of:

- direct vehicle and operating expense ("DOE"), primarily wages and related benefits; commissions and concession fees paid to airport
  authorities, travel agents and others; facility, self-insurance and reservation costs; and other costs relating to the operation and rental of
  revenue earning vehicles, such as collision and damage, maintenance, fuel and electric charging costs;
- depreciation expense and lease charges, net relating to revenue earning vehicles, including gains and losses and related costs associated with the disposal of vehicles;
- depreciation and amortization expense relating to non-vehicle assets;
- selling, general and administrative expense ("SG&A"), which includes advertising costs and administrative personnel costs, along with costs for information technology and business transformation programs; and
- interest expense, net.

To accommodate increased demand, we seek to increase our available fleet and staff. As demand declines, we seek to reduce our fleet and staff accordingly. As a result, we strive to maintain a flexible workforce, with a significant number of part-time and seasonal workers. A number of our other major operating costs, including airport concession fees, commissions and vehicle liability expenses, are directly related to revenues or transaction volumes. Certain operating expenses, including real estate taxes, rent, insurance, utilities, maintenance and other facility-related expenses, and minimum staffing costs, remain fixed and cannot be adjusted for demand.

### ITEM 7. MANAGEMENT'S DISCUSSION AND ANALYSIS OF FINANCIAL CONDITION AND RESULTS OF OPERATIONS (Continued)

#### Our Reportable Segments

We have identified two reportable segments, which are consistent with our operating segments and organized based on the products and services provided and the geographic areas in which business is conducted, as follows:

- Americas RAC Rental of vehicles, as well as sales of value-added services, in the U.S., Canada, Latin America and the Caribbean; and
- International RAC Rental of vehicles, as well as sales of value-added services, in locations other than the U.S., Canada, Latin America and the Caribbean.

In addition to the above reportable segments, we have corporate operations. We assess performance and allocate resources based upon the financial information for our operating segments.

#### **Revenue Earning Vehicles**

Revenue earning vehicles used in our rental and leasing operations are recorded at cost, net of related discounts and incentives from manufacturers. Holding periods typically range from six to sixty-six months. Also included in revenue earning vehicles are vehicles placed on our retail lots for sale or actively in the process of being sold through other disposition channels.

Program vehicles are purchased under repurchase or guaranteed depreciation programs with vehicle manufacturers wherein the manufacturers agree to repurchase vehicles at a specified price or guarantee the depreciation rate on the vehicles during established repurchase periods, subject to, among other things, certain vehicle condition, mileage and holding period requirements. Guaranteed depreciation programs guarantee the residual value of the program vehicle upon sale, subject to, among other things, certain vehicles generally provide us with flexibility to increase or reduce the size of our fleet based on market demand. Historically, when we have increased the percentage of program vehicles, the average age of our fleet has decreased, since the average holding period for program vehicles has historically been shorter than that for non-program vehicles.

When a revenue earning vehicle is acquired outside of a vehicle repurchase program, which is the case for the majority of our fleet at December 31, 2024, we estimate the period that we will hold the asset, primarily based on historical measures of the amount of rental activity (e.g., automobile mileage). We also estimate the residual value of the applicable revenue earning vehicles at the expected time of disposal, considering factors such as make, model and options, age, physical condition, mileage, sale location, time of the year, channel disposition (e.g., auction, retail, dealer direct), historical sales experience for similar vehicles, third-party expectations of resale value and market conditions. The vehicle is depreciated using a rate based on these estimates. Depreciation rates are reviewed on a quarterly basis based on management's ongoing assessment of present and estimated future market conditions, their effect on residual values at the expected time of disposal and any changes to the estimated holding period of the vehicle. Differences between actual residual values (i.e., the ultimate sales price) and those estimated in our financial statements result in an adjustment to depreciation upon disposition of the vehicle. Our depreciation of revenue earning vehicles and lease charges also includes costs associated with the disposal of vehicles and rents paid for vehicles leased.

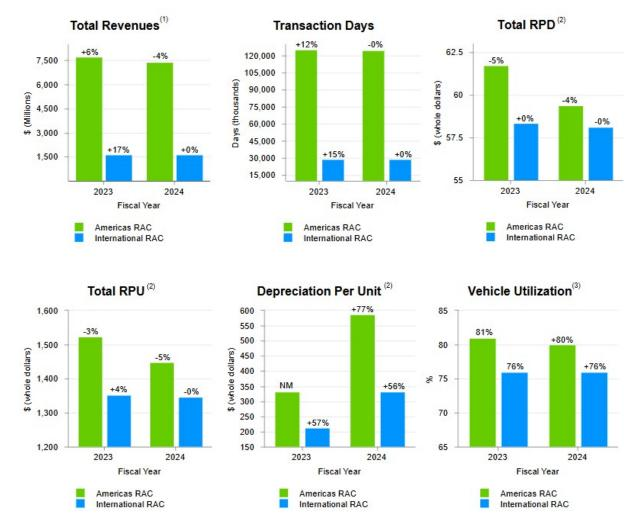
We dispose of our non-program vehicles via auction, dealer direct wholesale channels, direct sales to third parties and retail channels. Nonprogram vehicles disposed of through our retail locations allow us the opportunity for ancillary revenue, such as warranty, financing and title fees. We periodically review and adjust the mix between program and non-program vehicles in our fleet based on contract negotiations and the economic environment pertaining to our industry in an effort to optimize the mix of vehicles. The use of program vehicles reduces the volatility associated with residual value estimation.

#### ITEM 7. MANAGEMENT'S DISCUSSION AND ANALYSIS OF FINANCIAL CONDITION AND RESULTS OF OPERATIONS (Continued)

#### 2024 Operating Overview

As of December 31, 2024, the sale of the EV Disposal Groups was substantially complete. During the year ended December 31, 2024, we incurred incremental depreciation charges, primarily in the first half of 2024, of \$175 million for the write-down on the vehicles in the EV Disposal Groups, of which \$164 million and \$11 million are associated with our Americas RAC and International RAC segments, respectively, and \$48 million for losses incurred on the vehicles sold, primarily in our Americas RAC segment. See Note 5, "Revenue Earning Vehicles" in Part II, Item 8 of this 2024 Annual Report for further details, including the definition of "EV Disposal Groups."

The following charts provide the period-over-period change for several key factors influencing our results for each of the years ended December 31, 2024 and 2023:



(1) Includes impact of foreign currency exchange at average rates.

(2) Results shown are in constant currency as of December 31, 2023.

(3) The percentages shown in this chart reflect Vehicle Utilization versus period-over-period change.

#### ITEM 7. MANAGEMENT'S DISCUSSION AND ANALYSIS OF FINANCIAL CONDITION AND RESULTS OF OPERATIONS (Continued)

For more information on the above, see the discussion of our results on a consolidated basis and by segment that follows herein. In this MD&A, certain amounts in the following tables are denoted in millions. Amounts, such as percentages, are calculated from the underlying numbers in thousands, and as a result, may not agree to the amount when calculated from the tables in millions. Discussions regarding our results of operations, liquidity and capital resources for the year ended December 31, 2024 compared to the year ended December 31, 2023 are included within this MD&A. Discussions of our results of operations, liquidity and capital resources for the year ended December 31, 2023 compared to the year ended December 31, 2022 can be found under Part II, Item 7 of our 2023 Form 10-K, which is available on the SEC's website (www.sec.gov) or indirectly through our website (www.hertz.com).

#### **CONSOLIDATED RESULTS OF OPERATIONS - HERTZ**

|   |    | Percent |    |       |                     |
|---|----|---------|----|-------|---------------------|
| <u>(\$ In millions)</u>   |    | 2024    |    | 2023  | Increase/(Decrease) |
| Total revenues  | \$ | 9,049   | \$ | 9,371 | (3)%                |
| Depreciation of revenue earning vehicles and lease charges, net |    | 3,611   |    | 2,039 | 77                  |
| Direct vehicle and operating expenses                           |    | 5,689   |    | 5,455 | 4                   |
| Non-vehicle depreciation and amortization                       |    | 139     |    | 149   | (6)                 |
| Selling, general and administrative expenses                    |    | 819     |    | 962   | (15)                |
| Interest expense, net:  |    |         |    |       |                     |
| Vehicle   |    | 590     |    | 555   | 6                   |
| Non-vehicle   |    | 369     |    | 238   | 55                  |
| Interest expense, net   |    | 959     |    | 793   | 21                  |
| Other (income) expense, net                                     |    | 4       |    | 12    | (65)                |
| (Gain) from the sale of non-vehicle capital assets              |    | —       |    | (162) | (100)               |
| Bankruptcy-related litigation reserve                           |    | 292     |    | —     | NM                  |
| Long-Lived Assets impairment                                    |    | 1,048   |    | —     | NM                  |
| Income (loss) before income taxes                               |    | (3,512) |    | 123   | NM                  |
| Income tax (provision) benefit                                  |    | 375     |    | 329   | 14                  |
| Net income (loss)   | \$ | (3,137) | \$ | 452   | NM                  |
| Adjusted Corporate EBITDA <sup>(a)</sup>                        | \$ | (1,541) | \$ | 561   | NM                  |

The footnote in the table above is shown in the "Footnotes to the Results of Operations and Selected Operating Data by Segment Tables" section of this MD&A. NM - Not meaningful

#### Year Ended December 31, 2024 Compared with Year Ended December 31, 2023

Total revenues decreased \$322 million in 2024 compared to 2023, of which \$324 million is attributable to our Americas RAC segment, resulting primarily from lower pricing.

Depreciation of revenue earning vehicles and lease charges, net increased \$1.6 billion in 2024 compared to 2023, of which \$1.4 billion is attributable to our Americas RAC segment. Depreciation of revenue earning vehicles and lease charges, net increased due primarily to (i) deterioration in the residual values at the expected time of disposal, (ii) decreased holding periods resulting from the acceleration of our rental fleet rotation and (iii) per unit losses recognized on vehicle dispositions during 2024 compared to per unit gains recognized in 2023.

DOE increased \$234 million in 2024 compared to 2023 with increases of \$144 million and \$91 million in our Americas RAC and International RAC segments, respectively. The increase in DOE was due primarily to increased self-insurance liabilities as a result of adverse experience and case development, increased vehicle in-fleeting costs and a loss recovery in the second quarter of 2023 with no comparable loss recovery in 2024.

### ITEM 7. MANAGEMENT'S DISCUSSION AND ANALYSIS OF FINANCIAL CONDITION AND RESULTS OF OPERATIONS (Continued)

SG&A decreased \$143 million in 2024 compared to 2023 driven primarily by decreases of \$141 million and \$19 million associated with our corporate operations and Americas RAC segment, respectively, partially offset by an increase of \$16 million in our International RAC segment. The decrease in SG&A associated with our corporate operations was due primarily to a non-cash stock-based compensation gain related to forfeitures of former chief executive officer ("CEO") awards in March 2024, decreased third-party spend and reduced non-cash stock-based compensation charges, partially offset by intercompany royalty assessment fees received from our International RAC segment and increased restructuring related costs. SG&A in our Americas RAC segment decreased due primarily to reduced advertising spend, partially offset by increased restructuring related costs and increased personnel costs. SG&A in our International RAC segment increased due primarily to increased restructuring related costs and higher personnel costs, partially offset by lower intercompany royalty assessment fees paid to our corporate operations.

Vehicle interest expense, net increased \$35 million in 2024 compared to 2023 due primarily to higher interest rates and increased debt levels.

Non-vehicle interest expense, net increased \$131 million in 2024 compared to 2023 due primarily to higher debt levels and higher interest rates.

In 2023, we recognized a gain of \$162 million on the sale of certain non-vehicle capital assets in our Americas RAC segment, as disclosed in Note 4, "Divestitures," in Part II, Item 8 of this 2024 Annual Report.

In 2024, we recognized expense of \$292 million in our corporate operations related to an increase to an existing bankruptcy-related litigation reserve, including related interest that continues to accrue during each subsequent reporting period, as disclosed in Note 15, "Contingencies and Off-Balance Sheet Commitments," in Part II, Item 8 of this 2024 Annual Report.

In 2024, we recognized an impairment charge of \$1.0 billion associated with certain long-lived assets in our Americas RAC and International RAC segments. See Note 3, "Long-Lived Assets Impairment," in Part II, Item 8 of this 2024 Annual Report for further details.

For the year ended December 31, 2024, we recorded a tax benefit of \$375 million, which resulted in an effective tax rate of 11%. For the year ended December 31, 2023, we recorded a tax benefit of \$329 million, which resulted in an effective tax rate of (268)%. The change in tax in 2024 compared to 2023 is driven by lower pretax income, increases in valuation allowances in 2024 and lower EV credits generated in 2024.

#### CONSOLIDATED RESULTS OF OPERATIONS - HERTZ GLOBAL

The above discussion for Hertz also applies to Hertz Global.

Hertz Global had income of \$275 million and \$163 million from the change in fair value of Public Warrants that was incremental to Hertz for the years ended December 31, 2024 and 2023, respectively.

### **RESULTS OF OPERATIONS AND SELECTED OPERATING DATA BY SEGMENT**

#### Americas RAC

As of December 31, 2024, our Americas RAC operations had a total of approximately 5,000 company-operated and franchisee locations, comprised of 2,000 airport and 3,000 off airport locations.

### ITEM 7. MANAGEMENT'S DISCUSSION AND ANALYSIS OF FINANCIAL CONDITION AND RESULTS OF OPERATIONS (Continued)

Results of operations and our discussion and analysis for our Americas RAC segment were as follows:

|  | Years Ended December 31, |         |    |         |               |  |  |
|--|--------------------------|---------|----|---------|---------------|--|--|
| (\$ In millions, except as noted)  |                          | 2024    |    | 2023    | 2024 vs. 2023 |  |  |
| Total revenues   | \$                       | 7,398   | \$ | 7,722   | (4)%          |  |  |
| Depreciation of revenue earning vehicles and lease charges, net                | \$                       | 3,198   | \$ | 1,775   | 80            |  |  |
| Direct vehicle and operating expenses  | \$                       | 4,726   | \$ | 4,582   | 3             |  |  |
| Direct vehicle and operating expenses as a percentage of total revenues        |                          | 64 %    |    | 59 %    |               |  |  |
| Non-vehicle depreciation and amortization                                      | \$                       | 109     | \$ | 125     | (13)          |  |  |
| Selling, general and administrative expenses                                   | \$                       | 482     | \$ | 501     | (4)           |  |  |
| Selling, general and administrative expenses as a percentage of total revenues |                          | 7 %     |    | 6 %     |               |  |  |
| Vehicle interest expense   | \$                       | 479     | \$ | 456     | 5             |  |  |
| Long-Lived Assets impairment   | \$                       | 865     | \$ | _       | NM            |  |  |
| Adjusted EBITDA  | \$                       | (1,357) | \$ | 585     | NM            |  |  |
| Transaction Days (in thousands) <sup>(b)</sup>                                 |                          | 124,767 |    | 125,215 | —             |  |  |
| Average Vehicles (in whole units) <sup>(c)</sup>                               |                          | 453,706 |    | 446,219 | 2             |  |  |
| Average Rentable Vehicles (in whole units) <sup>(c)</sup>                      |                          | 426,017 |    | 422,485 | 1             |  |  |
| Vehicle Utilization <sup>(c)</sup>   |                          | 80 %    |    | 81 %    |               |  |  |
| Total RPD (in dollars) <sup>(d)</sup>  | \$                       | 59.38   | \$ | 61.73   | (4)           |  |  |
| Total RPU Per Month (in whole dollars) <sup>(e)</sup>                          | \$                       | 1,449   | \$ | 1,524   | (5)           |  |  |
| Depreciation Per Unit Per Month (in whole dollars) <sup>(f)</sup>              | \$                       | 588     | \$ | 332     | 77            |  |  |
| Percentage of program vehicles as of period end                                |                          | 7 %     |    | 1 %     |               |  |  |

Footnotes to the table above are shown in the "Footnotes to the Results of Operations and Selected Operating Data by Segment Tables" section of this MD&A. NM - Not meaningful

#### Year Ended December 31, 2024 Compared with Year Ended December 31, 2023

Total Americas RAC revenues decreased \$324 million in 2024 compared to 2023 due primarily to lower pricing. Total RPD declined due primarily to lower rates in most customer channels. Transaction Days was generally consistent with 2023. Airport revenues comprised 69% and 68% of total revenues for the segment in 2024 and 2023, respectively.

Depreciation of revenue earning vehicles and lease charges, net for Americas RAC increased \$1.4 billion in 2024 compared to 2023 due primarily to (i) deterioration in residual values at the expected time of disposal, (ii) decreased holding periods resulting in part from the acceleration of our rental fleet rotation and (iii) per unit losses recognized on vehicle dispositions in 2024 compared to per unit gains recognized in 2023.

DOE for Americas RAC increased \$144 million in 2024 compared to 2023 due primarily to increased self-insurance liabilities as a result of adverse experience and case development, a loss recovery in the second quarter of 2023 with no comparable loss recovery in 2024 and increased vehicle in-fleeting costs related to our accelerated fleet rotation in 2024, partially offset by lower personnel costs.

SG&A for Americas RAC decreased \$19 million in 2024 compared to 2023 due primarily to reduced advertising spend, partially offset by increased restructuring related costs and increased personnel costs.

Vehicle interest expense for Americas RAC increased \$23 million in 2024 compared to 2023 due primarily to higher average interest rates resulting primarily from the issuances of new HVF III Series Notes in 2024 and higher

### ITEM 7. MANAGEMENT'S DISCUSSION AND ANALYSIS OF FINANCIAL CONDITION AND RESULTS OF OPERATIONS (Continued)

benchmark rates on the HVF III 2021-A Notes, partially offset by interest rate mix and lower debt levels. Vehicle interest expense in our Americas RAC segment was also impacted by the unwind of certain of its interest rate caps in the first quarter of 2023 resulting in the realization of \$88 million of previously unrealized gains, partially offset by a \$98 million realized gain for which there was no comparable transaction in 2024.

Americas RAC recognized an impairment charge of \$865 million in 2024 associated with certain long-lived assets, of which \$740 million and \$125 million related to its revenue earning vehicles and ROU assets, respectively. See Note 3, "Long-Lived Assets Impairment," in Part II, Item 8 of this 2024 Annual Report for further details.

#### International RAC

As of December 31, 2024, our International RAC operations had approximately 6,200 company-operated and franchisee locations, comprised of 1,500 airport and 4,700 off airport locations in approximately 110 countries and jurisdictions, including Africa, Asia, Australia, Europe, the Middle East and New Zealand.

Doroont

Results of operations and our discussion and analysis for our International RAC segment were as follows:

|  |    | Years Ended | Percent<br>Increase/(Decrease) |               |
|--|----|-------------|--------------------------------|---------------|
| <u>\$ In millions, except as noted)</u>  |    | 2024        | 2023                           | 2024 vs. 2023 |
| Total revenues   | \$ | 1,651       | \$<br>1,649                    | —%            |
| Depreciation of revenue earning vehicles and lease charges, net                | \$ | 413         | \$<br>264                      | 57            |
| Direct vehicle and operating expenses  | \$ | 971         | \$<br>880                      | 10            |
| Direct vehicle and operating expenses as a percentage of total revenues        |    | 59 %        | 53 %                           |               |
| Non-vehicle depreciation and amortization                                      | \$ | 13          | \$<br>11                       | 18            |
| Selling, general and administrative expenses                                   | \$ | 244         | \$<br>227                      | 7             |
| Selling, general and administrative expenses as a percentage of total revenues |    | 15 %        | 14 %                           |               |
| Vehicle interest expense   | \$ | 111         | \$<br>99                       | 12            |
| Long-Lived Assets impairment   | \$ | 183         | \$<br>_                        | NM            |
| Adjusted EBITDA  | \$ | 31          | \$<br>302                      | (90)          |
| Transaction Days (in thousands) <sup>(b)</sup>                                 |    | 29,104      | 28,974                         | —             |
| Average Vehicles (in whole units) <sup>(c)</sup>                               |    | 106,573     | 106,240                        | —             |
| Average Rentable Vehicles (in whole units) <sup>(c)</sup>                      |    | 104,661     | 104,173                        | —             |
| Vehicle Utilization <sup>(c)</sup>   |    | 76 %        | 76 %                           |               |
| Total RPD (in dollars) <sup>(d)</sup>  | \$ | 58.11       | \$<br>58.33                    | —             |
| Total RPU Per Month (in whole dollars) <sup>(e)</sup>                          | \$ | 1,347       | \$<br>1,352                    | —             |
| Depreciation Per Unit Per Month (in whole dollars) <sup>(f)</sup>              | \$ | 331         | \$<br>212                      | 56            |
| Percentage of program vehicles as of period end                                |    | 26 %        | 18 %                           |               |
|  |    |             |                                |               |

Footnotes to the table above are shown in the "Footnotes to the Results of Operations and Selected Operating Data by Segment Tables" section of this MD&A. NM - Not meaningful

#### Year Ended December 31, 2024 Compared with Year Ended December 31, 2023

Total revenues for International RAC in 2024 were comparable to 2023. Transaction Days and Total RPD were each relatively flat in 2024 compared to 2023.

#### ITEM 7. MANAGEMENT'S DISCUSSION AND ANALYSIS OF FINANCIAL CONDITION AND RESULTS OF OPERATIONS (Continued)

Depreciation of revenue earning vehicles and lease charges, net for International RAC increased \$150 million in 2024 compared to 2023 due primarily to (i) per unit losses recognized on vehicle dispositions in 2024 compared to per unit gains recognized in 2023, (ii) deterioration in the residual values at the expected time of disposal and (iii) decreased holding periods resulting in part from the acceleration of our rental fleet rotation.

DOE for International RAC increased \$91 million in 2024 compared to 2023 due primarily to higher personnel costs, increased self-insurance liabilities as a result of adverse experience and case development, increased collision and damage costs and increased vehicle in-fleeting costs.

SG&A for International RAC increased \$16 million in 2024 compared to 2023 due primarily to increased restructuring related costs and higher personnel costs, partially offset by lower intercompany royalty assessment fees paid to our corporate operations.

Vehicle interest expense for International RAC increased \$12 million in 2024 compared to 2023 due primarily to higher debt levels and higher market interest rates.

International RAC recognized an impairment charge of \$183 million in 2024 associated with its revenue earning vehicles. See Note 3, "Long-Lived Assets Impairment," in Part II, Item 8 of this 2024 Annual Report for further details.

#### Footnotes to the Results of Operations and Selected Operating Data by Segment Tables

(a) Adjusted Corporate EBITDA is calculated as net income (loss), adjusted for income taxes; non-vehicle depreciation and amortization; non-vehicle debt interest, net; vehicle debt-related charges; restructuring and restructuring related charges; unrealized (gains) losses from financial instruments; change in fair value of Public Warrants and certain other miscellaneous or non-recurring items. When evaluating our operating performance, investors should not consider Adjusted Corporate EBITDA in isolation of, or as a substitute for, measures of our financial performance determined in accordance with U.S. GAAP. The reconciliations to the most comparable consolidated U.S. GAAP measure are presented below.

| TERIZ | RTZ |
|-------|-----|
|-------|-----|

|   | Years Ended December 31, |         |    |       |  |  |  |  |
|---|--------------------------|---------|----|-------|--|--|--|--|
| <u>(In millions)</u>  |                          | 2024    |    | 2023  |  |  |  |  |
| Net income (loss)   | \$                       | (3,137) | \$ | 452   |  |  |  |  |
| Adjustments:  |                          |         |    |       |  |  |  |  |
| Income tax provision (benefit)                                    |                          | (375)   |    | (329) |  |  |  |  |
| Non-vehicle depreciation and amortization                         |                          | 139     |    | 149   |  |  |  |  |
| Non-vehicle debt interest, net                                    |                          | 375     |    | 238   |  |  |  |  |
| Vehicle debt-related charges <sup>(1)</sup>                       |                          | 45      |    | 42    |  |  |  |  |
| Restructuring and restructuring related charges <sup>(2)</sup>    |                          | 66      |    | 17    |  |  |  |  |
| Unrealized (gains) losses on financial instruments <sup>(3)</sup> |                          | 7       |    | 117   |  |  |  |  |
| Gain on sale of non-vehicle capital assets <sup>(4)</sup>         |                          | —       |    | (162) |  |  |  |  |
| Non-cash stock-based compensation forfeitures <sup>(5)</sup>      |                          | (64)    |    | —     |  |  |  |  |
| Bankruptcy-related litigation reserve <sup>(6)</sup>              |                          | 292     |    | —     |  |  |  |  |
| Long-Lived Assets impairment <sup>(7)</sup>                       |                          | 1,048   |    | —     |  |  |  |  |
| Other items <sup>(8)</sup>  |                          | 63      |    | 37    |  |  |  |  |
| Adjusted Corporate EBITDA   | \$                       | (1,541) | \$ | 561   |  |  |  |  |

### ITEM 7. MANAGEMENT'S DISCUSSION AND ANALYSIS OF FINANCIAL CONDITION AND RESULTS OF OPERATIONS (Continued)

#### HERTZ GLOBAL

|   |    | Years Ended D | December 31, |
|---|----|---------------|--------------|
| ( <u>In millions)</u>   |    | 2024          | 2023         |
| Net income (loss)   | \$ | (2,862)       | \$ 616       |
| Adjustments:  |    |               |              |
| Income tax provision (benefit)                                    |    | (375)         | (330)        |
| Non-vehicle depreciation and amortization                         |    | 139           | 149          |
| Non-vehicle debt interest, net                                    |    | 375           | 238          |
| Vehicle debt-related charges <sup>(1)</sup>                       |    | 45            | 42           |
| Restructuring and restructuring related charges <sup>(2)</sup>    |    | 66            | 17           |
| Unrealized (gains) losses on financial instruments <sup>(3)</sup> |    | 7             | 117          |
| Gain on sale of non-vehicle capital assets <sup>(4)</sup>         |    | _             | (162)        |
| Non-cash stock-based compensation forfeitures <sup>(5)</sup>      |    | (64)          | _            |
| Bankruptcy-related litigation reserve <sup>(6)</sup>              |    | 292           |              |
| Long-Lived Assets impairment <sup>(7)</sup>                       |    | 1,048         | —            |
| Change in fair value of Public Warrants <sup>(9)</sup>            |    | (275)         | (163)        |
| Other items <sup>(8)</sup>  |    | 63            | 37           |
| Adjusted Corporate EBITDA   | \$ | (1,541)       | \$ 561       |

(1) Represents vehicle debt-related charges relating to the amortization of deferred financing costs and debt discounts and premiums.

(2) Represents charges incurred under restructuring actions as defined in U.S. GAAP, excluding impairments and asset write-downs. Also includes restructuring related charges such as incremental costs incurred related to personnel reductions, litigation and closure of underperforming locations.

(3) Represents unrealized (gains) losses on derivative financial instruments. See Note 12, "Financial Instruments," in Part II, Item 8 of this 2024 Annual Report.

(4) Represents the gain on sale of certain non-vehicle capital assets sold in 2023. See Note 4, "Divestitures," in Part II, Item 8 of this 2024 Annual Report.

(5) Represents former CEO awards forfeited in March 2024. See Note 9, "Stock-Based Compensation," in Part II, Item 8 of this 2024 Annual Report.

(6) Represents an increase to an existing bankruptcy-related litigation reserve recorded in September 2024, including interest that continues to accrue during each subsequent reporting period. See Note 15, "Contingencies and Off-Balance Sheet Commitments," in Part II, Item 8 of this 2024 Annual Report.

- (7) Represents impairment charges recognized for certain long-lived assets in the third quarter of 2024. See Note 3, "Long-Lived Assets Impairment," in Part II, Item 8 of this 2024 Annual Report.
- (8) Represents miscellaneous items. For 2024, primarily includes certain IT-related charges, cloud computing costs and certain storm-related vehicle damages, partially offset by a loss recovery settlement and certain litigation settlements. For 2023, primarily includes certain IT-related charges, certain storm-related vehicle damages and certain professional fees and charges related to the settlement of bankruptcy claims, partially offset by a loss recovery settlement.
- (9) Represents the change in fair value during the reporting period for Hertz Global's outstanding Public Warrants, as disclosed in Note 13, "Fair Value Measurements," in Part II, Item 8 of this 2024 Annual Report.
- (b) Transaction Days represents the total number of 24-hour periods, with any partial period counted as one Transaction Day, that vehicles were on rent (the period between when a rental contract is opened and closed) in a given period. Thus, it is possible for a vehicle to attain more than one Transaction Day in a 24-hour period.

#### ITEM 7. MANAGEMENT'S DISCUSSION AND ANALYSIS OF FINANCIAL CONDITION AND RESULTS OF OPERATIONS (Continued)

(c) Vehicle Utilization is calculated by dividing total Transaction Days by Available Car Days. Available Car Days represents Average Rentable Vehicles multiplied by the number of days in a given period. Average Rentable Vehicles excludes vehicles for sale on our retail lots or actively in the process of being sold through other disposition channels and is determined using a simple average of such vehicles at the beginning and end of a given period.

|  | Americas F | RAC                      | International RAC |         |  |  |  |  |
|--|------------|--------------------------|-------------------|---------|--|--|--|--|
|  |            | Years Ended December 31, |                   |         |  |  |  |  |
|  | 2024       | 2023                     | 2024              | 2023    |  |  |  |  |
| Transaction Days (in thousands)            | 124,767    | 125,215                  | 29,104            | 28,974  |  |  |  |  |
| Average Rentable Vehicles (in whole units) | 426,017    | 422,485                  | 104,661           | 104,173 |  |  |  |  |
| Number of days in period (in whole units)  | 366        | 365                      | 366               | 365     |  |  |  |  |
| Available Car Days (in thousands)          | 155,935    | 154,272                  | 38,321            | 38,061  |  |  |  |  |
| Vehicle Utilization                        | 80 %       | 81 %                     | 76 %              | 76 %    |  |  |  |  |

(d) Total RPD is calculated as revenues with all periods adjusted to eliminate the effect of fluctuations in foreign currency exchange rates ("Total Revenues - adjusted for foreign currency"), divided by the total number of Transaction Days. Our management believes eliminating the effect of fluctuations in foreign currency exchange rates is useful in analyzing underlying trends. The calculation of Total RPD is shown below:

|  | Americas RAC                 |    |         |    |        | International RAC |        |  |  |  |
|--|------------------------------|----|---------|----|--------|-------------------|--------|--|--|--|
| (\$ in millions, except as noted)            | <br>Years Ended December 31, |    |         |    |        |                   |        |  |  |  |
|  | 2024                         |    | 2023    |    | 2024   |                   | 2023   |  |  |  |
| Revenues                                     | \$<br>7,398                  | \$ | 7,722   | \$ | 1,651  | \$                | 1,649  |  |  |  |
| Foreign currency adjustment <sup>(1)</sup>   | 11                           |    | 6       |    | 40     |                   | 41     |  |  |  |
| Total Revenues-adjusted for foreign currency | \$<br>7,409                  | \$ | 7,728   | \$ | 1,691  | \$                | 1,690  |  |  |  |
| Transaction Days (in thousands)              | 124,767                      |    | 125,215 |    | 29,104 |                   | 28,974 |  |  |  |
| Total RPD (in dollars)                       | \$<br>59.38                  | \$ | 61.73   | \$ | 58.11  | \$                | 58.33  |  |  |  |

(1) Based on December 31, 2023 foreign currency exchange rates for all periods presented.

(e) Total RPU Per Month is calculated as Total Revenues - adjusted for foreign currency divided by the Average Rentable Vehicles in each period and then divided by the number of months in the period reported.

|  | Americas RAC |    |             |       |          | International RAC |         |  |  |  |
|--|--------------|----|-------------|-------|----------|-------------------|---------|--|--|--|
|  |              |    | Years Ended | Decer | mber 31, |                   |         |  |  |  |
| (\$ in millions, except as noted)            | <br>2024     |    | 2023        |       | 2024     |                   | 2023    |  |  |  |
| Total Revenues-adjusted for foreign currency | \$<br>7,409  | \$ | 7,728       | \$    | 1,691    | \$                | 1,690   |  |  |  |
| Average Rentable Vehicles (in whole units)   | 426,017      |    | 422,485     |       | 104,661  |                   | 104,173 |  |  |  |
| Total revenue per unit (in whole dollars)    | \$<br>17,390 | \$ | 18,292      | \$    | 16,160   | \$                | 16,224  |  |  |  |
| Number of months in period (in whole units)  | 12           |    | 12          |       | 12       |                   | 12      |  |  |  |
| Total RPU Per Month (in whole dollars)       | \$<br>1,449  | \$ | 1,524       | \$    | 1,347    | \$                | 1,352   |  |  |  |

### ITEM 7. MANAGEMENT'S DISCUSSION AND ANALYSIS OF FINANCIAL CONDITION AND RESULTS OF OPERATIONS (Continued)

(f) Depreciation Per Unit Per Month represents the amount of average depreciation expense and lease charges, per vehicle per month and is calculated as depreciation of revenue earning vehicles and lease charges, net, with all periods adjusted to eliminate the effect of fluctuations in foreign currency exchange rates, divided by the Average Vehicles in each period, which is determined using a simple average of the number of vehicles at the beginning and end of a period, and then dividing by the number of months in the period reported. Our management believes eliminating the effect of fluctuations in foreign currency exchange rates is useful in analyzing underlying trends. The calculation of Depreciation Per Unit Per Month is shown below:

|   | Americas RAC             |         |    |         |    | International RAC |    |         |  |
|---|--------------------------|---------|----|---------|----|-------------------|----|---------|--|
|   | Years Ended December 31, |         |    |         |    |                   |    |         |  |
| (\$ in millions, except as noted)   |                          | 2024    |    | 2023    |    | 2024              |    | 2023    |  |
| Depreciation of revenue earning vehicles and lease charges, net <sup>(1)</sup>  | \$                       | 3,198   | \$ | 1,775   | \$ | 413               | \$ | 264     |  |
| Foreign currency adjustment <sup>(2)</sup>  |                          | 5       |    | 2       |    | 10                |    | 7       |  |
| Adjusted depreciation of revenue earning vehicles and lease charges   | \$                       | 3,203   | \$ | 1,777   | \$ | 423               | \$ | 271     |  |
| Average Vehicles (in whole units)   |                          | 453,706 |    | 446,219 |    | 106,573           |    | 106,240 |  |
| Adjusted depreciation of revenue earning vehicles and lease charges divided by<br>Average Vehicles (in whole dollars) | \$                       | 7,060   | \$ | 3,983   | \$ | 3,968             | \$ | 2,548   |  |
| Number of months in period (in whole units)   |                          | 12      |    | 12      |    | 12                |    | 12      |  |
| Depreciation Per Unit Per Month (in whole dollars)  | \$                       | 588     | \$ | 332     | \$ | 331               | \$ | 212     |  |

(1) Reflects four months at post-impairment rates for the year ended December 31, 2024. See Note 3, "Long-Lived Assets Impairment," in Part II, Item 8 of this 2024 Annual Report.

(2) Based on December 31, 2023 foreign currency exchange rates for all periods presented.

### LIQUIDITY AND CAPITAL RESOURCES

Our U.S. and international operations are funded by cash provided by operating activities and by extensive financing arrangements in the U.S. and internationally.

#### Cash and Cash Equivalents

As of December 31, 2024, we had \$591 million of cash and cash equivalents and \$541 million of restricted cash and cash equivalents. As of December 31, 2024, \$288 million of cash and cash equivalents and \$168 million of restricted cash and cash equivalents were held by our subsidiaries outside of the U.S. We continue to assert non-permanent reinvestment of foreign earnings that give rise to excess cash, provided such cash can be remitted in a tax efficient manner.

We believe that cash and cash equivalents generated by our operations and cash received on the disposal of vehicles, together with amounts available under various liquidity facilities and refinancing options available to us in the capital markets, will be sufficient to fund our operating activities and obligations for the next twelve months and for the foreseeable future thereafter.

#### Cash Flows - Hertz

As of December 31, 2024 and 2023, Hertz had cash and cash equivalents of \$591 million and \$764 million, respectively, and restricted cash and cash equivalents of \$541 million and \$442 million, respectively. The following

### ITEM 7. MANAGEMENT'S DISCUSSION AND ANALYSIS OF FINANCIAL CONDITION AND RESULTS OF OPERATIONS (Continued)

table summarizes the net change in cash and cash equivalents and restricted cash and cash equivalents for the periods shown:

|  | Years Ended December 31, |         |           | 2024 vs. 2023 |    |           |
|--|--------------------------|---------|-----------|---------------|----|-----------|
| <u>(In millions)</u>   | 2024 2023                |         | 2024 2023 |               |    | \$ Change |
| Cash provided by (used in):  |                          |         |           |               |    |           |
| Operating activities   | \$                       | 2,226   | \$        | 2,471         | \$ | (245)     |
| Investing activities   |                          | (2,929) |           | (4,024)       |    | 1,095     |
| Financing activities   |                          | 655     |           | 1,316         |    | (661)     |
| Effect of exchange rate changes  |                          | (26)    |           | 25            |    | (51)      |
| Net change in cash and cash equivalents and restricted cash and cash equivalents | \$                       | (74)    | \$        | (212)         | \$ | 138       |

### Year Ended December 31, 2024 Compared with Year Ended December 31, 2023

In 2024, cash flows from operating activities decreased \$245 million period over period due primarily to a \$1.1 billion change in net income, as adjusted for non-cash and non-operating items, inclusive of a \$1.0 billion Long-Lived Assets impairment recognized in the third quarter of 2024, partially offset by an \$856 million change in working capital accounts. Cash flows from working capital accounts increased due primarily to an increase to an existing bankruptcy-related litigation reserve recorded in the third quarter of 2024, an increase in self-insurance liabilities as a result of adverse experience and case development, a decrease in non-vehicle receivables due to timing, an increase in accrued interest resulting from our First Lien Senior Notes and Exchangeable Notes issued in June 2024, and lower value added tax receivables.

Our primary investing activities relate to the acquisition and disposal of revenue earning vehicles. During 2024, there was a \$1.1 billion decrease in the cash used in investing activities period over period due primarily to a \$1.2 billion decrease in revenue earning vehicle expenditures, net, partially offset by \$168 million of net proceeds received in 2023 from the sale of certain non-vehicle capital assets as disclosed in Note 4, "Divestitures," in Part II, Item 8 of this 2024 Annual Report. The decrease in revenue earning vehicle expenditures, net is resulting primarily from our accelerated fleet rotation initiatives that began in the second half of 2024, which resulted in higher vehicle dispositions of primarily older vehicles, partially offset by increased vehicle acquisitions.

Net financing cash inflows were \$655 million in the 2024 compared to \$1.3 billion in 2023. The \$661 million decrease in cash inflows is due primarily to a decrease of \$2.2 billion in net proceeds from vehicle debt as a result of less issuances in 2024 versus 2023. Cash flows from financing activities were also impacted by a \$1.2 billion increase in net proceeds from non-vehicle debt resulting from issuances of the First Lien Senior Notes and the Exchangeable Notes in 2024, along with outstanding borrowings on the First Lien RCF in 2024. A reduction in dividends paid to Hertz Holdings of \$314 million in 2024, which were primarily used for share repurchases in 2023, further increased cash inflows during 2024.

### ITEM 7. MANAGEMENT'S DISCUSSION AND ANALYSIS OF FINANCIAL CONDITION AND RESULTS OF OPERATIONS (Continued)

#### Cash Flows - Hertz Global

As of December 31, 2024 and 2023, Hertz Global had cash and cash equivalents of \$592 million and \$764 million, respectively, and restricted cash and cash equivalents of \$541 million and \$442 million, respectively. The following table summarizes the net change in cash and cash equivalents and restricted cash and cash equivalents for Hertz Global for the periods shown:

|  |      | Years Ended December 31, |      |         |           | 2024 vs. 2023 |  |
|--|------|--------------------------|------|---------|-----------|---------------|--|
| <u>(In millions)</u>   | 2024 |                          | 2023 |         | \$ Change |               |  |
| Cash provided by (used in):  |      |                          |      |         |           |               |  |
| Operating activities   | \$   | 2,224                    | \$   | 2,474   | \$        | (250)         |  |
| Investing activities   |      | (2,929)                  |      | (4,024) |           | 1,095         |  |
| Financing activities   |      | 658                      |      | 1,313   |           | (655)         |  |
| Effect of exchange rate changes  |      | (26)                     |      | 25      |           | (51)          |  |
| Net change in cash and cash equivalents and restricted cash and cash equivalents | \$   | (73)                     | \$   | (212)   | \$        | 139           |  |

Fluctuations in operating, investing and financing cash flows from period to period were due to the same factors as those disclosed for Hertz above, with the exception of any cash inflows or outflows related to the issuance or repurchase of our common stock and the exercise of Public Warrants. See Note 17, "Equity and Earnings (Loss) Per Common Share – Hertz Global," and Note 18, "Public Warrants – Hertz Global," in Part II, Item 8 of this 2024 Annual Report.

#### Share Repurchase Programs for Common Stock

In June 2022, Hertz Global's independent Audit Committee recommended, and its Board approved, the 2022 Share Repurchase Program that authorized additional repurchases of up to an incremental \$2.0 billion worth of shares of Hertz Global's outstanding common stock. The 2022 Share Repurchase Program, announced on June 15, 2022, has no expiration date, does not obligate Hertz Global to acquire any particular amount of common stock and can be discontinued at any time. However, during the effective period of Amendment No. 8, as disclosed in Note 7, "Debt," in Part II, Item 8 of this 2024 Annual Report, the repurchase of Hertz Global's common stock is not permitted between April 16, 2024 through April 1, 2025. As of December 31, 2024, \$874 million remains available under the 2022 Share Repurchase Program.

During the year ended December 31, 2023, a total of 19,381,160 shares of Hertz Global's common stock were repurchased in open-market transactions at an average share price of \$15.01 for an aggregate purchase price of \$291 million, excluding applicable excise tax. Since inception of the 2022 Share Repurchase Program a total of 66,684,169 shares of Hertz Global's common stock have been repurchased in open-market transactions at an average share price of \$16.88 for an aggregate purchase price of \$1.1 billion, excluding applicable excise tax. There were no share repurchases during the year ended December 31, 2024.

Common shares repurchased are included in treasury stock in the accompanying Hertz Global consolidated balance sheets as of December 31, 2024 and 2023 in Part II, Item 8 of this 2024 Annual Report.

Subsequent to the expiration of Amendment No. 8, any future share repurchases will be made at the discretion of management through a variety of methods, such as open-market transactions (including pre-set trading plans pursuant to Rule 10b5-1 under the Exchange Act), privately negotiated transactions, accelerated share repurchases and other transactions in accordance with applicable securities laws. There can be no assurance as to the timing or number of any share repurchases.

### ITEM 7. MANAGEMENT'S DISCUSSION AND ANALYSIS OF FINANCIAL CONDITION AND RESULTS OF OPERATIONS (Continued)

#### **Public Warrants**

In connection with the issuance of the Exchangeable Notes in June 2024, as disclosed in Note 7, "Debt," in Part II, Item 8 of this 2024 Annual Report, an anti-dilution provision in the agreement governing the Public Warrants required that the exercise price and warrant number be adjusted. This resulted in the exercise price of the Public Warrants decreasing from \$13.80 to \$13.61, effective upon the issuance of the Exchangeable Notes on June 28, 2024. Effective concurrently with the change in exercise price, the number of shares of Hertz Global common stock to which a holder of a Public Warrant is entitled upon exercise of a Public Warrant increased from one share to 1.0140 shares.

During the year ended December 31, 2024, approximately 12,500 Public Warrants were exercised, of which 8,000 were cashless exercises, 1,300 were exercised for \$13.61 per share and 3,200 were exercised for \$13.80 per share. As of December 31, 2023, approximately 49,000 Public Warrants were exercised, of which 31,000 were cashless exercises and 18,000 were exercised for \$13.80 per share. As of December 31, 2024, approximately 6,300,000 Public Warrants have been exercised since their original issuance in June 2021. The outstanding warrants are exercisable through June 30, 2051. As of December 31, 2024, the exercise price is \$13.61.

#### Debt Financing

See Note 7, "Debt," in Part II, Item 8 of this 2024 Annual Report for information on our outstanding debt obligations and our borrowing capacity and availability under our revolving credit facilities as of December 31, 2024.

Cash paid for interest on vehicle debt during 2024 compared to 2023 was \$511 million and \$469 million, respectively. The \$42 million increase in cash paid for vehicle debt interest is due primarily to higher debt levels. Cash paid for interest on non-vehicle debt during 2024 compared to 2023 was \$287 million and \$252 million, respectively. The \$35 million increase in cash paid for non-vehicle debt interest is due primarily to higher debt levels. Cash paid for non-vehicle debt interest is due primarily to higher debt levels increase in cash paid for non-vehicle debt interest is due primarily to higher debt levels and higher outstanding borrowings on the First Lien RCF.

A substantial portion of our liquidity requirements arise from servicing our indebtedness, funding our operations, including purchases of revenue earning vehicles, and funding non-vehicle capital expenditures. We expect to maintain heightened levels of indebtedness into 2025 as we continue the acceleration of our fleet refresh. For a discussion of the risks associated with our high leverage, see Item 1A, "Risk Factors" in this 2024 Annual Report.

Our available corporate liquidity, which excludes unused commitments under our vehicle debt, was as follows:

| <u>(In millions)</u>                  | As of Dec | ember 31, 2024 | As of December 31, 2023 |       |  |
|---------------------------------------|-----------|----------------|-------------------------|-------|--|
| Cash and cash equivalents             | \$        | 591            | \$                      | 764   |  |
| Availability under the First Lien RCF |           | 1,251          |                         | 1,266 |  |
| Corporate liquidity                   | \$        | 1,842          | \$                      | 2,030 |  |

#### Non-vehicle Debt

Approximately \$18 million of our outstanding non-vehicle debt is scheduled to mature during the twelve months following the issuance of this 2024 Annual Report. We have reviewed our debt facilities for non-vehicle debt and determined that it is probable that we will be able, and have the intent, to refinance these facilities at such times as we determine appropriate prior to maturity.

Significant financing activities during the year ended December 31, 2024 for our non-vehicle debt are below.

#### First Lien Credit Agreement

In April 2024, Amendment No. 8 became effective and required a First Lien Ratio of less than or equal to 5.0x in the second and third quarters of 2024 and 4.75x in the fourth quarter of 2024 and the first quarter of 2025. Amendment

# ITEM 7. MANAGEMENT'S DISCUSSION AND ANALYSIS OF FINANCIAL CONDITION AND RESULTS OF OPERATIONS (Continued)

No. 8 also contained a minimum liquidity covenant of \$400 million for each month ending in the second and third quarters of 2024 and \$500 million for each month ending in the fourth quarter of 2024 and the first quarter of 2025. Liquidity as defined in the First Lien Credit Agreement may be materially different than corporate liquidity presented above. Amendment No. 8 also adds certain limitations on Restricted Payments and Permitted Investments (each as defined in the First Lien Credit Agreement). Under the terms of Amendment No. 8, the increased First Lien Ratio, minimum liquidity covenant, and limitations on Restricted Payments and Permitted Investments will sunset on the first day of the second quarter of 2025.

In July 2024, consistent with obligations arising from the issuance of the First Lien Senior Notes and the Exchangeable Notes, as disclosed below, Hertz Holdings entered into a parent guarantee agreement with the administrative agent for the First Lien Credit Agreement. Prior to the issuance of each of the First Lien Senior Notes and the Exchangeable Notes, Hertz Holdings did not guarantee the obligations under the First Lien Credit Agreement.

#### First Lien Senior Notes

In June 2024, Hertz issued \$750 million in aggregate principal amount of First Lien Senior Notes, which are guaranteed by Hertz Holdings, Rental Car Intermediate Holdings, LLC and each of Hertz's direct and indirect U.S. subsidiaries that are guarantors under the First Lien Credit Agreement. The First Lien Senior Notes bear interest payable semi-annually in arrears on January 15 and July 15 of each year, beginning in January 2025. The First Lien Senior Notes mature in July 2029. Proceeds from the issuance of the First Lien Senior Notes were used to pay down a portion of the outstanding borrowings of the First Lien RCF.

In December 2024, Hertz issued an additional \$500 million in aggregate principal amount of First Lien Senior Notes. The additional First Lien Senior Notes are the same class and series as, and otherwise identical to, the First Lien Senior Notes issued in June 2024, as discussed above. Proceeds from the issuance of the additional First Lien Senior Notes were used to pay certain fees and expenses associated with amendments to the indentures governing the First Lien Senior Notes and the Exchangeable Notes, with the remaining proceeds used to pay down a portion of the outstanding borrowings of the First Lien RCF.

#### Exchangeable Notes

In June 2024, Hertz issued \$250 million in aggregate principal amount of the Exchangeable Notes, which are guaranteed by Hertz Holdings, Rental Car Intermediate Holdings, LLC and each of Hertz's direct and indirect U.S. subsidiaries that are guarantors under the First Lien Credit Agreement. The Exchangeable Notes bear PIK interest payable semi-annually in arrears on July 15 and January 15 of each year, beginning in January 2025. The Exchangeable Notes mature in July 2029 (the "Maturity Date"), unless repurchased, redeemed or exchanged (the "Exchange Feature"), in accordance with their terms prior to the Maturity Date.

Prior to April 15, 2029, the Exchangeable Notes will be exchangeable only upon satisfaction of certain conditions and during certain periods. Thereafter, the Exchangeable Notes will be exchangeable at any time until the close of business on the second scheduled trading day immediately preceding the Maturity Date. The Exchangeable Notes will be exchangeable by holders into shares of Hertz Global common stock, cash or a combination of common stock and cash, at our election, at an initial exchange rate of 150.9388 shares per \$1,000 principal amount of Exchangeable Notes, corresponding to an initial exchange price of \$6.6252 per share, subject to adjustment upon the occurrence of certain events. Proceeds from the issuance of the Exchangeable Notes were used to pay down a portion of the outstanding borrowings of the First Lien RCF.

We may redeem the Exchangeable Notes on or after July 20, 2027 and on or prior to the 31st scheduled trading day immediately preceding the Maturity Date, if the last reported sale price per share of Hertz Global common stock has been at least 250% of the exchange price for the Exchangeable Notes for certain specified periods. We may redeem all (but not part) of the Exchangeable Notes at a cash redemption price equal to the initial principal amount of the Exchangeable Notes to be redeemed plus PIK interest on such Exchangeable Notes for each interest

# ITEM 7. MANAGEMENT'S DISCUSSION AND ANALYSIS OF FINANCIAL CONDITION AND RESULTS OF OPERATIONS (Continued)

payment date occurring on or prior to the redemption date plus accrued and unpaid PIK interest on such Exchangeable Notes to, but not including, the redemption date.

At the time of issuance, certain investors affiliated with CK Amarillo LP ("CK Amarillo"), which is an affiliate of Hertz Holdings, purchased approximately \$44 million of the Exchangeable Notes. In addition, in December 2024, Hertz paid certain investors affiliated with CK Amarillo approximately \$1 million in consent fees in exchange for such investors tendering their consents, in a consent solicitation of holders of the Exchangeable Notes, to amend certain provisions of the indenture governing the Exchangeable Notes. See Note 16, "Related Party Transactions," in Part II, Item 8 of this 2024 Annual Report for further details.

Upon issuance, we bifurcated the Exchange Feature from the Exchangeable Notes for accounting purposes utilizing applicable guidance. As a result, we recognized a debt discount of \$68 million within non-vehicle debt, representing the initial fair value of the Exchange Feature. As of December 31, 2024, the fair value of the Exchange Feature was \$61 million. See Note 13, "Fair Value Measurements," in Part II, Item 8 of this 2024 Annual Report for further details.

The net carrying amount of the Exchangeable Notes consists of the following:

| <u>(In millions)</u>   | Decemb | er 31, 2024 |
|--|--------|-------------|
| Principal  | \$     | 250         |
| Unamortized debt discount and debt issuance costs <sup>(1)</sup> |        | (71)        |
| Net carrying amount  | \$     | 179         |

(1) The debt discount is amortized to non-vehicle interest expense over the term of the Exchangeable Notes using the effective interest method.

We recognized interest expense associated with the Exchangeable Notes as follows below for the year ended December 31, 2024. There was no interest expense recognized for the year ending December 31, 2023.

|  |    | <sup>-</sup> Ended<br>mber 31, |
|--|----|--------------------------------|
| <u>(In millions)</u>   | 2  | .024                           |
| Contractual interest expense                                 | \$ | 10                             |
| Amortization of debt discount and debt issuance costs        |    | 4                              |
| (Gain) loss on fair value of Exchange Feature <sup>(1)</sup> |    | (7)                            |
| Total  | \$ | 7                              |

(1) Refer also to Note 13, "Fair Value Measurements," in Part II, Item 8 of this 2024 Annual Report.

#### Letters of Credit

As of December 31, 2024, there were outstanding standby letters of credit totaling \$835 million comprised primarily of \$574 million issued under the First Lien RCF and \$245 million issued under the Term C Loan. As of December 31, 2024, no capacity remained to issue additional letters of credit under the Term C Loan. Such letters of credit have been issued primarily to provide credit enhancement for our asset-backed securitization facilities and to support our insurance programs, as well as to support our vehicle rental concessions and leaseholds. As of December 31, 2024, none of the issued letters of credit have been drawn upon.

# ITEM 7. MANAGEMENT'S DISCUSSION AND ANALYSIS OF FINANCIAL CONDITION AND RESULTS OF OPERATIONS (Continued)

#### Vehicle Debt

Significant financing activities during the year ended December 31, 2024 for our vehicle debt were as follows:

# Americas RAC

Approximately \$1.5 billion of the outstanding vehicle debt in our Americas RAC segment is scheduled to mature during the twelve months following the issuance of this 2024 Annual Report. We have reviewed our debt facilities and determined that it is probable that we will be able, and have the intent, to refinance these facilities at such times as we determine appropriate prior to maturity.

#### HVF III U.S. Vehicle Variable Funding Notes

In April 2024, HVF III amended the HVF III Series 2021-A Notes to extend the maturity of the Class A Notes to April 2026.

In May 2024, HVF III amended the HVF III Series 2021-A Notes to reduce the Tesla concentration limit.

#### HVF III U.S. Vehicle Medium Term Notes

In July 2024, HVF III issued the Series 2024-1 Notes (Class A, Class B, Class C and Class D) and Series 2024-2 Notes (Class A, Class B, Class C and Class D) each in aggregate principal amounts of \$375 million with maturity dates of January 2028 and January 2030, respectively.

#### International RAC

Approximately \$86 million of the outstanding vehicle debt in our International RAC segment is scheduled to mature during the twelve months following the issuance of this 2024 Annual Report. We have reviewed our debt facilities and determined that it is probable that we will be able, and have the intent, to refinance these facilities at such times as we determine appropriate prior to maturity.

#### European ABS

In April 2024, the European ABS was amended to increase the aggregate maximum borrowings from €1.2 billion to €1.3 billion.

In June 2024, the European ABS was amended to (i) incorporate the Belgium fleet within the European ABS financing structure and (ii) make certain other administrative amendments and revisions for the incorporation of the Belgian fleet. The aggregate maximum borrowings available under the European ABS remain unchanged after giving effect to the aforementioned amendments and revisions.

# Australian Securitization

In July 2024, the Australian Securitization was amended to extend the maturity date to June 2026.

#### New Zealand RCF

In September 2024, the New Zealand RCF was amended to extend the maturity date to August 2026.

# U.K. Financing Facility

In July 2024, the U.K. Financing Facility was amended to increase aggregate maximum borrowings from £135 million to £170 million and to extend the maturity date to May 2025.

# ITEM 7. MANAGEMENT'S DISCUSSION AND ANALYSIS OF FINANCIAL CONDITION AND RESULTS OF OPERATIONS (Continued)

# U.K. ABS

In December 2024, Hertz Fleet Financing UK Limited ("HFF"), a special purpose orphan entity, entered into the U.K. ABS, which provides for aggregate maximum borrowings of £145 million and matures in December 2026. The U.K. ABS is intended to be the primary vehicle financing facility for the Company's vehicle rental fleet in the U.K., in which the lenders under the U.K. ABS are granted a security interest in the owned rental vehicles used in the Company's vehicle rental operations in the U.K. and certain contractual rights related to such vehicles. As of December 31, 2024, the U.K. ABS has not been funded and no capacity is available. As of January 31, 2025, the U.K. ABS has committed capacity of £145 million.

#### Covenants

The First Lien Credit Agreement requires us to comply with the following financial covenant: the First Lien Ratio, which requires a ratio of less than or equal to 3.0x in the first and last quarters of the calendar year and 3.5x in the second and third quarters of the calendar year. Amendment No. 8 temporarily increases the First Lien Ratio and contains a minimum liquidity covenant for each fiscal quarter beginning in the second quarter of 2024 and sunsets on the first day of the second quarter of 2025, as discussed above. As of December 31, 2024, we were in compliance with the First Lien Ratio, as temporarily amended.

Additionally, the First Lien Credit Agreement, the First Lien Senior Notes, the Exchangeable Notes, the Senior Notes Due 2026 and the Senior Notes Due 2029 (collectively, the "Corporate Indebtedness") contain customary affirmative covenants including, among other things, the delivery of quarterly and annual financial statements and/or compliance certificates, and covenants related to conduct of business, maintenance of property and insurance, compliance with environmental laws and, where applicable, the granting of security interests for the benefit of the secured parties under the applicable agreements on after-acquired real property, fixtures and future subsidiaries.

The terms of our Corporate Indebtedness contain covenants limiting the ability of Hertz and its restricted subsidiaries to: incur or guarantee additional indebtedness; incur or guarantee secured indebtedness; pay dividends or distributions on, or redeem or repurchase, Hertz Global capital stock; make certain investments or other restricted payments; sell certain assets; transfer intellectual property to unrestricted subsidiaries; merge, consolidate or sell all or substantially all of its assets; and create restrictions on the ability of Hertz's restricted subsidiaries to pay dividends or other amounts to Hertz. As per the terms of the Corporate Indebtedness, these covenants are subject to a number of important and significant limitations, qualifications and exceptions.

As of December 31, 2024, we were in compliance with all covenants under the terms of agreements governing the respective Corporate Indebtedness.

#### Vehicle Financing Risks

Our program vehicles are subject to repurchase by vehicle manufacturers under contractual repurchase or guaranteed depreciation programs. Under these programs, vehicle manufacturers agree to repurchase vehicles at a specified price or guarantee the depreciation rate on the vehicles during a specified time period, typically subject to certain vehicle condition and mileage requirements. We use values derived from this specified price or guaranteed depreciation rate to calculate financing capacity under certain asset-backed and asset-based financing arrangements.

In the event of a bankruptcy of a vehicle manufacturer, our liquidity could be impacted by several factors including reductions in fleet residual values and the risk that we would be unable to collect outstanding receivables due to us from such bankrupt manufacturer. In addition, the program vehicles manufactured by any such company would need to be removed from our financing facilities or re-designated as non-program vehicles, which would require us to furnish additional credit enhancement associated with these program vehicles.

Substantially all of our revenue earning vehicles and certain related assets are owned by special purpose entities or are encumbered in favor of the lenders under the various credit facilities, other secured financings and asset-

# ITEM 7. MANAGEMENT'S DISCUSSION AND ANALYSIS OF FINANCIAL CONDITION AND RESULTS OF OPERATIONS (Continued)

backed securities programs. None of the value of such assets (including the assets owned by Hertz Vehicle Financing III LLC, TCL Funding LP and each of the domestic and international subsidiaries that pledge vehicle and vehicle related assets as part of our securitization programs) will be available to satisfy the claims of non-vehicle secured or unsecured creditors unless the vehicle related secured creditors under the securitization programs are paid in full.

We rely significantly on asset-backed and asset-based financing arrangements to purchase vehicles for our U.S. and international vehicle rental fleets. For further information concerning our asset-backed financing programs and our indebtedness, see Note 7, "Debt," in Part II, Item 8 of this 2024 Annual Report. For a discussion of the risks associated with our reliance on asset-backed and asset-based financing and the significant amount of indebtedness, see Item 1A, "Risk Factors" in this 2024 Annual Report.

# Capital Expenditures

#### **Revenue Earning Vehicles Expenditures and Disposals**

The table below sets forth our revenue earning vehicles expenditures and related disposal proceeds for the annual periods shown.

| <u>Cash inflow (cash outflow)</u> |                             | Reven | ue Earning Vehicles  |  |
|-----------------------------------|-----------------------------|-------|----------------------|--|
| <u>(In millions)</u>              | <br>Capital<br>Expenditures |       | Disposal<br>Proceeds | Net Capital Proceeds<br>(Expenditures) |
| 2024                              | \$<br>(10,524)              | \$    | 7,678                | \$<br>(2,846)                          |
| 2023                              | (9,514)                     |       | 5,498                | (4,016)                                |

The table below sets forth expenditures for revenue earning vehicles, net of disposal proceeds, by segment.

| <u>Cash inflow (cash outflow)</u> | Years Ended December 31, |         |    |         |    | 2024 vs | s. 2023  |
|-----------------------------------|--------------------------|---------|----|---------|----|---------|----------|
| <u>(\$ in millions)</u>           |                          | 2024    |    | 2023    |    | ange    | % Change |
| Americas RAC                      | \$                       | (2,766) | \$ | (3,412) | \$ | 646     | (19)     |
| International RAC                 |                          | (80)    |    | (604)   |    | 524     | (87)     |
| Total                             | \$                       | (2,846) | \$ | (4,016) | \$ | 1,170   | (29)     |

#### Year Ended December 31, 2024 Compared with Year Ended December 31, 2023

Revenue earning vehicle expenditures increased \$1.0 billion, or 11%, in 2024 compared to 2023, primarily in our Americas RAC segment, resulting from increased vehicle acquisitions resulting in part from our accelerated fleet rotation in 2024. Proceeds from disposal of revenue earning vehicles increased \$2.2 billion, or 40%, in 2024 compared to 2023, primarily in our Americas RAC segment, resulting from increased vehicle disposals in 2024.

#### Non-Vehicle Capital Asset Expenditures and Disposals

The table below sets forth our non-vehicle capital asset expenditures, and related disposal proceeds from non-vehicle capital assets disposed of or to be disposed of for the annual periods shown.

| Cash inflow (cash outflow) | <br>Non-Vehicle Capital Assets |                      |     |    |                             |  |
|----------------------------|--------------------------------|----------------------|-----|----|-----------------------------|--|
| <u>(In millions)</u>       | Capital<br>enditures           | Disposal<br>Proceeds |     |    | Net Capital<br>Expenditures |  |
| 2024                       | \$<br>(105)                    | \$                   | 23  | \$ | (82)                        |  |
| 2023                       | (188)                          |                      | 181 |    | (7)                         |  |

# ITEM 7. MANAGEMENT'S DISCUSSION AND ANALYSIS OF FINANCIAL CONDITION AND RESULTS OF OPERATIONS (Continued)

The table below sets forth non-vehicle capital asset expenditures, net of disposal proceeds, by segment.

| Cash inflow (cash outflow) | Years Ended December 31, |      |    |      |    | 2024 vs. 2023 |          |  |
|----------------------------|--------------------------|------|----|------|----|---------------|----------|--|
| <u>(\$ in millions)</u>    |                          | 2024 |    | 2023 | _  | \$ Change     | % Change |  |
| Americas RAC               | \$                       | (60) | \$ | 52   | \$ | (112)         | NM       |  |
| International RAC          |                          | (13) |    | (19) |    | 6             | (32)     |  |
| Corporate                  |                          | (9)  |    | (40) |    | 31            | NM       |  |
| Total                      | \$                       | (82) | \$ | (7)  | \$ | (75)          | NM       |  |

NM - Not meaningful

#### Year Ended December 31, 2024 Compared with Year Ended December 31, 2023

In 2024, proceeds for non-vehicle capital assets decreased by \$158 million compared to 2023, primarily in our Americas RAC segment, resulting from the sale of certain non-vehicle capital assets in 2023 as disclosed in Note 4, "Divestitures," in Part II, Item 8 of this 2024 Annual Report. In 2024, expenditures for non-vehicle capital assets decreased by \$83 million compared to 2023, primarily in our Americas RAC segment and corporate operations, driven in part by reduced location refurbishment spend and a non-recurring capital outlay for certain non-vehicle prepaids in 2023.

#### **CONTRACTUAL AND OTHER OBLIGATIONS**

The following table details our material cash requirements for our contractual and other obligations as of December 31, 2024:

|   |       |        | Payments Due by Period |       |              |        |             |       |    |            |
|---|-------|--------|------------------------|-------|--------------|--------|-------------|-------|----|------------|
| <u>(In millions)</u>                            | Total |        | 2025                   |       | 2026 to 2027 |        | 7 2028 to 2 |       |    | After 2029 |
| Vehicles:                                       |       |        |                        |       |              |        |             |       |    |            |
| Debt obligation                                 | \$    | 11,280 | \$                     | 1,697 | \$           | 8,321  | \$          | 1,199 | \$ | 63         |
| Interest on debt <sup>(1)</sup>                 |       | 982    |                        | 496   |              | 397    |             | 89    |    | _          |
| Non-Vehicle:                                    |       |        |                        |       |              |        |             |       |    |            |
| Debt obligation                                 |       | 5,170  |                        | 18    |              | 711    |             | 4,441 |    |            |
| Interest on debt <sup>(1)</sup>                 |       | 1,731  |                        | 430   |              | 764    |             | 537   |    | _          |
| Minimum fixed obligations for operating leases  |       | 3,419  |                        | 561   |              | 847    |             | 581   |    | 1,430      |
| Commitments to purchase vehicles <sup>(2)</sup> |       | 6,586  |                        | 6,586 |              | _      |             | _     |    |            |
| Purchase obligations and other <sup>(3)</sup>   |       | 314    |                        | 119   |              | 149    |             | 15    |    | 31         |
| Total   | \$    | 29,482 | \$                     | 9,907 | \$           | 11,189 | \$          | 6,862 | \$ | 1,524      |

(1) Amounts represent the estimated commitment fees and interest payments based on the principal amounts, minimum non-cancelable maturity dates and interest rates on the debt as of December 31, 2024. See Note 7, "Debt," in Part II, Item 8 of this 2024 Annual Report for further details.

(2) Represents fleet purchases where contracts have been signed or are pending with committed orders under the terms of such agreements. We expect purchases under these agreements will be financed primarily through the issuance of vehicle debt. These purchases are subject to vehicle manufacturers satisfying their performance commitments under such agreements.

(3) Represents agreements to purchase goods or services that are legally binding on us and that specify all significant terms, including fixed or minimum quantities; fixed, minimum or variable price provisions; and the approximate timing of the transaction, as well as liabilities for uncertain tax positions and other liabilities, and excludes any obligations to employees. Only the minimum non-cancelable portion of purchase agreements and related cancellation penalties are included as obligations. In the case of contracts that state minimum quantities of goods or services, amounts reflect only the stipulated minimums; all other contracts reflect estimated amounts. Purchase obligations include \$31 million representing our tax liability for uncertain tax positions and related net accrued interest and penalties.

The table excludes pension benefit obligations as disclosed in Note 8, "Employee Retirement Benefits," in Part II, Item 8 of this 2024 Annual Report.

# ITEM 7. MANAGEMENT'S DISCUSSION AND ANALYSIS OF FINANCIAL CONDITION AND RESULTS OF OPERATIONS (Continued)

#### **OFF-BALANCE SHEET COMMITMENTS AND ARRANGEMENTS**

# Indemnification Obligations

In the ordinary course of business, we execute contracts involving indemnification obligations customary in the relevant industry and indemnifications specific to a transaction such as the sale of a business. These indemnification obligations might include claims relating to the following: environmental matters; intellectual property rights; governmental regulations and employment-related matters; customer, supplier and other commercial contractual relationships and financial matters. Performance under these indemnification obligations would generally be triggered by a breach of terms of the contract or by a third-party claim. We regularly evaluate the probability of having to incur costs associated with these indemnification obligations and have accrued for expected losses that are probable and estimable.

#### **Environmental**

We have indemnified various parties for the costs associated with remediating numerous hazardous substance storage, recycling or disposal sites in many states and, in some instances, for natural resource damages. The amount of any such expenses or related natural resource damages for which we may be held responsible could be substantial. The probable expenses that we expect to incur for such matters have been accrued, and those expenses are reflected in our consolidated financial statements within accrued liabilities. Amounts accrued represent the estimated cost to study potential environmental issues at sites deemed to require investigation or clean-up activities, and the estimated cost to implement remediation actions, including on-going maintenance, as required. Initial cost estimates are based on historical experience at similar sites and are refined over time on the basis of in-depth studies of the sites. For many sites, the remediation costs and other damages for which we ultimately may be responsible cannot be reasonably estimated because of uncertainties with respect to factors such as our connection to the site, the materials there, the involvement of other potentially responsible parties, the application of laws and other standards or regulations, site conditions, and the nature and scope of investigations, studies, and remediation to be undertaken (including the technologies to be required and the extent, duration, and success of remediation).

# **EMPLOYEE RETIREMENT BENEFITS**

# Pension

We sponsor defined benefit pension plans worldwide. Pension obligations give rise to expenses that are dependent on assumptions discussed in Note 8, "Employee Retirement Benefits," in Part II, Item 8 of this 2024 Annual Report.

Our 2024 worldwide net periodic pension expense included in the accompanying consolidated statement of operations for the year ended December 31, 2024 was \$9 million compared to \$11 million in 2023 resulting in part from decreased interest costs.

The funded status (i.e., the dollar amount by which the projected benefit obligations exceeded the market value of pension plan assets) of the Hertz Retirement Plan, as defined in Note 8, "Employee Retirement Benefits," in Part II, Item 8 of this 2024 Annual Report, increased in December 31, 2024 compared with December 31, 2023 due primarily to actuarial gains resulting from increased discount rates and an increase in plan settlements. We contributed \$9 million to the Hertz Retirement Plan during 2024, and we do not anticipate contributing to the Hertz Retirement Plan during 2025. For the international plans, we anticipate contributing approximately \$3 million during 2025. The level of 2025 and future contributions will vary and is dependent on a number of factors including investment returns, interest rate fluctuations, plan demographics, funding regulations and the results of the final actuarial valuation.

# ITEM 7. MANAGEMENT'S DISCUSSION AND ANALYSIS OF FINANCIAL CONDITION AND RESULTS OF OPERATIONS (Continued)

# **CRITICAL ACCOUNTING POLICIES AND ESTIMATES**

Our discussion and analysis of financial condition and results of operations are based upon our consolidated financial statements, which have been prepared in accordance with accounting principles generally accepted in the U.S. The preparation of the consolidated financial statements requires management to make estimates and judgments that affect the reported amounts in our consolidated financial statements and accompanying notes.

The following accounting policies involve a higher degree of judgment and complexity in their application, unless otherwise noted below, and therefore, represent the critical accounting policies used in the preparation of our consolidated financial statements. If different assumptions or conditions were to prevail, the results could be materially different from our reported results. For additional discussion of our critical accounting policies, see Note 2, "Significant Accounting Policies," in Part II, Item 8 of this 2024 Annual Report.

#### Revenue Earning Vehicles

Our principal assets are revenue earning vehicles, which represented approximately 55% of our total assets as of December 31, 2024. Revenue earning vehicles consist of vehicles utilized in our vehicle rental operations. For the year ended December 31, 2024, 14% of the vehicles purchased for our combined U.S. and International vehicle rental fleets were vehicles purchased under repurchase or guaranteed depreciation programs with vehicle manufacturers, or program vehicles.

For program vehicles, the manufacturers agree to repurchase vehicles at a specified price or guarantee the depreciation rate on the vehicles during established repurchase periods, subject to, among other things, certain vehicle condition, mileage and holding period requirements. Vehicle repurchase programs guarantee on an aggregate basis the residual value of the program vehicle upon sale according to certain parameters which include the holding period, mileage and condition of the vehicles. Since the contractual arrangement reduces or eliminates estimation uncertainty, we do not consider the depreciation of program vehicles to be part of our critical accounting policies or estimates.

For all other vehicles, depreciation is recorded over the estimated holding period based on projected residual values at the time of disposal. Generally, when revenue earning vehicles are acquired outside of a vehicle repurchase program (i.e., non-program vehicles), we estimate the period that we will hold the asset, primarily based on historical measures of the amount of rental activity (e.g., automobile mileage) and the targeted age of vehicles at the time of disposal. We also estimate the residual value of the applicable revenue earning vehicles at the expected time of disposal, which is affected by many factors including make, model and options, age, physical condition, mileage, sale location and time of the year. Market conditions for used vehicle sales can also be affected by external factors such as the economy, natural disasters, fuel prices, new and used vehicle supply levels, and incentives offered by manufacturers of new vehicles. Depreciation rates are reviewed on a quarterly basis based on management's ongoing assessment of present and projected future market conditions, their effect on residual values at the expected time of disposal and the estimated holding periods, which may result in periodic adjustments to the depreciation rates recognized in the period of change and future periods. Upon disposal of revenue earning vehicles, any difference between the net proceeds received and the net book value results in a gain or loss and is recorded as an adjustment to depreciation of revenue earning vehicles and lease charges in the accompanying statements of operations.

Changes in projected residual values or holding periods could cause a material change in our estimates of non-program depreciation expense.

#### Long-Lived Assets

Our long-lived assets consist primarily of revenue earning vehicles, ROU assets and property and equipment. We make estimates about the expected economic lives, projected residual values and the potential for impairment. We amortize long-lived assets using the straight-line method over the estimated economic lives. Long-lived assets are

# ITEM 7. MANAGEMENT'S DISCUSSION AND ANALYSIS OF FINANCIAL CONDITION AND RESULTS OF OPERATIONS (Continued)

reviewed for impairment whenever events or changes in circumstances indicate that the carrying value of such assets may not be recoverable. Factors which could be indicators of impairment include, but are not limited to, (i) significant decrease in market prices of the assets, (ii) current period operating or cash flow losses or a projection or forecast that demonstrates continuing losses and (iii) significant changes in the estimated useful lives. Determination of recoverability is based on an estimate of undiscounted future cash flows resulting from the use of the asset and its eventual disposition. Measurement of an impairment loss for long-lived assets that management expects to hold and use is based on the estimated fair value of the asset. Long-lived assets to be disposed of are reported at the lower of carrying value or estimated fair value less costs to sell.

During the third quarter of 2024, at the conclusion of our historical peak rental season, there was a reduction in the cash flow projections in our Americas RAC and International RAC segments, indicating that the carrying values of their long-lived assets may not be recoverable. The reduction was largely attributed to the acceleration of the rental fleet rotation in our segments, where shortening the useful life reduced the potential future cash flows expected to be earned from the fleet. Operating cash flow projections also deteriorated from delayed timing of operating cost improvements and longer timeframes associated with revenue maximization initiatives. As a result, we tested the recoverability of our long-lived assets in our Americas RAC and International RAC segments and determined that an impairment existed, which resulted in recognition of a total impairment charge of \$1.0 billion, of which \$923 million and \$125 million were associated with our revenue earning vehicles and ROU assets, respectively.

Further changes in market conditions or the performance of our long-lived assets could result in an additional impairment charge. See Note 3, "Long-Lived Assets Impairment," in Part II, Item 8 of this 2024 Annual Report for additional information.

# Self-insured Liabilities

Self-insured liabilities on our consolidated balance sheets primarily include public liability, property damage and liability insurance supplement. These represent an estimate for both reported accident claims not yet paid, and claims incurred but not yet reported and are recorded on an undiscounted basis. Reserve requirements are based on actuarially determined estimates using historical claims experience. The adequacy of the liability is monitored quarterly based on evolving accident claim history. If our estimates change or if actual results differ from these assumptions, the amount of the recorded liability is adjusted to reflect these results. During the year ended December 31, 2024, we experienced increased self-insurance liabilities as a result of adverse experience and case development.

# Recoverability of Goodwill and Indefinite-lived Intangible Assets

On an annual basis as of October 1, and at interim periods when circumstances require as a result of a triggering event, as defined by Accounting Standards Codification ("ASC") 350 – *Intangibles, Goodwill and Other* ("ASC 350"), we test the recoverability of our goodwill and indefinite-lived intangible assets by performing an impairment analysis. An impairment is deemed to exist if the carrying value of goodwill or indefinite-lived intangible assets exceed their fair value as determined using Level 3 inputs, as described in Part II, Item 8 of this 2024 Annual Report, under the U.S. GAAP fair value hierarchy. The reviews of fair value involve judgment and estimates, including projected revenues, projected cash flows, long-term growth rates, royalty rates and discount rates.

For goodwill, we determine the fair value using an income approach based on the discounted cash flows of each reporting unit. A reporting unit is an operating segment or a business one level below that operating segment (the component level) if discrete financial information is prepared and regularly reviewed by segment management. Components are aggregated into a single reporting unit when they have similar economic characteristics. We have two reporting units (operating segments): Americas Rental Car and International Rental Car. Key assumptions used in the discounted cash flow valuation model include discount rates, growth rates, cash flow projections, tax rates and terminal value rates. Discount rates are determined based on the reporting unit's weighted average cost of capital ("WACC"). The WACC used in the discounted cash flow model methodology is calculated based upon the fair value of our debt and share price with a debt-to-equity ratio comparable to the vehicle rental car industry as well specific risk factors for each reporting unit. The discount rate utilized for each reporting unit is indicative of the return

# ITEM 7. MANAGEMENT'S DISCUSSION AND ANALYSIS OF FINANCIAL CONDITION AND RESULTS OF OPERATIONS (Continued)

an investor would expect to receive for investing in such a business. Our cash flow projections represent management's most recent planning assumptions, which are based on a combination of industry outlooks, views on general economic conditions, our expected pricing plans and expected future savings. Terminal value rates are determined using a common methodology of capturing the present value of perpetual cash flow estimates beyond the last projected period assuming a constant WACC and long-term growth rates.

Our indefinite-lived intangible assets primarily consist of the Hertz and Dollar Thrifty tradenames. For tradenames, we determine the fair value using a relief-from-royalty income approach, which utilizes our revenue projections for each asset along with assumptions for royalty rates, tax rates and the WACC.

A significant decline in either projected revenues, projected cash flows or an increase in discount rates, such as the WACC, used to determine fair value could result in an impairment charge. Deterioration in the global economic conditions in the travel industry and the supply chain constraints affecting new vehicle production, our cash flows and our ability to obtain future financing to maintain our fleet or the weighted average cost of capital assumptions may result in an impairment charges in market events or conditions and the resulting impact to our assumptions about future projected cash flows, projected revenues and the weighted average cost of capital. If our expectations of the operating results, both in magnitude or timing, do not materialize, or if our weighted average cost of capital increases, we may be required to record goodwill and indefinite-lived intangible asset impairment charges, which could be material.

#### Income Taxes

Our income tax expense, deferred tax assets and liabilities, and liabilities for unrecognized tax benefits reflect management's best estimate of current and future taxes to be paid. We are subject to income taxes in the U.S. and numerous foreign jurisdictions. Significant judgments and estimates are required in the determination of the consolidated income tax expense.

We record net deferred tax assets to the extent we believe these assets will more likely than not be realized. In evaluating our ability to recover our deferred tax assets in the jurisdiction from which they arise, we consider all available positive and negative evidence, including scheduled reversals of deferred tax liabilities, projected future taxable income, tax-planning strategies, and results of recent operations. The assumptions about future taxable income require the use of significant judgment and are consistent with the plans and estimates we are using to manage the underlying businesses.

The calculation of our tax liabilities involves dealing with uncertainties in the application of complex tax laws and regulations in a multitude of jurisdictions across our global operations. ASC 740 states that a tax benefit from an uncertain tax position may be recognized when it is more likely than not that the position will be sustained upon examination, including resolutions of any related appeals or litigation processes, on the basis of the technical merits.

We record unrecognized tax benefits as liabilities in accordance with ASC 740 and adjust these liabilities in the period in which the uncertain tax position is effectively settled, the statute of limitations expires for the relevant taxing authority to examine the tax position or when new information becomes available. Because of the complexity of some of these uncertainties, the ultimate resolution may result in a payment or a loss of a tax attribute or deduction that is materially different from our current estimate of the unrecognized tax benefits. These differences will be reflected as increases or decreases to income tax expense in the period in which the change in judgement occurs.

# Recent Accounting Pronouncements

For a discussion of recent accounting pronouncements, see Note 2, "Significant Accounting Policies—Recently Issued Accounting Pronouncements," in Part II, Item 8 of this 2024 Annual Report.

# ITEM 7A. QUANTITATIVE AND QUALITATIVE DISCLOSURES ABOUT MARKET RISK

#### **RISK MANAGEMENT**

For a discussion of additional risks arising from our operations, including vehicle liability, general liability and property damage insurable risks, see "Item 1—Business—Insurance and Risk Management" included in this 2024 Annual Report.

#### MARKET RISKS

We are exposed to a variety of market risks, including the effects of changes in interest rates (including credit spreads), foreign currency exchange rates and fluctuations in fuel prices. We manage our exposure to these market risks through our regular operating and financing activities and, when deemed appropriate, through the use of derivative financial instruments. Derivative financial instruments are viewed as risk management tools and have not been used for speculative or trading purposes. Although the instruments utilized involve varying degrees of credit, market and interest risk, we contract with multiple counterparties to mitigate concentrations of risk and the counterparties to the agreements are expected to perform fully under the terms of the agreements. We monitor counterparty credit risk, including lenders, on a regular basis, but cannot be certain that all risks will be discerned or that our risk management policies and procedures will always be effective.

#### Interest Rate Risk

We have a significant amount of indebtedness with a mix of fixed and variable rates of interest. Floating rate debt carries interest based generally on Secured Overnight Financing Rate ("SOFR"), Euro inter-bank offer rate ("EURIBOR") or their equivalents for local currencies or bank conduit commercial paper rates plus an applicable margin. Increase in interest rates could therefore significantly increase the associated interest payments that we are required to make on this debt. See Note 7, "Debt," in Part II, Item 8 of this 2024 Annual Report.

We have assessed our exposure to changes in interest rates by analyzing the sensitivity to our operating results assuming various changes in market interest rates. Assuming a hypothetical increase of one percentage point in interest rates on our debt portfolio, cash equivalents and investments as of December 31, 2024, our pre-tax operating results would decrease by an estimated \$59 million over a twelve-month period.

From time to time, we enter into interest rate swap and/or interest rate cap agreements to manage interest rate risk and our mix of fixed and floating rate debt. See Note 12, "Financial Instruments," in Part II, Item 8 of this 2024 Annual Report.

# Foreign Currency Exchange Rate Risk

We have exposure to foreign currency exchange rate fluctuations worldwide and primarily with respect to the Euro, Canadian dollar, Australian dollar and British pound resulting from intercompany transactions and other cross currency obligations. We do not hedge our operating results against currency movement as they are primarily translational in nature. Assuming a hypothetical change of one percentage point to the foreign currency exchange rates on our intercompany loan balance as of December 31, 2024, our pre-tax operating results would increase (decrease) by approximately \$4 million. Additionally, each one percentage point change in foreign currency movements is estimated to impact our Adjusted Corporate EBITDA by an estimated \$1 million over a twelve-month period.

We manage our foreign currency exchange risk primarily by incurring, to the extent practicable, operating and financing expenses in the local currency in the countries in which we operate. We may also purchase foreign currency exchange rate derivative financial instruments to manage exposure to fluctuations in foreign currency exchanges rates. See Note 12, "Financial Instruments," in Part II, Item 8 of this 2024 Annual Report.

# ITEM 7A. QUANTITATIVE AND QUALITATIVE DISCLOSURES ABOUT MARKET RISK (Continued)

# Fuel Risks

We purchase unleaded gasoline and diesel fuel at prevailing market rates. We are subject to price exposure related to the fluctuations in the price of fuel. We anticipate that fuel risk will remain a market risk for the foreseeable future. We have determined that a 10% hypothetical change in the price of fuel will not have a material impact on our operating results.

# Inflationary Risks

The increased cost of vehicles, higher staffing costs and increased interest expenses are the primary inflationary factors affecting us. Many of our other operating expenses are also expected to fluctuate in connection with inflation, such as health care costs, vehicle fueling prices and electric charging costs. Management does not expect that the effect of inflation on our overall operating costs will be greater for us than for our competitors.

# ITEM 8. FINANCIAL STATEMENTS AND SUPPLEMENTARY DATA

|                     | Index  |                        |
|---------------------|--|------------------------|
|                     |  | Page                   |
| Hertz Global H      | oldings, Inc. and Subsidiaries   |                        |
|                     | dependent Registered Public Accounting Firm (PCAOB ID: 42)   | <u>76</u>              |
| Consolidated        | Balance Sheets as of December 31, 2024 and December 31, 2023   | <u>84</u>              |
|                     | Statements of Operations for Years Ended December 31, 2024, 2023 and 2022                                | <u>85</u><br><u>86</u> |
|                     | 1 Statements of Comprehensive Income (Loss) for Years Ended December 31, 2024, 2023 and 2022             |                        |
| Consolidated        | Statements of Changes in Stockholders' Equity for Years Ended December 31, 2024, 2023 and 2022           | <u>87</u>              |
| Consolidated        | d Statements of Cash Flows for Years Ended December 31, 2024, 2023 and 2022                              | <u>88</u>              |
| The Hertz Cor       | poration and Subsidiaries  |                        |
| Reports of Ir       | ndependent Registered Public Accounting Firm (PCAOB ID: 42)  | <u>80</u>              |
| Consolidated        | Balance Sheets as of December 31, 2024 and December 31, 2023   | <u>90</u>              |
|                     | Statements of Operations for Years Ended December 31, 2024, 2023 and 2022                                | <u>91</u><br><u>92</u> |
| Consolidated        | Statements of Comprehensive Income (Loss) for Years Ended December 31, 2024, 2023 and 2022               | <u>92</u>              |
| Consolidated        | Statements of Changes in Stockholder's Equity (Deficit) for Years Ended December 31, 2024, 2023 and 2022 | <u>93</u>              |
| <b>Consolidated</b> | d Statements of Cash Flows for Years Ended December 31, 2024, 2023 and 2022                              | <u>94</u>              |
| Notes to the C      | onsolidated Financial Statements   |                        |
| Note 1              | Background   | <u>96</u>              |
| Note 2              | Significant Accounting Policies  | <u>96</u>              |
| Note 3              | Long-Lived Assets Impairment   | <u>103</u>             |
| Note 4              | <u>Divestitures</u>  | <u>103</u>             |
| Note 5              | Revenue Earning Vehicles   | <u>104</u>             |
| Note 6              | Goodwill and Intangible Assets, Net  | <u>104</u>             |
| Note 7              | <u>Debt</u>  | <u>107</u>             |
| Note 8              | Employee Retirement Benefits   | <u>115</u>             |
| Note 9              | Stock-Based Compensation   | <u>121</u>             |
| <u>Note 10</u>      | Leases   | <u>124</u>             |
| <u>Note 11</u>      | Income Tax (Provision) Benefit   | <u>126</u>             |
| <u>Note 12</u>      | Financial Instruments  | <u>130</u>             |
| <u>Note 13</u>      | Fair Value Measurements  | <u>132</u>             |
| <u>Note 14</u>      | Accumulated Other Comprehensive Income (Loss)  | <u>135</u>             |
| <u>Note 15</u>      | Contingencies and Off-Balance Sheet Commitments  | <u>135</u>             |
| <u>Note 16</u>      | Related Party Transactions   | <u>139</u>             |
| <u>Note 17</u>      | <u>Equity and Earnings (Loss) Per Common Share – Hertz Global</u>  | <u>139</u>             |
| Note 18             | Public Warrants - Hertz Global   | <u>141</u>             |
| Note 19             | Segment Information  | <u>142</u>             |
| Schedule I          |  |                        |
| <b>Condensed</b>    | Financial Information of Registrant Hertz Global Holdings, Inc.  | 148                    |
| Schedule II         |  | <u>140</u>             |
|                     | d Qualifying Accounts  | 152                    |
|                     | a addinying rooodina   | <u>102</u>             |

# HERTZ GLOBAL HOLDINGS, INC. AND SUBSIDIARIES

#### Report of Independent Registered Public Accounting Firm

To the Stockholders and the Board of Directors of Hertz Global Holdings, Inc.

#### **Opinion on the Financial Statements**

We have audited the accompanying consolidated balance sheets of Hertz Global Holdings, Inc. and subsidiaries (the Company) as of December 31, 2024 and 2023, the related consolidated statements of operations, comprehensive income (loss), changes in stockholders' equity and cash flows for each of the three years in the period ended December 31, 2024, and the related notes and financial statement schedules listed in the Index at Item 15(a) (collectively referred to as the "consolidated financial statements"). In our opinion, the consolidated financial statements present fairly, in all material respects, the financial position of the Company at December 31, 2024 and 2023, and the results of its operations and its cash flows for each of the three years in the period ended December 31, 2024, in conformity with U.S. generally accepted accounting principles.

We also have audited, in accordance with the standards of the Public Company Accounting Oversight Board (United States) (PCAOB), the Company's internal control over financial reporting as of December 31, 2024, based on criteria established in Internal Control—Integrated Framework issued by the Committee of Sponsoring Organizations of the Treadway Commission (2013 framework), and our report dated February 18, 2025 expressed an unqualified opinion thereon.

#### **Basis for Opinion**

These financial statements are the responsibility of the Company's management. Our responsibility is to express an opinion on the Company's financial statements based on our audits. We are a public accounting firm registered with the PCAOB and are required to be independent with respect to the Company in accordance with the U.S. federal securities laws and the applicable rules and regulations of the Securities and Exchange Commission and the PCAOB.

We conducted our audits in accordance with the standards of the PCAOB. Those standards require that we plan and perform the audit to obtain reasonable assurance about whether the financial statements are free of material misstatement, whether due to error or fraud. Our audits included performing procedures to assess the risks of material misstatement of the financial statements, whether due to error or fraud, and performing procedures that respond to those risks. Such procedures included examining, on a test basis, evidence regarding the amounts and disclosures in the financial statements. Our audits also included evaluating the accounting principles used and significant estimates made by management, as well as evaluating the overall presentation of the financial statements. We believe that our audits provide a reasonable basis for our opinion.

#### **Critical Audit Matters**

The critical audit matters communicated below are matters arising from the current period audit of the financial statements that were communicated or required to be communicated to the audit committee and that: (1) relate to accounts or disclosures that are material to the financial statements and (2) involved our especially challenging, subjective or complex judgments. The communication of critical audit matters does not alter in any way our opinion on the consolidated financial statements, taken as a whole, and we are not, by communicating the critical audit matters below, providing separate opinions on the critical audit matters or on the accounts or disclosures to which they relate.

# Calculation of Non-Program Depreciation on Revenue Earning Vehicles in the Americas Rental Car ("RAC") Segment

Description of the Matter For the year ended December 31, 2024, total depreciation of revenue earning vehicles and lease charges, net in the Americas RAC segment was \$3,198 million. As discussed in Note 2 to the consolidated financial statements, depreciation rates are reviewed on a quarterly basis based on management's ongoing assessment of present and estimated future market conditions, the effect of these conditions on residual values at the expected time of disposal and the estimated holding period for revenue earning vehicles. The Company's revenue earning vehicles are comprised of vehicles that are subject to and are not subject to vehicle repurchase programs ("program vehicles" and "non-program vehicles," respectively). For program vehicles, the manufacturers guarantee the depreciation rate during established repurchase or auction periods, versus non-program vehicles where the Company estimates the period that the Company will hold the asset and the residual value of the vehicle at the expected time of disposal.

Auditing the Company's calculation of depreciation for non-program vehicles related to the Americas RAC segment was complex due to the significant estimation uncertainty and management's judgment to determine the estimated residual values at the expected time of disposal. The significant estimation uncertainty was primarily due to management's assumptions related to market conditions and their effect on estimated residual values. Additionally, auditing the calculation of depreciation was challenging due to the volume of data inputs utilized in management's calculation and their assessment of significant assumptions, including historical sales data and estimated residual values from multiple sources, including third-party sources, at varying levels of disaggregation.

How We Addressed the Matter in Our Audit We obtained an understanding, evaluated the design and tested the operating effectiveness of internal controls over the Company's measurement of depreciation expense for non-program vehicles related to the Americas RAC segment. For example, we tested controls over management's quarterly review of the depreciation rates, which included their procedures to validate the completeness and accuracy of the data used in the calculation and their assessment of significant assumptions, specifically the estimated residual values of non-program vehicles at the expected disposition related to the Americas RAC segment.

To test the depreciation calculation for non-program vehicles, our audit procedures included, among others, testing the completeness and accuracy of the underlying data by comparing historical sales data and vehicle information used in the calculation or in the assessment of significant assumptions to external sources and the Company's records. We evaluated reasonableness of the residual value estimates made by management through reviewing third-party data, the Company's vehicle sales history, subsequent vehicle sales, and inquiries of management. We considered potential contrary evidence associated with the significant assumptions and judgments made by management related to its residual value estimates based on our review of third-party industry information.

# Valuation of Self-insured Liabilities – Public Liability, Property Damage, and Liability Insurance Supplement related to the Americas Rental Car ("RAC") operations

Description of the Matter As disclosed in Notes 2 and 15 to the consolidated financial statements, the Company's self-insured liabilities primarily include public liability, property damage, and liability insurance supplement. The Company records liabilities for these matters based on actuarially determined estimates using historical claims experience. The liabilities include estimates for both reported accident claims not yet paid and claims incurred but not yet reported and are recorded on an undiscounted basis. The estimated self-insured liabilities as of December 31, 2024 were \$491 million related to the Americas RAC operations. The adequacy of the liabilities is monitored quarterly based on accident claim history. If the Company's estimates change or if actual results differ, the amount of the recorded liabilities are adjusted to reflect these results.

Auditing the public liability, property damage, and liability insurance supplement components of the self-insured liabilities reserves related to the Americas RAC operations is complex and required the involvement of our actuarial specialists due to the complexity in the evaluation of the ultimate losses using actuarial methods.



#### HERTZ GLOBAL HOLDINGS, INC. AND SUBSIDIARIES

#### How We Addressed the Matter in Our Audit

We obtained an understanding, evaluated the design and tested the operating effectiveness of internal controls over the Company's public liability, property damage, and liability insurance supplement self-insured liabilities estimation process related to the Americas RAC operations. For example, we tested controls over management's review of the methods and the assumptions that are used in these self-insured liabilities calculations and the completeness and accuracy of the data underlying these self-insured liabilities.

To test the valuation of the public liability, property damage, and liability insurance supplement self-insured liabilities reserves related to the Americas RAC operations, we performed audit procedures that included, among others, involving our internal actuarial specialists to assist us in developing an independent range and evaluating the methods used by management and the reasonableness of the assumptions used. We compared the Company's reserve to estimates of the liability developed by our actuarial specialists based on the underlying claims data and independently selected assumptions.

/s/ Ernst & Young LLP

We have served as the Company's auditor since 2019.

Tampa, Florida February 18, 2025

# HERTZ GLOBAL HOLDINGS, INC. AND SUBSIDIARIES

#### **Report of Independent Registered Public Accounting Firm**

To the Stockholders and the Board of Directors of Hertz Global Holdings, Inc.

# **Opinion on Internal Control Over Financial Reporting**

We have audited Hertz Global Holdings, Inc. and subsidiaries' internal control over financial reporting as of December 31, 2024, based on criteria established in Internal Control—Integrated Framework issued by the Committee of Sponsoring Organizations of the Treadway Commission (2013 framework) (the COSO criteria). In our opinion, Hertz Global Holdings, Inc. and subsidiaries (the Company) maintained, in all material respects, effective internal control over financial reporting as of December 31, 2024, based on the COSO criteria.

We also have audited, in accordance with the standards of the Public Company Accounting Oversight Board (United States) (PCAOB), the consolidated balance sheets of the Company as of December 31, 2024 and 2023, the related consolidated statements of operations, comprehensive income (loss), changes in stockholders' equity and cash flows for each of the three years in the period ended December 31, 2024, and the related notes and financial statement schedules listed in the Index at Item 15(a) and our report dated February 18, 2025 expressed an unqualified opinion thereon.

#### **Basis for Opinion**

The Company's management is responsible for maintaining effective internal control over financial reporting and for its assessment of the effectiveness of internal control over financial reporting included in the accompanying Management's Report on Internal Control over Financial Reporting. Our responsibility is to express an opinion on the Company's internal control over financial reporting based on our audit. We are a public accounting firm registered with the PCAOB and are required to be independent with respect to the Company in accordance with the U.S. federal securities laws and the applicable rules and regulations of the Securities and Exchange Commission and the PCAOB.

We conducted our audit in accordance with the standards of the PCAOB. Those standards require that we plan and perform the audit to obtain reasonable assurance about whether effective internal control over financial reporting was maintained in all material respects.

Our audit included obtaining an understanding of internal control over financial reporting, assessing the risk that a material weakness exists, testing and evaluating the design and operating effectiveness of internal control based on the assessed risk, and performing such other procedures as we considered necessary in the circumstances. We believe that our audit provides a reasonable basis for our opinion.

#### Definition and Limitations of Internal Control Over Financial Reporting

A company's internal control over financial reporting is a process designed to provide reasonable assurance regarding the reliability of financial reporting and the preparation of financial statements for external purposes in accordance with generally accepted accounting principles. A company's internal control over financial reporting includes those policies and procedures that (1) pertain to the maintenance of records that, in reasonable detail, accurately and fairly reflect the transactions and dispositions of the assets of the company; (2) provide reasonable assurance that transactions are recorded as necessary to permit preparation of financial statements in accordance with generally accepted accounting principles, and that receipts and expenditures of the company are being made only in accordance with authorizations of management and directors of the company; and (3) provide reasonable assurance regarding prevention or timely detection of unauthorized acquisition, use, or disposition of the company's assets that could have a material effect on the financial statements.

Because of its inherent limitations, internal control over financial reporting may not prevent or detect misstatements. Also, projections of any evaluation of effectiveness to future periods are subject to the risk that controls may become inadequate because of changes in conditions, or that the degree of compliance with the policies or procedures may deteriorate.

/s/ Ernst & Young LLP

Tampa, Florida February 18, 2025

# THE HERTZ CORPORATION AND SUBSIDIARIES

#### **Report of Independent Registered Public Accounting Firm**

To the Stockholder and the Board of Directors of The Hertz Corporation

#### **Opinion on the Financial Statements**

We have audited the accompanying consolidated balance sheets of The Hertz Corporation and subsidiaries (the Company) as of December 31, 2024 and 2023, the related consolidated statements of operations, comprehensive income (loss), changes in stockholder's equity (deficit) and cash flows for each of the three years in the period ended December 31, 2024, and the related notes and financial statement schedule listed in the Index at Item 15(a) (collectively referred to as the "consolidated financial statements"). In our opinion, the consolidated financial statements present fairly, in all material respects, the financial position of the Company at December 31, 2024 and 2023, and the results of its operations and its cash flows for each of the three years in the period ended December 31, 2024, in conformity with U.S. generally accepted accounting principles.

We also have audited, in accordance with the standards of the Public Company Accounting Oversight Board (United States) (PCAOB), the Company's internal control over financial reporting as of December 31, 2024, based on criteria established in Internal Control—Integrated Framework issued by the Committee of Sponsoring Organizations of the Treadway Commission (2013 framework), and our report dated February 18, 2025 expressed an unqualified opinion thereon.

#### Basis for Opinion

These financial statements are the responsibility of the Company's management. Our responsibility is to express an opinion on the Company's financial statements based on our audits. We are a public accounting firm registered with the PCAOB and are required to be independent with respect to the Company in accordance with the U.S. federal securities laws and the applicable rules and regulations of the Securities and Exchange Commission and the PCAOB.

We conducted our audits in accordance with the standards of the PCAOB. Those standards require that we plan and perform the audit to obtain reasonable assurance about whether the financial statements are free of material misstatement, whether due to error or fraud. Our audits included performing procedures to assess the risks of material misstatement of the financial statements, whether due to error or fraud, and performing procedures that respond to those risks. Such procedures included examining, on a test basis, evidence regarding the amounts and disclosures in the financial statements. Our audits also included evaluating the accounting principles used and significant estimates made by management, as well as evaluating the overall presentation of the financial statements. We believe that our audits provide a reasonable basis for our opinion.

#### **Critical Audit Matters**

The critical audit matters communicated below are matters arising from the current period audit of the financial statements that were communicated or required to be communicated to the audit committee and that: (1) relate to accounts or disclosures that are material to the financial statements and (2) involved our especially challenging, subjective or complex judgments. The communication of critical audit matters does not alter in any way our opinion on the consolidated financial statements, taken as a whole, and we are not, by communicating the critical audit matters below, providing separate opinions on the critical audit matters or on the accounts or disclosures to which they relate.

| Calculation of Non-Program | Depreciation | on | Revenue | Earning | Vehicles | in | the | Americas | Rental | Car | ("RAC") |
|----------------------------|--------------|----|---------|---------|----------|----|-----|----------|--------|-----|---------|
| Segment                    |              |    |         |         |          |    |     |          |        |     |         |

Description of the Matter For the year ended December 31, 2024, total depreciation of revenue earning vehicles and lease charges, net in the Americas RAC segment was \$3,198 million. As discussed in Note 2 to the consolidated financial statements, depreciation rates are reviewed on a quarterly basis based on management's ongoing assessment of present and estimated future market conditions, the effect of these conditions on residual values at the expected time of disposal and the estimated holding period for revenue earning vehicles. The Company's revenue earning vehicles are comprised of vehicles that are subject to and are not subject to vehicle repurchase programs ("program vehicles" and "non-program vehicles," respectively). For program vehicles, the manufacturers guarantee the depreciation rate during established repurchase or auction periods, versus non-program vehicles where the Company estimates the period that the Company will hold the asset and the residual value of the vehicle at the expected time of disposal.

Auditing the Company's calculation of depreciation for non-program vehicles related to the Americas RAC segment was complex due to the significant estimation uncertainty and management's judgment to determine the estimated residual values at the expected time of disposal. The significant estimation uncertainty was primarily due to management's assumptions related to market conditions and their effect on estimated residual values. Additionally, auditing the calculation of depreciation was challenging due to the volume of data inputs utilized in management's calculation and their assessment of significant assumptions, including historical sales data and estimated residual values from multiple sources, including third-party sources, at varying levels of disaggregation.

How We Addressed We obtained an understanding, evaluated the design and tested the operating effectiveness of internal controls over the Company's measurement of depreciation expense for non-program vehicles related to the Americas RAC segment. For example, we tested controls over management's quarterly review of the depreciation rates, which included their procedures to validate the completeness and accuracy of the data used in the calculation and their assessment of significant assumptions, specifically the estimated residual values of non-program vehicles at the expected disposition related to the Americas RAC segment.

To test the depreciation calculation for non-program vehicles, our audit procedures included, among others, testing the completeness and accuracy of the underlying data by comparing historical sales data and vehicle information used in the calculation or in the assessment of significant assumptions to external sources and the Company's records. We evaluated reasonableness of the residual value estimates made by management through reviewing third-party data, the Company's vehicle sales history, subsequent vehicle sales, and inquiries of management. We considered potential contrary evidence associated with the significant assumptions and judgments made by management related to its residual value estimates based on our review of third-party industry information.

# Valuation of Self-insured Liabilities – Public Liability, Property Damage, and Liability Insurance Supplement related to the Americas Rental Car ("RAC") operations

Description of the As disclosed in Notes 2 and 15 to the consolidated financial statements, the Company's self-insured liabilities primarily include public liability, property damage, and liability insurance supplement. The Company records liabilities for these matters based on actuarially determined estimates using historical claims experience. The liabilities include estimates for both reported accident claims not yet paid and claims incurred but not yet reported and are recorded on an undiscounted basis. The estimated self-insured liabilities as of December 31, 2024 were \$491 million related to the Americas RAC operations. The adequacy of the liabilities is monitored quarterly based on accident claim history. If the Company's estimates change or if actual results differ, the amount of the recorded liabilities are adjusted to reflect these results.

Auditing the public liability, property damage, and liability insurance supplement components of the self-insured liabilities reserves related to the Americas RAC operations is complex and required the involvement of our actuarial specialists due to the complexity in the evaluation of the ultimate losses using actuarial methods.



# THE HERTZ CORPORATION AND SUBSIDIARIES

How We Addressed the Matter in Our Audit We obtained an understanding, evaluated the design and tested the operating effectiveness of internal controls over the Company's public liability, property damage, and liability insurance supplement self-insured liabilities estimation process related to the Americas RAC operations. For example, we tested controls over management's review of the methods and the assumptions that are used in these self-insured liabilities calculations and the completeness and accuracy of the data underlying these self-insured liabilities.

To test the valuation of the public liability, property damage, and liability insurance supplement self-insured liabilities reserves related to the Americas RAC operations, we performed audit procedures that included, among others, involving our internal actuarial specialists to assist us in developing an independent range and evaluating the methods used by management and the reasonableness of the assumptions used. We compared the Company's reserve to estimates of the liability developed by our actuarial specialists based on the underlying claims data and independently selected assumptions.

/s/ Ernst & Young LLP

We have served as the Company's auditor since 2019.

Tampa, Florida February 18, 2025

# THE HERTZ CORPORATION AND SUBSIDIARIES

#### **Report of Independent Registered Public Accounting Firm**

To the Stockholder and the Board of Directors of The Hertz Corporation

#### **Opinion on Internal Control Over Financial Reporting**

We have audited The Hertz Corporation and subsidiaries' internal control over financial reporting as of December 31, 2024, based on criteria established in Internal Control—Integrated Framework issued by the Committee of Sponsoring Organizations of the Treadway Commission (2013 framework) (the COSO criteria). In our opinion, The Hertz Corporation and subsidiaries (the Company) maintained, in all material respects, effective internal control over financial reporting as of December 31, 2024, based on the COSO criteria.

We also have audited, in accordance with the standards of the Public Company Accounting Oversight Board (United States) (PCAOB), the consolidated balance sheets of the Company as of December 31, 2024 and 2023, the related consolidated statements of operations, comprehensive income (loss), changes in stockholder's equity (deficit) and cash flows for each of the three years in the period ended December 31, 2024, and the related notes and financial statement schedule listed in the Index at Item 15(a) and our report dated February 18, 2025 expressed an unqualified opinion thereon.

#### **Basis for Opinion**

The Company's management is responsible for maintaining effective internal control over financial reporting and for its assessment of the effectiveness of internal control over financial reporting included in the accompanying Management's Report on Internal Control over Financial Reporting. Our responsibility is to express an opinion on the Company's internal control over financial reporting based on our audit. We are a public accounting firm registered with the PCAOB and are required to be independent with respect to the Company in accordance with the U.S. federal securities laws and the applicable rules and regulations of the Securities and Exchange Commission and the PCAOB.

We conducted our audit in accordance with the standards of the PCAOB. Those standards require that we plan and perform the audit to obtain reasonable assurance about whether effective internal control over financial reporting was maintained in all material respects.

Our audit included obtaining an understanding of internal control over financial reporting, assessing the risk that a material weakness exists, testing and evaluating the design and operating effectiveness of internal control based on the assessed risk, and performing such other procedures as we considered necessary in the circumstances. We believe that our audit provides a reasonable basis for our opinion.

#### Definition and Limitations of Internal Control Over Financial Reporting

A company's internal control over financial reporting is a process designed to provide reasonable assurance regarding the reliability of financial reporting and the preparation of financial statements for external purposes in accordance with generally accepted accounting principles. A company's internal control over financial reporting includes those policies and procedures that (1) pertain to the maintenance of records that, in reasonable detail, accurately and fairly reflect the transactions and dispositions of the assets of the company; (2) provide reasonable assurance that transactions are recorded as necessary to permit preparation of financial statements in accordance with generally accepted accounting principles, and that receipts and expenditures of the company are being made only in accordance with authorizations of management and directors of the company; and (3) provide reasonable assurance regarding prevention or timely detection of unauthorized acquisition, use, or disposition of the company's assets that could have a material effect on the financial statements.

Because of its inherent limitations, internal control over financial reporting may not prevent or detect misstatements. Also, projections of any evaluation of effectiveness to future periods are subject to the risk that controls may become inadequate because of changes in conditions, or that the degree of compliance with the policies or procedures may deteriorate.

/s/ Ernst & Young LLP

Tampa, Florida February 18, 2025

# HERTZ GLOBAL HOLDINGS, INC. AND SUBSIDIARIES CONSOLIDATED BALANCE SHEETS (In millions, except par value and share data)

|   | December 31, 2024 | December 31, 2023 |
|---|-------------------|-------------------|
| ASSETS  |                   |                   |
| Cash and cash equivalents   | \$ 592            | \$ 764            |
| Restricted cash and cash equivalents:   |                   |                   |
| Vehicle   | 258               | 152               |
| Non-vehicle   | 283               | 290               |
| Total restricted cash and cash equivalents  | 541               | 442               |
| Total cash and cash equivalents and restricted cash and cash equivalents  | 1,133             | 1,206             |
| Receivables:  |                   |                   |
| Vehicle   | 389               | 211               |
| Non-vehicle, net of allowance of \$58 and \$47, respectively  | 816               | 980               |
| Total receivables, net  | 1,205             | 1,191             |
| Prepaid expenses and other assets   | 894               | 726               |
| Revenue earning vehicles:   |                   |                   |
| Vehicles  | 12,714            | 16,806            |
| Less: accumulated depreciation  | (751              | ) (2,155)         |
| Total revenue earning vehicles, net   | 11,963            | 14,651            |
| Property and equipment, net   | 623               | 671               |
| Operating lease right-of-use assets   | 2,088             | 2,253             |
| Intangible assets, net  | 2,852             | 2,863             |
| Goodwill  | 1,044             | 1,044             |
| Total assets <sup>(1)</sup>   | \$ 21,802         | \$ 24,605         |
| LIABILITIES AND STOCKHOLDERS' EQUITY  |                   | =                 |
| Accounts payable:   |                   |                   |
| Vehicle   | \$ 161            | \$ 191            |
| Non-vehicle   | 481               | 510               |
| Total accounts payable  | 642               | 701               |
| Accrued liabilities   | 1,174             | 860               |
| Accrued taxes, net  | 158               |                   |
| Debt:   |                   |                   |
| Vehicle   | 11,231            | 12,242            |
| Non-vehicle   | 5,104             | 3,449             |
| Total debt  | 16,335            | 15,691            |
| Public Warrants   | 178               | 453               |
| Operating lease liabilities   | 2,073             | 2,142             |
| Self-insured liabilities  | 617               | ,                 |
| Deferred income taxes, net  | 472               | 1,038             |
| Total liabilities <sup>(1)</sup>  | 21,649            | 21,513            |
| Commitments and contingencies   |                   |                   |
| Stockholders' equity:   |                   |                   |
| Preferred stock, \$0.01 par value, no shares issued and outstanding   | _                 |                   |
| Common stock, \$0.01 par value, 481,502,623 and 479,990,286 shares issued, respectively, and 306,690,579 and 305,178,242 shares outstanding, respectively | 5                 | 5                 |
| Treasury stock, at cost, 174,812,044 and 174,812,044 common shares, respectively  | (3,430            | ) (3,430)         |
| Additional paid-in capital  | 6,396             | , (; ,            |
| Retained earnings (Accumulated deficit)   | (2,502            |                   |
| Accumulated other comprehensive income (loss)   | (316              |                   |
| Total stockholders' equity  | 153               | 3,092             |
| Total liabilities and stockholders' equity  | \$ 21,802         |                   |
|   |                   |                   |

(1) Hertz Global Holdings, Inc.'s consolidated total assets as of December 31, 2024 and December 31, 2023 include total assets of VIEs of \$1.4 billion and \$1.7 billion, respectively, which can only be used to settle obligations of the VIEs. Hertz Global Holdings, Inc.'s consolidated total liabilities as of December 31, 2024 and December 31, 2023 include total liabilities of VIEs of \$1.4 billion and \$1.7 billion, respectively, for which the creditors of the VIEs have no recourse to Hertz Global Holdings, Inc. See "Pledges Related to Vehicle Financing" in Note 7, "Debt," for further information.

The accompanying notes are an integral part of these financial statements.

# HERTZ GLOBAL HOLDINGS, INC. AND SUBSIDIARIES CONSOLIDATED STATEMENTS OF OPERATIONS (In millions, except per share data)

|   | <br>Yea       | rs En | ded Decembe | r 31, | Ι,    |  |  |
|---|---------------|-------|-------------|-------|-------|--|--|
|   | 2024          |       | 2023        |       | 2022  |  |  |
| Revenues  | \$<br>9,049   | \$    | 9,371       | \$    | 8,685 |  |  |
| Expenses:   |               |       |             |       |       |  |  |
| Direct vehicle and operating                                    | 5,689         |       | 5,455       |       | 4,808 |  |  |
| Depreciation of revenue earning vehicles and lease charges, net | 3,611         |       | 2,039       |       | 701   |  |  |
| Non-vehicle depreciation and amortization                       | 139           |       | 149         |       | 142   |  |  |
| Selling, general and administrative                             | 819           |       | 962         |       | 959   |  |  |
| Interest expense, net:  |               |       |             |       |       |  |  |
| Vehicle   | 590           |       | 555         |       | 159   |  |  |
| Non-vehicle   | 369           |       | 238         |       | 169   |  |  |
| Interest expense, net   | <br>959       |       | 793         |       | 328   |  |  |
| Other (income) expense, net                                     | 4             |       | 12          |       | 2     |  |  |
| (Gain) on sale of non-vehicle capital assets                    | _             |       | (162)       |       | _     |  |  |
| Bankruptcy-related litigation reserve                           | 292           |       |             |       | —     |  |  |
| Long-Lived Assets impairment                                    | 1,048         |       | —           |       | —     |  |  |
| Change in fair value of Public Warrants                         | (275)         |       | (163)       |       | (704) |  |  |
| Total expenses  | <br>12,286    |       | 9,085       |       | 6,236 |  |  |
| Income (loss) before income taxes                               | <br>(3,237)   |       | 286         |       | 2,449 |  |  |
| Income tax (provision) benefit                                  | 375           |       | 330         |       | (390) |  |  |
| Net income (loss)   | \$<br>(2,862) | \$    | 616         | \$    | 2,059 |  |  |
| Weighted-average common shares outstanding:                     |               |       |             |       |       |  |  |
| Basic   | 306           |       | 313         |       | 379   |  |  |
| Diluted   | 306           |       | 326         |       | 403   |  |  |
| Earnings (loss) per common share:                               |               |       |             |       |       |  |  |
| Basic   | \$<br>(9.34)  | \$    | 1.97        | \$    | 5.43  |  |  |
| Diluted   | \$<br>(9.34)  | \$    | 1.39        | \$    | 3.36  |  |  |

The accompanying notes are an integral part of these financial statements.

# HERTZ GLOBAL HOLDINGS, INC. AND SUBSIDIARIES CONSOLIDATED STATEMENTS OF COMPREHENSIVE INCOME (LOSS)

(In millions)

|   | Years Ended December 31, |         |      |     |    |       |  |  |
|---|--------------------------|---------|------|-----|----|-------|--|--|
|   |                          | 2024    | 2023 |     |    | 2022  |  |  |
| Net income (loss)   | \$                       | (2,862) | \$   | 616 | \$ | 2,059 |  |  |
| Other comprehensive income (loss):  |                          |         |      |     |    |       |  |  |
| Foreign currency translation adjustments  | \$                       | (74)    |      | 49  |    | (76)  |  |  |
| Net gain (loss) on pension and postretirement benefit plans   |                          | 4       |      | (5) |    | (17)  |  |  |
| Reclassification from other comprehensive income (loss) to other (income) expense for<br>amortization of actuarial net losses       |                          | 4       |      | 4   |    | 7     |  |  |
| Total other comprehensive income (loss) before income taxes   |                          | (66)    |      | 48  |    | (86)  |  |  |
| Income tax (provision) benefit related to pension and postretirement benefit plans  |                          | (1)     |      | (1) |    | 7     |  |  |
| Income tax (provision) benefit related to reclassified amounts of net periodic costs on<br>pension and postretirement benefit plans |                          | (1)     |      | (1) |    | (1)   |  |  |
| Total other comprehensive income (loss)   |                          | (68)    |      | 46  |    | (80)  |  |  |
| Total comprehensive income (loss)   | \$                       | (2,930) | \$   | 662 | \$ | 1,979 |  |  |

The accompanying notes are an integral part of these financial statements.

# HERTZ GLOBAL HOLDINGS, INC. AND SUBSIDIARIES CONSOLIDATED STATEMENTS OF CHANGES IN STOCKHOLDERS' EQUITY (In millions)

| Balance as of:   | Preferred<br>Stock<br>Shares | Preferred<br>Stock<br>Amount | Common<br>Stock<br>Shares | Common<br>Stock<br>Amount | Additional<br>Paid-In<br>Capital | Retained<br>Earnings<br>(Accumulated<br>Deficit) | Accumulated<br>Other<br>Comprehensive<br>Income (Loss) | Treasury<br>Stock<br>Shares | Treasury<br>Stock<br>Amount | Total<br>Stockholders'<br>Equity |
|--|------------------------------|------------------------------|---------------------------|---------------------------|----------------------------------|--|--|-----------------------------|-----------------------------|----------------------------------|
| December 31, 2021                                      | —                            | \$ —                         | 450                       | \$ 5                      | \$ 6,209                         | \$ (2,315)                                       | \$ (214)   | 27                          | \$ (708)                    | \$ 2,977                         |
| Net income (loss)                                      | —                            | —                            | —                         | —                         | —                                | 2,059  | —  | —                           | —                           | 2,059                            |
| Other comprehensive income<br>(loss)                   | _                            | _                            | _                         | _                         | _                                | _  | (80)   | _                           | _                           | (80)                             |
| Stock-based compensation<br>charges                    | _                            | _                            | _                         | _                         | 131                              | _  | _  | _                           | _                           | 131                              |
| Net settlement on vesting of<br>restricted stock       | _                            | _                            | _                         | _                         | (20)                             | _  | _  | _                           | _                           | (20)                             |
| Public Warrant exercises                               | _                            | —                            | _                         | —                         | 6                                |  | —  | —                           |                             | 6                                |
| Shares repurchases                                     |                              |                              | (127)                     |                           | _                                |  |  | 128                         | (2,428)                     | (2,428)                          |
| December 31, 2022                                      | _                            | _                            | 323                       | 5                         | 6,326                            | (256)  | (294)  | 155                         | (3,136)                     | 2,645                            |
| Net income (loss)                                      |                              | _                            | _                         | _                         | _                                | 616  | _  | _                           |                             | 616                              |
| Other comprehensive income<br>(loss)                   | _                            | _                            | _                         | _                         | _                                | _  | 46   | _                           | _                           | 46                               |
| Stock-based compensation<br>charges                    | _                            | _                            | _                         | _                         | 87                               | _  | _  | _                           | _                           | 87                               |
| Net settlement on vesting of<br>restricted stock       | _                            | _                            | 1                         | _                         | (9)                              | _  |  | _                           | _                           | (9)                              |
| Public Warrant exercises                               | _                            | _                            | _                         | _                         | 1                                |  | _  | _                           |                             | 1                                |
| Shares repurchases <sup>(1)</sup>                      | —                            | —                            | (19)                      | —                         | —                                | —  | —  | 20                          | (294)                       | (294)                            |
| December 31, 2023                                      |                              |                              | 305                       | 5                         | 6,405                            | 360  | (248)  | 175                         | (3,430)                     | 3,092                            |
| Net income (loss)                                      | —                            | —                            | _                         | —                         | _                                | (2,862)  | —  | _                           |                             | (2,862)                          |
| Other comprehensive income<br>(loss)                   | _                            | _                            | _                         | _                         | _                                | _  | (68)   | _                           | _                           | (68)                             |
| Net settlement on vesting of<br>restricted stock       | _                            | _                            | 2                         | _                         | (4)                              | _  | _  | _                           | _                           | (4)                              |
| Stock-based compensation<br>charges                    | _                            | _                            | _                         | _                         | 63                               | _  | _  | _                           | _                           | 63                               |
| Stock-based compensation<br>forfeitures <sup>(2)</sup> |                              |                              |                           |                           | (68)                             |  |  |                             |                             | (68)                             |
| December 31, 2024                                      |                              | \$ —                         | 307                       | \$5                       | \$ 6,396                         | \$ (2,502)                                       | \$ (316)   | 175                         | \$ (3,430)                  | \$ 153                           |

(1) The amounts presented herein may be rounded to agree to amounts in the consolidated balance sheet. Also see "Share Repurchase Programs for Common Stock" in Note 17, "Equity and Earnings (Loss) Per Common Share – Hertz Global."

(2) Represents former CEO awards forfeited in March 2024. See also Note 9, "Stock-Based Compensation." The accompanying notes are an integral part of these financial statements.

# HERTZ GLOBAL HOLDINGS, INC. AND SUBSIDIARIES CONSOLIDATED STATEMENTS OF CASH FLOWS (In millions)

|  |    |          | ears Er | nded December | 51, |        |
|--|----|----------|---------|---------------|-----|--------|
|  |    | 2024     |         | 2023          |     | 2022   |
| Cash flows from operating activities:  | •  | (0.000)  | •       |               | •   | 0.05   |
| Net income (loss)  | \$ | (2,862)  | \$      | 616           | \$  | 2,059  |
| Adjustments to reconcile net income (loss) to net cash provided by (used in) operating activities: |    |          |         |               |     |        |
| Depreciation and reserves for revenue earning vehicles, net  |    | 3,983    |         | 2,422         |     | 809    |
| Depreciation and amortization, non-vehicle   |    | 139      |         | 149           |     | 14:    |
| Amortization of deferred financing costs and debt discount (premium)                               |    | 74       |         | 61            |     | 5      |
| Stock-based compensation charges   |    | 63       |         | 87            |     | 13     |
| Stock-based compensation forfeitures   |    | (68)     |         | -             |     |        |
| Provision for receivables allowance  |    | 120      |         | 93            |     | 5      |
| Deferred income taxes, net   |    | (459)    |         | (380)         |     | 30     |
| Long-Lived Assets impairment   |    | 1,048    |         | —             |     | -      |
| (Gain) loss on sale of non-vehicle capital assets  |    | 3        |         | (162)         |     | (;     |
| Change in fair value of Public Warrants  |    | (275)    |         | (163)         |     | (70-   |
| Changes in financial instruments   |    | 7        |         | 117           |     | (11    |
| Other  |    | (29)     |         | 5             |     | 1      |
| Changes in assets and liabilities:   |    |          |         |               |     |        |
| Non-vehicle receivables  |    | 23       |         | (216)         |     | (264   |
| Prepaid expenses and other assets  |    | 8        |         | (39)          |     | (12    |
| Operating lease right-of-use assets  |    | 386      |         | 365           |     | 28     |
| Non-vehicle accounts payable   |    | (14)     |         | (48)          |     | 4      |
| Accrued liabilities  |    | 324      |         | (39)          |     | 8      |
| Accrued taxes, net   |    | 18       |         | 3             |     | 7      |
| Operating lease liabilities  |    | (417)    |         | (391)         |     | (30    |
| Self-insured liabilities   |    | 152      |         | (6)           |     | 1      |
| Net cash provided by (used in) operating activities  |    | 2,224    |         | 2,474         |     | 2,53   |
| Cash flows from investing activities:  |    |          |         |               |     |        |
| Revenue earning vehicles expenditures  |    | (10,524) |         | (9,514)       |     | (10,59 |
| Proceeds from disposal of revenue earning vehicles   |    | 7,678    |         | 5,498         |     | 6,49   |
| Non-vehicle capital asset expenditures   |    | (105)    |         | (188)         |     | (15    |
| Proceeds from disposal of non-vehicle capital assets   |    | 23       |         | 181           |     | 1      |
| Collateral returned in exchange for letters of credit  |    |          |         |               |     | 1      |
| Return of (investment in) equity investments   |    | (1)      |         | (1)           |     | (1     |
| Net cash provided by (used in) investing activities  |    | (2,929)  |         | (4,024)       |     | (4,23  |
| Cash flows from financing activities:  |    |          | -       |               | -   |        |
| Proceeds from issuance of vehicle debt   |    | 3.873    |         | 6,043         |     | 9,67   |
| Repayments of vehicle debt   |    | (4,827)  |         | (4,837)       |     | (6,63  |
| Proceeds from issuance of non-vehicle debt   |    | 4,646    |         | 2,490         |     | (0,00  |
| Repayments of non-vehicle debt   |    | (2,966)  |         | (2,018)       |     | (2     |
| Payment of financing costs   |    | (64)     |         | (41)          |     | (4)    |
| Proceeds from exercises of Public Warrants   |    | (04)     |         | (+1)          |     | (+)    |
| Share repurchases  |    |          |         | (315)         |     | (2,46  |
| Other  |    | (4)      |         | (9)           |     | (2,40  |
| Net cash provided by (used in) financing activities  |    | 658      |         | 1.313         |     | 48     |

# HERTZ GLOBAL HOLDINGS, INC. AND SUBSIDIARIES CONSOLIDATED STATEMENTS OF CASH FLOWS (Continued)

(In millions)

|  | 2024    |       | 2023  |    | 2022    |
|--|---------|-------|-------|----|---------|
| Effect of foreign currency exchange rate changes on cash and cash equivalents and restricted cash and cash equivalents | (2      | 6)    | 25    |    | (25)    |
| Net increase (decrease) in cash and cash equivalents and restricted cash and cash equivalents during the period        | (7      | 3)    | (212) |    | (1,233) |
| Cash and cash equivalents and restricted cash and cash equivalents at beginning of period                              | 1,20    | 6     | 1,418 |    | 2,651   |
| Cash and cash equivalents and restricted cash and cash equivalents at end of period                                    | \$ 1,13 | 3 \$  | 1,206 | \$ | 1,418   |
| Supplemental disclosures of cash flow information:   |         |       |       |    |         |
| Cash paid during the period for:   |         |       |       |    |         |
| Interest, net of amounts capitalized:  |         |       |       |    |         |
| Vehicle  | \$ 51   | 1 \$  | 469   | \$ | 204     |
| Non-vehicle  | 28      | 7     | 252   |    | 168     |
| Income taxes, net of refunds   | 5       | 3     | 33    |    | 78      |
| Operating lease liabilities  | 58      | 9     | 547   |    | 454     |
| Supplemental disclosures of non-cash information:  |         |       |       |    |         |
| Purchases of revenue earning vehicles included in accounts payable, net of incentives                                  | \$ (1   | 9) \$ | 171   | \$ | 53      |
| Sales of revenue earning vehicles included in vehicle receivables  | 20      | 9     | 191   |    | 85      |
| Purchases of non-vehicle capital assets included in accounts payable   |         | 3     | 16    |    | 23      |
| Revenue earning vehicles and non-vehicle capital assets acquired through finance leases                                | 5       | 7     | 69    |    | 15      |
| Operating lease right-of-use assets obtained in exchange for lease liabilities   | 36      | 7     | 721   |    | 614     |
| Public Warrant exercises   | -       | _     | —     |    | 3       |
| Accrual for purchases of treasury shares   | -       | _     | _     |    | 21      |

The accompanying notes are an integral part of these financial statements.

# THE HERTZ CORPORATION AND SUBSIDIARIES CONSOLIDATED BALANCE SHEETS (In millions, except par value and share data)

|   | December 31, 2024 | December 31, 2023 |
|---|-------------------|-------------------|
| ASSETS  |                   |                   |
| Cash and cash equivalents   | \$ 591            | \$ 764            |
| Restricted cash and cash equivalents:   |                   |                   |
| Vehicle   | 258               | 152               |
| Non-vehicle   | 283               | 290               |
| Total restricted cash and cash equivalents  | 541               | 442               |
| Total cash and cash equivalents and restricted cash and cash equivalents                      | 1,132             | 1,206             |
| Receivables:  |                   |                   |
| Vehicle   | 389               | 211               |
| Non-vehicle, net of allowance of \$58 and \$47, respectively                                  | 816               | 980               |
| Total receivables, net  | 1,205             | 1,191             |
| Prepaid expenses and other assets   | 894               | 725               |
| Revenue earning vehicles:   |                   |                   |
| Vehicles  | 12,714            | 16,806            |
| Less: accumulated depreciation  | (751)             | (2,155)           |
| Total revenue earning vehicles, net   | 11,963            | 14,651            |
| Property and equipment, net   | 623               | 671               |
| Operating lease right-of-use assets   | 2,088             | 2,253             |
| Intangible assets, net  | 2,852             | 2,863             |
| Goodwill  | 1,044             | 1,044             |
| Total assets <sup>(1)</sup>   | \$ 21,801         | \$ 24,604         |
| LIABILITIES AND STOCKHOLDER'S EQUITY  |                   |                   |
| Accounts payable:   |                   |                   |
| Vehicle   | \$ 161            | \$ 191            |
| Non-vehicle   | 481               | 510               |
| Total accounts payable  | 642               | 701               |
| Accrued liabilities   | 1,174             | 860               |
| Accrued taxes, net  | 158               | 155               |
| Debt:   |                   |                   |
| Vehicle   | 11,231            | 12,242            |
| Non-vehicle   | 5,104             | 3,449             |
| Total debt  | 16,335            | 15,691            |
| Operating lease liabilities   | 2,073             | 2,142             |
| Self-insured liabilities  | 617               | 471               |
| Deferred income taxes, net  | 476               | 1,041             |
| Total liabilities <sup>(1)</sup>  | 21,475            | 21,061            |
| Commitments and contingencies   |                   |                   |
| Stockholder's equity:   |                   |                   |
| Common stock, \$0.01 par value, 3,000 shares authorized and 100 shares issued and outstanding | —                 | _                 |
| Additional paid-in capital  | 4,598             | 4,610             |
| Retained earnings (Accumulated deficit)   | (3,956)           | (819)             |
| Accumulated other comprehensive income (loss)   | (316)             | (248)             |
| Total stockholder's equity  | 326               | 3,543             |
| Total liabilities and stockholder's equity  | \$ 21,801         | \$ 24,604         |
|   |                   |                   |

(1) The Hertz Corporation's consolidated total assets as of December 31, 2024 and December 31, 2023 include total assets of VIEs of \$1.4 billion and \$1.7 billion, respectively, which can only be used to settle obligations of the VIEs. The Hertz Corporation's consolidated total liabilities as of December 31, 2024 and December 31, 2023 include total liabilities of VIEs of \$1.4 billion and \$1.7 billion, respectively, for which the creditors of the VIEs have no recourse to The Hertz Corporation. See "Pledges Related to Vehicle Financing" in Note 7, "Debt," for further information.

The accompanying notes are an integral part of these financial statements.

# THE HERTZ CORPORATION AND SUBSIDIARIES CONSOLIDATED STATEMENTS OF OPERATIONS (In millions)

|   | 5,689         5,455           3,611         2,039           139         149           819         962           590         555           369         238           959         793           4         12            (162)           292            1,048            12,561         9,248           (3,512)         123           375         329 |    | ıber 31, |    |       |
|---|--|----|----------|----|-------|
|   | <br>2024   |    | 2023     |    | 2022  |
| Revenues  | \$<br>9,049  | \$ | 9,371    | \$ | 8,685 |
| Expenses:   |  |    |          |    |       |
| Direct vehicle and operating                                    | 5,689  |    | 5,455    |    | 4,808 |
| Depreciation of revenue earning vehicles and lease charges, net | 3,611  |    | 2,039    |    | 701   |
| Non-vehicle depreciation and amortization                       | 139  |    | 149      |    | 142   |
| Selling, general and administrative                             | 819  |    | 962      |    | 959   |
| Interest expense, net:  |  |    |          |    |       |
| Vehicle   | 590  |    | 555      |    | 159   |
| Non-vehicle   | 369  |    | 238      |    | 169   |
| Interest expense, net   | 959  |    | 793      |    | 328   |
| Other (income) expense, net                                     | <br>4  |    | 12       |    | 2     |
| (Gain) on sale of non-vehicle capital assets                    | —  |    | (162)    |    | —     |
| Bankruptcy-related litigation reserve                           | 292  |    | _        |    | —     |
| Long-Lived Assets impairment                                    | 1,048  |    | —        |    | —     |
| Total expenses  | <br>12,561   |    | 9,248    |    | 6,940 |
| Income (loss) before income taxes                               | <br>(3,512)  |    | 123      |    | 1,745 |
| Income tax (provision) benefit                                  | 375  |    | 329      |    | (390) |
| Net income (loss)   | \$<br>(3,137)  | \$ | 452      | \$ | 1,355 |

The accompanying notes are an integral part of these financial statements.

# THE HERTZ CORPORATION AND SUBSIDIARIES CONSOLIDATED STATEMENTS OF COMPREHENSIVE INCOME (LOSS)

# (In millions)

|   | Years Ended December 31, |    |     |    |       |
|---|--------------------------|----|-----|----|-------|
|   | <br>2024                 | 2  | 023 |    | 2022  |
| Net income (loss)   | \$<br>(3,137)            | \$ | 452 | \$ | 1,355 |
| Other comprehensive income (loss):  |                          |    |     |    |       |
| Foreign currency translation adjustments  | (74)                     |    | 49  |    | (76)  |
| Net gain (loss) on pension and postretirement benefit plans   | 4                        |    | (5) |    | (17)  |
| Reclassification from other comprehensive income (loss) to other (income) expense for<br>amortization of actuarial net losses       | 4                        |    | 4   |    | 7     |
| Total other comprehensive income (loss) before income taxes   | (66)                     |    | 48  |    | (86)  |
| Income tax (provision) benefit related to pension and postretirement benefit plans  | (1)                      |    | (1) |    | 7     |
| Income tax (provision) benefit related to reclassified amounts of net periodic costs on<br>pension and postretirement benefit plans | (1)                      |    | (1) |    | (1)   |
| Total other comprehensive income (loss)   | <br>(68)                 |    | 46  |    | (80)  |
| Total comprehensive income (loss)   | \$<br>(3,205)            | \$ | 498 | \$ | 1,275 |

The accompanying notes are an integral part of these financial statements.

# THE HERTZ CORPORATION AND SUBSIDIARIES CONSOLIDATED STATEMENTS OF CHANGES IN STOCKHOLDER'S EQUITY (DEFICIT) (In millions, except for share data)

| Balance as of:                                      | Common Stock<br>Shares | Common Stock<br>Amount | Additional<br>Paid-In Capital | Accumulated<br>Deficit | Accumulated<br>Other<br>Comprehensive<br>Income (Loss) | Total<br>Stockholder's<br>Equity (Deficit) |
|---|------------------------|------------------------|-------------------------------|------------------------|--|--|
| December 31, 2021                                   | 100                    | \$ —                   | \$ 7,190                      | \$ (2,626)             | \$ (214)   | \$ 4,350                                   |
| Net income (loss)                                   | —                      | —                      | —                             | 1,355                  | —  | 1,355                                      |
| Other comprehensive income (loss)                   | —                      | —                      | —                             | —                      | (80)   | (80)                                       |
| Stock-based compensation charges                    | —                      | _                      | 131                           | —                      | —  | 131  |
| Dividends to Hertz Holdings                         | —                      | —                      | (2,477)                       | —                      | —  | (2,477)                                    |
| December 31, 2022                                   | 100                    |                        | 4,844                         | (1,271)                | (294)  | 3,279                                      |
| Net income (loss)                                   | —                      |                        | —                             | 452                    | _  | 452  |
| Other comprehensive income (loss)                   | —                      |                        | —                             | —                      | 46   | 46   |
| Stock-based compensation charges                    | —                      |                        | 87                            | _                      | _  | 87   |
| Dividends paid to Hertz Holdings <sup>(1)</sup>     |                        |                        | (321)                         |                        |  | (321)                                      |
| December 31, 2023                                   | 100                    |                        | 4,610                         | (819)                  | (248)  | 3,543                                      |
| Net income (loss)                                   | _                      |                        | _                             | (3,137)                | _  | (3,137)                                    |
| Other comprehensive income (loss)                   | —                      |                        | _                             | _                      | (68)   | (68)                                       |
| Stock-based compensation charges                    | —                      |                        | 63                            | —                      | —  | 63   |
| Stock-based compensation forfeitures <sup>(2)</sup> | —                      |                        | (68)                          | _                      | _  | (68)                                       |
| Dividends paid to Hertz Holdings                    | _                      |                        | (7)                           | _                      | _  | (7)  |
| December 31, 2024                                   | 100                    | \$ —                   | \$ 4,598                      | \$ (3,956)             | \$ (316)   | \$ 326                                     |

(1) See "Share Repurchase Programs for Common Stock" in Note 17, "Equity and Earnings (Loss) Per Common Share – Hertz Global," for additional information.

(2) Represents former CEO awards forfeited in March 2024. See also Note 9, "Stock-Based Compensation."

The accompanying notes are an integral part of these financial statements.

# THE HERTZ CORPORATION AND SUBSIDIARIES CONSOLIDATED STATEMENTS OF CASH FLOWS

(In millions)

|  |    | Ye       | <sup>.</sup> 31, |         |    |          |
|--|----|----------|------------------|---------|----|----------|
|  |    | 2024     | 2                | 2023    |    | 2022     |
| Cash flows from operating activities:  |    |          |                  |         |    |          |
| Net income (loss)  | \$ | (3,137)  | \$               | 452     | \$ | 1,355    |
| Adjustments to reconcile net income (loss) to net cash provided by (used in) operating activities:                     |    |          |                  |         |    |          |
| Depreciation and reserves for revenue earning vehicles, net  |    | 3,983    |                  | 2,422   |    | 809      |
| Depreciation and amortization, non-vehicle   |    | 139      |                  | 149     |    | 142      |
| Amortization of deferred financing costs and debt discount (premium)   |    | 74       |                  | 61      |    | 53       |
| Stock-based compensation charges   |    | 63       |                  | 87      |    | 130      |
| Stock-based compensation forfeitures   |    | (68)     |                  | _       |    | _        |
| Provision for receivables allowance  |    | 120      |                  | 93      |    | 57       |
| Deferred income taxes, net   |    | (459)    |                  | (380)   |    | 301      |
| Long-Lived Assets impairment   |    | 1,048    |                  | —       |    | _        |
| (Gain) loss on sale of non-vehicle capital assets  |    | 3        |                  | (162)   |    | (5)      |
| Changes in financial instruments   |    | 7        |                  | 117     |    | (111)    |
| Other  |    | (30)     |                  | 5       |    | 11       |
| Changes in assets and liabilities:   |    |          |                  |         |    |          |
| Non-vehicle receivables  |    | 23       |                  | (216)   |    | (264)    |
| Prepaid expenses and other assets  |    | 8        |                  | (39)    |    | (126)    |
| Operating lease right-of-use assets  |    | 386      |                  | 365     |    | 280      |
| Non-vehicle accounts payable   |    | (14)     |                  | (48)    |    | 43       |
| Accrued liabilities  |    | 324      |                  | (39)    |    | 80       |
| Accrued taxes, net   |    | 21       |                  | 1       |    | 73       |
| Operating lease liabilities  |    | (417)    |                  | (391)   |    | (309)    |
| Self-insured liabilities   |    | 152      |                  | (6)     |    | 19       |
| Net cash provided by (used in) operating activities  |    | 2,226    |                  | 2,471   |    | 2,538    |
| Cash flows from investing activities:  |    |          |                  |         |    |          |
| Revenue earning vehicles expenditures  |    | (10,524) |                  | (9,514) |    | (10,596) |
| Proceeds from disposal of revenue earning vehicles   |    | 7,678    |                  | 5,498   |    | 6,498    |
| Non-vehicle capital asset expenditures   |    | (105)    |                  | (188)   |    | (150)    |
| Proceeds from disposal of non-vehicle capital assets   |    | 23       |                  | 181     |    | 12       |
| Collateral returned in exchange for letters of credit  |    |          |                  | _       |    | 19       |
| Return of (investment in) equity investments   |    | (1)      |                  | (1)     |    | (16)     |
| Net cash provided by (used in) investing activities  |    | (2,929)  |                  | (4,024) |    | (4,233)  |
| Cash flows from financing activities:  |    | ()/      |                  | ( 1- 7  | _  | ( ) /    |
| Proceeds from issuance of vehicle debt   |    | 3,873    |                  | 6,043   |    | 9,672    |
| Repayments of vehicle debt   |    | (4,827)  |                  | (4,837) |    | (6,639)  |
| Proceeds from issuance of non-vehicle debt   |    | 4,646    |                  | 2,490   |    | (-,)     |
| Repayments of non-vehicle debt   |    | (2,966)  |                  | (2,018) |    | (20)     |
| Payment of financing costs   |    | (64)     |                  | (41)    |    | (48)     |
| Dividends paid to Hertz Holdings   |    | (7)      |                  | (321)   |    | (2,477)  |
| Net cash provided by (used in) financing activities  |    | 655      |                  | 1,316   | _  | 488      |
| Effect of foreign currency exchange rate changes on cash and cash equivalents and restricted cash and cash equivalents | h  | (26)     |                  | 25      |    | (25)     |
| Net increase (decrease) in cash and cash equivalents and restricted cash and cash equivalents during the period        |    | (74)     |                  | (212)   |    | (1,232)  |

# THE HERTZ CORPORATION AND SUBSIDIARIES CONSOLIDATED STATEMENTS OF CASH FLOWS (Continued)

(In millions)

|   | Years Ended December 31, |       |    |       |    |       |
|---|--------------------------|-------|----|-------|----|-------|
|   |                          | 2024  |    | 2023  |    | 2022  |
| Cash and cash equivalents and restricted cash and cash equivalents at beginning of period |                          | 1,206 |    | 1,418 |    | 2,650 |
| Cash and cash equivalents and restricted cash and cash equivalents at end of period       | \$                       | 1,132 | \$ | 1,206 | \$ | 1,418 |
| Supplemental disclosures of cash flow information:  |                          |       |    |       |    |       |
| Cash paid during the period for:  |                          |       |    |       |    |       |
| Interest, net of amounts capitalized:   |                          |       |    |       |    |       |
| Vehicle   | \$                       | 511   | \$ | 469   | \$ | 204   |
| Non-vehicle   |                          | 287   |    | 252   |    | 168   |
| Income taxes, net of refunds  |                          | 53    |    | 33    |    | 78    |
| Operating lease liabilities   |                          | 589   |    | 547   |    | 454   |
| Supplemental disclosures of non-cash information:   |                          |       |    |       |    |       |
| Purchases of revenue earning vehicles included in accounts payable, net of incentives     | \$                       | (19)  | \$ | 171   | \$ | 53    |
| Sales of revenue earning vehicles included in vehicle receivables                         |                          | 209   |    | 191   |    | 85    |
| Purchases of non-vehicle capital assets included in accounts payable                      |                          | 3     |    | 16    |    | 23    |
| Revenue earning vehicles and non-vehicle capital assets acquired through finance leases   |                          | 57    |    | 69    |    | 15    |
| Operating lease right-of-use assets obtained in exchange for lease liabilities            |                          | 367   |    | 721   |    | 614   |

The accompanying notes are an integral part of these financial statements.

#### NOTES TO CONSOLIDATED FINANCIAL STATEMENTS

#### Note 1—Background

Hertz Global Holdings, Inc. was incorporated in Delaware in 2015 to serve as the top-level holding company for Rental Car Intermediate Holdings, LLC, which wholly owns The Hertz Corporation, Hertz Global's primary operating company. Hertz was incorporated in Delaware in 1967 and is a successor to corporations that have been engaged in the vehicle rental and leasing business since 1918. Hertz operates its vehicle rental business globally primarily through the Hertz, Dollar and Thrifty brands from company-operated and franchisee locations in the U.S., Europe, Africa, Asia, Australia, Canada, the Caribbean, Latin America, the Middle East and New Zealand. The Company also sells vehicles through Hertz Car Sales.

#### Note 2—Significant Accounting Policies

#### Accounting Principles

The Company's consolidated financial statements have been prepared in accordance with U.S. GAAP.

#### Principles of Consolidation

The consolidated financial statements of Hertz Global include the accounts of Hertz Global, its wholly owned and majority owned U.S. and international subsidiaries, and its VIEs, as applicable. The consolidated financial statements of Hertz include the accounts of Hertz, its wholly owned and majority owned U.S. and international subsidiaries, and its VIEs, as applicable. The Company consolidates a VIE when it is deemed the primary beneficiary of the VIE. All significant intercompany transactions have been eliminated in consolidation.

## Use of Estimates and Assumptions

The use of estimates and assumptions as determined by management is required in the preparation of the consolidated financial statements in conformity with U.S. GAAP. These estimates are based on management's evaluation of historical trends and other information available when the consolidated financial statements are prepared and may affect the amounts reported and related footnote disclosures. Actual results could differ from those estimates.

Significant estimates inherent in the preparation of the consolidated financial statements include depreciation of revenue earning vehicles, accounting for income taxes and related uncertain tax positions, self-insured liabilities and useful lives and impairment of long-lived tangible and indefinite-lived intangible assets including goodwill. Other estimates inherent in the preparation of the consolidated financial statements include reserves for litigation and other contingencies, pension costs and the valuation of stock-based compensation, among others.

# Revenue Earning Vehicles

Revenue earning vehicles are stated at cost, net of related discounts and incentives from manufacturers. Holding periods typically range from six to sixty-six months. Generally, when revenue earning vehicles are acquired outside of a vehicle repurchase program (non-program), the Company estimates the period that the Company will hold the asset, primarily based on historical measures of the amount of rental activity (e.g., automobile mileage). The Company also estimates the residual value of the applicable revenue earning vehicles at the expected time of disposal, taking into consideration factors such as make, model and options, age, physical condition, mileage, sale location, time of the year and market conditions. Depreciation is recorded over the estimated holding period. Depreciation rates are reviewed on a quarterly basis based on management's ongoing assessment of present and estimated future market conditions, their effect on residual values at the expected time of disposal and the estimated holding periods. Gains and losses on the sale of vehicles, including the costs associated with disposals, are included in depreciation of revenue earning vehicles and lease charges in the accompanying consolidated statements of operations.

#### NOTES TO CONSOLIDATED FINANCIAL STATEMENTS (Continued)

For program vehicles, the manufacturers agree to repurchase the vehicles at a specified price or guarantee the depreciation rate on the vehicles during established repurchase or auction periods, subject to, among other things, certain vehicle condition, mileage and holding period requirements. Vehicle repurchase programs guarantee on an aggregate basis the residual value of the program vehicle upon sale according to certain parameters which include the holding period, mileage and condition of the vehicles.

#### Long-lived Assets

Long-lived assets are amortized using the straight-line method over the estimated economic lives of the assets, which range from one to forty years. Long-lived assets are reviewed for impairment whenever events or changes in circumstances indicate that the carrying value of such assets may not be recoverable. Determination of recoverability is based on an estimate of undiscounted future cash flows resulting from the use of the asset and its eventual disposition. Measurement of an impairment loss for long-lived assets that management expects to hold and use is based on the estimated fair value of the asset. Long-lived assets to be disposed of are reported at the lower of carrying value or estimated fair value less costs to sell.

#### Income Taxes

The Company accounts for income taxes under the asset and liability method, which requires the recognition of deferred tax assets and liabilities for the expected future tax consequences of events that have been included in the financial statements. Under this method, the Company determines deferred tax assets and liabilities on the basis of the differences between the financial statement and tax bases of assets and liabilities by using enacted tax rates in effect for the year in which the differences are expected to reverse. The effect of a change in tax rates on deferred tax assets and liabilities is recognized in income in the period that includes the enactment date.

The Company recognizes deferred tax assets to the extent that the Company believes that these assets are more likely than not to be realized. In making such a determination, the Company considers all available positive and negative evidence, including future reversals of existing taxable temporary differences, projected future taxable income, tax-planning strategies, carryback potential if permitted under the tax law, and results of recent operations.

The Company records uncertain tax positions in accordance with ASC 740 on the basis of a two-step process in which (i) the Company determines whether it is more likely than not that the tax positions will be sustained on the basis of the technical merits of the position and (ii) for those tax positions that meet the more-likely-than-not recognition threshold, the Company recognizes the largest amount of tax benefit that is more than 50 percent likely to be realized upon ultimate settlement with the related tax authority.

The Company recognizes interest and penalties related to unrecognized tax benefits on the income tax expense line in the accompanying consolidated statements of operations. Accrued interest and penalties are included in the related tax liability line in the accompany consolidated balance sheets.

The Company has elected to record tax on global intangible low-tax income ("GILTI") on a current basis. GILTI is a U.S. tax on certain earnings of foreign subsidiaries that are subject to foreign tax below a certain threshold.

#### Self-insured Liabilities

Self-insured liabilities in the accompanying consolidated balance sheets primarily include public liability, property damage and liability insurance supplement. These represent an estimate for both reported accident claims not yet paid, and claims incurred but not yet reported and are recorded on an undiscounted basis. Reserve requirements are based on actuarially determined estimates using historical claims experience. The adequacy of the liability is monitored quarterly based on evolving accident claim history. If the Company's estimates change or if actual results differ from these assumptions, the amount of the recorded liability is adjusted to reflect these results.

# NOTES TO CONSOLIDATED FINANCIAL STATEMENTS (Continued)

#### Recoverability of Goodwill and Indefinite-lived Intangible Assets

The Company tests the recoverability of its goodwill and indefinite-lived intangible assets by performing an impairment analysis on an annual basis, as of October 1, and at interim periods when circumstances require as a result of a triggering event.

A goodwill impairment charge is calculated as the amount by which a reporting unit's carrying amount exceeds its fair value. For goodwill, fair value is determined using an income approach based on the discounted cash flows of each reporting unit. A reporting unit is an operating segment or a business one level below that operating segment (the component level) if discrete financial information is prepared and regularly reviewed by segment management. Components are aggregated into a single reporting unit when they have similar economic characteristics. The Company has identified two reporting units (operating segments): Americas RAC and International RAC. The fair values of the reporting units are estimated using the net present value of discounted cash flows generated by each reporting unit and incorporate various assumptions related to discount rates, growth rates, cash flow projections, tax rates and terminal value rates specific to the reporting unit to which they are applied. Discount rates are determined based on the reporting unit's WACC. The Company's discounted cash flow projections are based upon reasonable and appropriate assumptions about the underlying business activities of the Company's reporting units.

In the impairment analysis for an indefinite-lived intangible asset, the Company compares the carrying value of the asset to its estimated fair value and recognizes an impairment charge whenever the carrying amount of the asset exceeds its estimated fair value. The estimated fair value for a tradename utilizes a relief-from-royalty income approach, which includes the Company's revenue projections for each asset, along with assumptions for royalty rates, tax rates and WACC.

#### Revenue Recognition

The Company recognizes two types of revenue: (i) lease revenue; and (ii) revenue from contracts with customers.

The Company reports revenues for taxes or non-concession fees collected from customers on behalf of governmental authorities on a net basis.

#### Vehicle Rental and Rental Related Revenues

The Company recognizes revenue from its vehicle rental operations when persuasive evidence of a contract exists, the performance obligations have been satisfied, the transaction price is fixed or determinable and collection is reasonably assured. Performance obligations associated with vehicle rental transactions are satisfied over the rental period, except for the portion associated with loyalty points, as further described below. Rental periods are short term in nature. Performance obligations associated with rental related activities, such as charges to the customer for the fueling and electric charging of vehicles and value-added services such as loss damage waivers, insurance products, navigation units, supplemental equipment and other consumables, are also satisfied over the rental period. Revenue from amounts that are charged to the customer, such as gasoline, vehicle licensing and airport concession fees, is recorded on a gross basis with a corresponding charge to direct vehicle and operating expense. The Company recognizes revenue related to collections from customers for vehicle damages. Sales commissions paid to third parties are generally expensed when incurred due to the short-term nature of the related transaction on which the commission was earned and are recorded within DOE. Payments are due from customers at the completion of the rental, except for customers with negotiated payment terms, generally net 30 days or less, which are invoiced and remain as accounts receivable until collected.

Loyalty Programs - The Company offers loyalty programs, primarily Hertz Gold Plus Rewards, wherein customers are eligible to earn loyalty points that are redeemable for free rental days or can be converted to loyalty points for redemption of products and services under loyalty programs of other companies. Each transaction that generates loyalty points results in the deferral of revenue equivalent to the retail value at the date the points are earned. The associated revenue is recognized when the customer redeems the loyalty points at some point in the future. The retail value of loyalty points is estimated based on the current retail value measured as of the date the loyalty points

# NOTES TO CONSOLIDATED FINANCIAL STATEMENTS (Continued)

are earned, less an estimated amount representing loyalty points that are not expected to be redeemed ("breakage"). Breakage is reviewed on a quarterly basis and includes significant assumptions such as historical breakage trends and internal Company forecasts.

*Customer Rebates* - The Company has business customers that rent vehicles based on terms that have been negotiated through contracts with their employers, or other entities with which they are associated ("commercial contracts"), which can differ substantially from the terms on which the Company rents vehicles to the general public. Some of the commercial contracts contain provisions which allow for rebates to the entity based on achieving a specific rental volume threshold. Rebates are treated as lease incentives and are recognized as a reduction of revenue at the time of the rental based on the rebate expected to be earned by the entity.

#### Licensee Revenue

The Company has franchise agreements which allow an independent entity to rent their vehicles under the Company's brands, primarily Hertz, Dollar or Thrifty, for a franchise fee. Franchise fees are earned over time for the duration of the franchise agreement and are typically based on the larger of a minimum payment or an amount representing a percentage of net sales of the franchised business. Franchise fees that relate to a future contract term, such as initial fees or renewal fees, are deferred and recognized over the term of the franchise agreement.

#### Ancillary Retail Vehicle Sales Revenue

Ancillary retail vehicle sales represent revenues generated from the sale of warranty contracts, financing and title fees, and other ancillary services associated with vehicles disposed of at the Company's retail outlets. These revenues are recorded at the point in time when the Company sells the product or provides the service to the customer. These revenues exclude the sale price of the vehicle, which is a component of the gain or loss on the disposition and is included in depreciation of revenue earning vehicles and lease charges, net in the accompanying consolidated statements of operations.

# Contract Balances

The Company recognizes receivables and liabilities resulting from its contracts with customers. Contract receivables primarily consist of receivables from customers for vehicle rentals. Contract liabilities primarily consist of obligations to customers for prepaid vehicle rentals and related to the Company's points-based loyalty programs.

#### Cash and Cash Equivalents and Restricted Cash and Cash Equivalents

Cash and cash equivalents include cash on hand and highly liquid investments with an original maturity of three months or less. The Company's cash and cash equivalents are invested in various investment grade institutional money market funds, and bank money market and interestbearing accounts.

Restricted cash and cash equivalents include cash and cash equivalents that are not readily available for use in the Company's operating activities. Restricted cash and cash equivalents are primarily comprised of proceeds from the disposition of vehicles pledged under the terms of vehicle debt financing arrangements and are restricted for the purchase of revenue earning vehicles and other specified uses under the vehicle debt facilities, cash utilized as credit enhancement under those arrangements, proceeds from the Term C Loan which are utilized to collateralize letters of credit, and certain cash accounts supporting regulatory reserve requirements related to the Company's self-insurance. These funds are primarily held in demand deposit and money market accounts or in highly rated money market funds with investments primarily in government and corporate obligations.

Deposits held at financial institutions may exceed the amount of insurance provided on such deposits. Generally, these deposits may be redeemed upon demand and are maintained with financial institutions with reputable credit and therefore bear minimal credit risk. The Company limits exposure relating to financial instruments by diversifying the financial instruments among various counterparties, which consist of major financial institutions.

# NOTES TO CONSOLIDATED FINANCIAL STATEMENTS (Continued)

### Receivables, Net of Allowance

Receivables are stated net of allowances and primarily represent credit extended to vehicle manufacturers, customers that satisfy defined credit criteria, and amounts due from customers resulting from damage to rental vehicles. The estimate of the allowance for doubtful accounts is based on the Company's future expected losses and its judgement as to the likelihood of ultimate payment. Actual receivables are written-off against the allowance for doubtful accounts when the Company determines the balance will not be collected. Estimates for future credit memos are based on historical experience and are reflected as reductions to revenue in the accompanying consolidated statements of operations.

### Property and Equipment, Net

The Company's property and equipment, net consisted of the following:

| (In millions)  | December 31, 2024 |       | Decen | nber 31, 2023 |
|--|-------------------|-------|-------|---------------|
| Land, buildings and leasehold improvements             | \$                | 905   | \$    | 1,014         |
| Service vehicles, equipment and furniture and fixtures |                   | 450   |       | 430           |
| Less: accumulated depreciation                         |                   | (732) |       | (773)         |
| Total property and equipment, net                      | \$                | 623   | \$    | 671           |

Land is stated at cost and reviewed for impairment as further disclosed above in "Long-lived Assets."

Property and equipment are stated at cost and are depreciated utilizing the straight-line method over the estimated useful lives of the related assets. Estimated useful lives are as follows:

| Buildings                      | 1 to 40 years                                     |
|--------------------------------|---|
| Furniture and fixtures         | 1 to 5 years                                      |
| Service vehicles and equipment | 1 to 25 years                                     |
| Leasehold improvements         | The lesser of the economic life or the lease term |

Depreciation expense for property and equipment, net for the years ended December 31, 2024, 2023 and 2022 was \$115 million, \$101 million and \$97 million, respectively.

The Company follows the practice of expensing maintenance and repair costs for service vehicles, furniture and fixtures, and equipment, including the cost of minor replacements.

#### Finite-lived Intangible Assets

Finite-lived intangible assets include concession agreements, technology, customer relationships and other intangibles. Intangible assets with finite lives, including technology-related intangibles, are amortized using the straight-line method over the estimated economic lives of the assets, which range from two to fifteen years. Intangible assets with finite lives are reviewed for impairment whenever events or changes in circumstances indicate that the carrying value of such assets may not be recoverable. Determination of recoverability is based on an estimate of undiscounted future cash flows resulting from the use of the asset and its eventual disposition.

#### Stock-Based Compensation

The Company measures the cost of employee services received in exchange for an award of equity instruments based on the grant date fair value of the award. That cost is to be recognized over the period during which the employee is required to provide service in exchange for the award. Forfeitures are accounted for when they occur. The Company has estimated the fair value of options issued at the date of grant using a Black-Scholes option-

# NOTES TO CONSOLIDATED FINANCIAL STATEMENTS (Continued)

pricing model, which includes assumptions related to volatility, expected term, dividend yield and risk-free interest rate.

The Company accounts for restricted stock unit ("RSU") and performance stock unit ("PSU") awards when granted as equity classified awards. For RSUs the expense is based on the grant-date fair value of the stock and the number of shares that vest, recognized over the service period. For any PSUs and performance share awards ("PSAs") granted, the expense is based on the grant-date fair value of the stock, recognized over a service period depending upon the applicable performance condition. For any PSUs and PSAs, the Company re-assesses the probability of achieving the applicable performance condition quarterly and adjusts the recognition of expense accordingly. The Company includes the excess tax benefit within income tax expense in the accompanying consolidated statements of operations when realized.

#### Fair Value Measurements

U.S. GAAP defines fair value as the price that would be received to sell an asset or paid to transfer a liability in an orderly transaction between market participants in the principal market or, if none exists, the most advantageous market, for the specific asset or liability at the measurement date (referred to as the "exit price"). Fair value is a market-based measurement that is determined based upon assumptions that market participants would use in pricing an asset or liability, including consideration of nonperformance risk.

The Company assesses the inputs used to measure fair value using the three-tier hierarchy promulgated under U.S. GAAP. This hierarchy indicates the extent to which inputs used in measuring fair value are observable in the market.

Level 1: Inputs that reflect quoted prices for identical assets or liabilities in active markets that are observable.

Level 2: Inputs other than quoted prices included in Level 1 that are observable either directly or indirectly, including quoted prices for similar assets or liabilities in active markets; quoted prices for identical or similar assets or liabilities in markets that are not active; or model-derived valuations in which significant inputs are observable or can be derived principally from, or corroborated by, observable market data.

Level 3: Inputs that are unobservable to the extent that observable inputs are not available for the asset or liability at the measurement date and include management's judgment about assumptions market participants would use in pricing the asset or liability.

# Financial Instruments

The Company is exposed to a variety of market risks, including the effects of changes in interest rates, gasoline and diesel fuel prices and foreign currency exchange rates. The Company manages exposure to these market risks through regular operating and financing activities and, when deemed appropriate, through the use of derivative financial instruments. Financial instruments are viewed as risk management tools and have not been used for speculative or trading purposes. In addition, financial instruments are entered into with a diversified group of major financial institutions in order to manage the Company's exposure to counterparty nonperformance on such instruments. The Company measures all financial instruments at their fair value and does not offset the derivative assets and liabilities in its accompanying consolidated balance sheets. As the Company does not have financial instruments that are designated and qualify as hedging instruments, the changes in their fair value are recognized currently in the Company's operating results.

# Foreign Currency Translation and Transactions

Assets and liabilities of international subsidiaries whose functional currency is the local currency are translated at the rate of exchange in effect on the balance sheet date; income and expenses are translated at the average exchange rates throughout the year. The related translation adjustments are reflected in accumulated other comprehensive income (loss) in the accompanying consolidated balance sheets. Foreign currency exchange rate



#### NOTES TO CONSOLIDATED FINANCIAL STATEMENTS (Continued)

gains and losses resulting from transactions are included in selling, general and administrative expense in the accompanying consolidated statements of operations.

#### Advertising

Advertising production costs are deferred and expensed when the advertising first takes place. Advertising communication costs are expensed as incurred. Advertising costs are reflected as a component of selling, general and administrative expenses in the accompanying consolidated statements of operations and for the years ended December 31, 2024, 2023 and 2022 were \$264 million, \$285 million and \$262 million, respectively.

#### Divestitures

The Company classifies long-lived assets and liabilities to be disposed of as held for sale in the period in which they are available for immediate sale in their present condition and the sale is probable and expected to be completed within one year. The Company initially measures assets and liabilities held for sale at the lower of their carrying value or fair value less costs to sell and assesses their fair value quarterly until disposed. When the divestiture represents a strategic shift that has (or will have) a major effect on the Company's operations and financial results, the disposal is presented as a discontinued operation.

#### **Recently Issued Accounting Pronouncements**

#### Adopted as of December 31, 2024

#### Improvements to Reportable Segment Disclosures

In November 2023, the FASB issued guidance that modifies segment reporting disclosure requirements, primarily through enhanced disclosures about significant segment expenses. The guidance is effective for annual periods beginning after December 15, 2023 and interim periods beginning after December 15, 2024 using a retrospective transition method. Early adoption is permitted. The Company adopted the guidance on a retrospective basis when it became effective and has included the required disclosures in this 2024 Annual Report.

#### Not Yet Adopted as of December 31, 2024

#### Disaggregation of Income Statement Expenses

In November 2024, the FASB issued guidance to enhance disclosures related to, among other items, specified information about certain costs and expenses for commonly presented expense captions included in the financial statements. The guidance is effective for annual periods beginning after December 15, 2026, and interim reporting periods beginning after December 15, 2027 using either a prospective or retrospective transition method. Early adoption is permitted. The Company is in the process of determining the timing of adoption and assessing the overall impact of adopting this guidance on its disclosures.

#### Codification Amendments in Response to the SEC's Disclosure Update and Simplification Initiative

In October 2023, the FASB issued guidance that amends certain disclosure and presentation requirements related to the statement of cash flows, accounting changes and error corrections, earnings per share, interim reporting, commitments, debt, equity, derivatives, transfers and services and various industry specific guidance. For entities subject to the SEC's existing disclosure requirements, the effective date for each amendment will be the date on which the SEC's removal of that related disclosure from Regulation S-X or Regulation S-K becomes effective. However, if by June 30, 2027, the SEC has not removed the existing disclosure requirements, the amendments will not become effective. Early adoption is not permitted. The Company intends to adopt the guidance when it becomes effective and will include the required disclosures in its applicable Quarterly Report on Form 10-Q and or Annual Report on Form 10-K, dependent upon the timing of the SEC's removal of the applicable disclosures from Regulation S-X or Regulation S-X or Regulation S-K.

# NOTES TO CONSOLIDATED FINANCIAL STATEMENTS (Continued)

# Improvements to Income Tax Disclosures

In December 2023, the FASB issued guidance to enhance income tax disclosures related to, among other items, rate reconciliation and income taxes paid. The guidance is effective for annual periods beginning after December 15, 2024. Early adoption is permitted. The Company intends to adopt the guidance when it becomes effective and will include the required disclosures in its Annual Report on Form 10-K for the year ending December 31, 2025.

### Note 3—Long-Lived Assets Impairment

During the third quarter of 2024, at the conclusion of the Company's historical peak rental season, there was a reduction in the cash flow projections in the Americas RAC and International RAC segments, indicating that the carrying values of their long-lived assets may not be recoverable. The reduction was largely attributed to the acceleration of the rental fleet rotation in the segments, where shortening the useful life reduced the potential future cash flows expected to be earned from the fleet. Operating cash flow projections also deteriorated from delayed timing of operating cost improvements and longer timeframes associated with revenue maximization initiatives. As a result, the Company tested the recoverability of its long-lived assets, consisting of revenue earning vehicles, ROU assets and property and equipment (collectively, the "Long-Lived Assets") in its Americas RAC and International RAC segments by comparing the carrying values against undiscounted future cash flow projections and determined that an impairment existed.

Effective August 31, 2024, the Long-Lived Assets were written down to their estimated fair values. The fair value for revenue earning vehicles was determined using a market approach utilizing prices for similar assets in active markets. Fair value for ROU assets was determined using a discounted cash flow income approach considering estimated market rent. The fair value for property and equipment was determined using a market approach, where available, and where not available, a cost approach utilizing estimated replacement cost. This resulted in recognizing impairment charges of \$923 million and \$125 million against the Company's revenue earning vehicles and ROU assets, respectively. No impairment was recognized for property and equipment assets. The total impairment charge of \$1.0 billion is recorded in Long-Lived Assets impairment in the accompanying consolidated statement of operations for the year ended December 31, 2024, of which \$865 million and \$183 million related to the Americas RAC and International RAC segments, respectively.

Further changes in market conditions or the performance of our long-lived assets could result in an additional impairment charge.

# Note 4—Divestitures

#### Sales of Non-vehicle Capital Assets

In 2019, the Company substantially completed the sale of certain non-vehicle capital assets constituting real property, in an eminent domain proceeding, in its Americas RAC segment. In 2023, the Company received additional cash from the sale upon final resolution of the eminent domain proceeding and recognized an additional \$29 million pre-tax gain on the sale, which is included in (gain) on sale of non-vehicle capital assets in the accompanying consolidated statement of operations for the year ended December 31, 2023.

In 2023, the Company sold and leased back its Los Angeles, California airport location in its Americas RAC segment. The transaction qualified for sale-leaseback accounting. The Company recognized a pre-tax gain of \$133 million based on the difference in the sale amount of \$143 million less \$9 million net book value of assets sold and \$1 million in selling costs, which is included in (gain) on sale of non-vehicle capital assets in the accompanying consolidated statement of operations for the year ended December 31, 2023. The leaseback is classified as an operating lease with a term of 36 months.

# NOTES TO CONSOLIDATED FINANCIAL STATEMENTS (Continued)

### Note 5—Revenue Earning Vehicles

The components of revenue earning vehicles, net are as follows:

|  |       | December 31, |         |  |  |  |  |  |
|--|-------|--------------|---------|--|--|--|--|--|
| <u>(In millions)</u>                                       | 2024  |              | 2023    |  |  |  |  |  |
| Revenue earning vehicles                                   | \$ 12 | 424 \$       | 16,164  |  |  |  |  |  |
| Less accumulated depreciation                              | (     | 751)         | (2,155) |  |  |  |  |  |
|  | 11,   | 673          | 14,009  |  |  |  |  |  |
| Revenue earning vehicles held for sale, net <sup>(1)</sup> |       | 290          | 642     |  |  |  |  |  |
| Revenue earning vehicles, net <sup>(2)</sup>               | \$ 11 | 963 \$       | 14,651  |  |  |  |  |  |

(1) Represents the carrying amount of vehicles classified as held for sale as of the respective balance sheet date. As of December 31, 2023, also includes the First EV Disposal Group, as defined and disclosed below.

(2) As of December 31, 2024, includes an impairment charge recognized against the Company's revenue earnings vehicles in the third quarter of 2024. See Note 3, "Long-Lived Assets Impairment," for further details.

Depreciation of revenue earning vehicles and lease charges, net includes the following:

|  | <br>Years ended December 31, |    |       |    | Ι,      |  |
|--|------------------------------|----|-------|----|---------|--|
| <u>(In millions)</u>   | 2024                         |    | 2023  |    | 2022    |  |
| Depreciation of revenue earning vehicles                           | \$<br>2,896                  | \$ | 1,853 | \$ | 1,806   |  |
| (Gain) loss on disposal of revenue earning vehicles <sup>(1)</sup> | 673                          |    | 157   |    | (1,125) |  |
| Rents paid for vehicles leased                                     | 42                           |    | 29    |    | 20      |  |
| Depreciation of revenue earning vehicles and lease charges, net    | \$<br>3,611                  | \$ | 2,039 | \$ | 701     |  |

 Includes the write-down to fair value for vehicles classified as held for sale, including the EV Disposal Groups, as defined and disclosed below, for the years ended December 31, 2024 and 2023.

# Electric Vehicles Held for Sale

In December 2023, the Company identified a group of EVs in the Americas RAC segment (the "First EV Disposal Group") that it desired to sell. In March 2024, the Company identified an incremental group of EVs in the Americas RAC and International RAC segments (together with the First EV Disposal Group, the "EV Disposal Groups") that it also desired to sell. The EV Disposal Groups were in response to management's determination that the supply of EVs exceeded customer demand, elevated EV damage and collision costs, and a decline in EV residual values. As a result, the EV Disposal Groups were classified as held for sale. As of December 31, 2024, the sale of the EV Disposal Groups was substantially complete. During the year ended December 31, 2024, the Company incurred incremental charges, primarily in the first half of 2024, of \$175 million for the write-down on the vehicles, of which \$164 million and \$11 million are associated with the Americas RAC and International RAC segments, respectively, and \$48 million for losses incurred on the vehicles sold, primarily in the Americas RAC segment, which amounts are included in depreciation of revenue earning vehicles and lease charges, net in the accompanying consolidated statement of operations. The aggregate carrying value of the First EV Disposal Group of \$542 million is included in revenue earning vehicles, net in the accompanying consolidated balance sheet as of December 31, 2023.

# Note 6—Goodwill and Intangible Assets, Net

#### Recoverability of Goodwill and Indefinite-lived Intangible Assets

On an annual basis as of October 1, and at interim periods when circumstances require as a result of a triggering event as defined by ASC 350 -Intangibles, Goodwill and Other, the Company tests the recoverability of its goodwill and indefinite-lived intangible assets by performing an impairment analysis. An impairment is deemed to exist if the carrying value of goodwill or indefinite-lived intangible assets exceed their fair value as determined using Level 3

# NOTES TO CONSOLIDATED FINANCIAL STATEMENTS (Continued)

inputs under the U.S. GAAP fair value hierarchy. The reviews of fair value involve judgment and estimates, including projected revenues, long-term growth rates, royalty rates and discount rates.

The Company performed the goodwill impairment analyses using the income approach, a measurement using Level 3 inputs under the U.S. GAAP fair value hierarchy. In performing the impairment analyses, the weighted-average cost of capital used in the discounted cash flow model was calculated based upon the fair value of the Company's debt and share price with a debt-to-equity ratio comparable to the vehicle rental car industry. This present value model requires management to estimate future cash flows and forecasted EBITDA margins and capital investments of each reporting unit. The assumptions the Company used to estimate future cash flows and EBITDA margins are consistent with the assumptions that the reporting units use for internal planning purposes, which the Company believes would be generally consistent with that of a market participant. The discount rate used for each reporting unit ranged from 13.0% to 20.0%. Each of the Company's reporting units had a fair value that exceeded its respective carrying value, the lowest of which was greater than 25%.

The Company performed the intangible impairment analyses for indefinite-lived intangible assets using the relief-from-royalty income approach, a measurement using Level 3 inputs under the U.S. GAAP fair value hierarchy. The Company considered consistent factors as described above related to goodwill in addition to royalty rates. The assumptions the Company uses to estimate royalty rates are consistent with the assumptions that the reporting units use for internal planning purposes, which the Company believes would be generally consistent with that of a market participant. The discount rate used for each indefinite-lived intangible ranged from 12.0% to 20.0%. Each of the Company's indefinite-lived intangible assets had fair values that exceeded their respective carrying values by more than 25%, except for the Dollar and Thrifty tradename in the Company's U.S. RAC segment which was in excess by 10% of the carrying value of \$934 million.

Further deterioration in the Company's cash flows or the weighted average cost of capital assumptions may result in an impairment charge to earnings in future quarters. The Company will continue to closely monitor actual results versus its expectations and the resulting impact to its assumptions about future estimated cash flows and the weighted average cost of capital. If the Company's expectations of the operating results, both in magnitude or timing, do not materialize, or if its weighted average cost of capital increases, the Company may be required to record goodwill and indefinite-lived intangible asset impairment charges, which could be material.

# Goodwill

The following summarizes the changes in the Company's goodwill by segment:

| <u>(In millions)</u>                                  | <br>Americas RAC<br>segment |    | nternational RAC segment | <br>Total   |
|---|-----------------------------|----|--------------------------|-------------|
| Balance as of January 1, 2024                         |                             |    |                          |             |
| Goodwill  | \$<br>1,028                 | \$ | 236                      | \$<br>1,264 |
| Accumulated impairment losses                         | —                           |    | (220)                    | (220)       |
|   | 1,028                       |    | 16                       | 1,044       |
|   |                             |    |                          |             |
| Goodwill disposal and other changes during the period | _                           |    | _                        | _           |
|   |                             |    |                          |             |
| Balance as of December 31, 2024                       |                             |    |                          |             |
| Goodwill  | 1,028                       |    | 236                      | 1,264       |
| Accumulated impairment losses                         |                             |    | (220)                    | (220)       |
|   | \$<br>1,028                 | \$ | 16                       | \$<br>1,044 |



# NOTES TO CONSOLIDATED FINANCIAL STATEMENTS (Continued)

| (In millions)   |    | ericas RAC<br>segment | International RAC segment | Total       |
|---|----|-----------------------|---------------------------|-------------|
| Balance as of January 1, 2023                         | -  |                       |                           |             |
| Goodwill  | \$ | 1,028                 | \$ 236                    | \$<br>1,264 |
| Accumulated impairment losses                         |    | —                     | (220)                     | (220)       |
|   |    | 1,028                 | 16                        | 1,044       |
|   |    |                       |                           |             |
| Goodwill disposal and other changes during the period |    |                       | _                         | _           |
|   |    |                       |                           |             |
| Balance as of December 31, 2023                       |    |                       |                           |             |
| Goodwill  |    | 1,028                 | 236                       | 1,264       |
| Accumulated impairment losses                         |    |                       | (220)                     | (220)       |
|   | \$ | 1,028                 | \$ 16                     | \$<br>1,044 |

# Intangible Assets, Net

Intangible assets, net, consists of the following major classes:

|                                     | December 31, 2024           |                             |                          |  |  |  |  |  |  |
|-------------------------------------|-----------------------------|-----------------------------|--------------------------|--|--|--|--|--|--|
| <u>(In millions)</u>                | Gross<br>Carrying<br>Amount | Accumulated<br>Amortization | Net<br>Carrying<br>Value |  |  |  |  |  |  |
| Amortizable intangible assets:      |                             |                             |                          |  |  |  |  |  |  |
| Customer-related                    | \$ 269                      | \$ (269)                    | \$ —                     |  |  |  |  |  |  |
| Concession rights                   | 407                         | (407)                       |                          |  |  |  |  |  |  |
| Technology-related intangibles      | 236                         | (202)                       | 34                       |  |  |  |  |  |  |
| Other <sup>(1)</sup>                | 36                          | (35)                        | 1                        |  |  |  |  |  |  |
| Total                               | 948                         | (913)                       | 35                       |  |  |  |  |  |  |
| Indefinite-lived intangible assets: |                             |                             |                          |  |  |  |  |  |  |
| Tradenames <sup>(2)</sup>           | 2,794                       | _                           | 2,794                    |  |  |  |  |  |  |
| Other <sup>(3)</sup>                | 23                          | —                           | 23                       |  |  |  |  |  |  |
| Total                               | 2,817                       |                             | 2,817                    |  |  |  |  |  |  |
| Total intangible assets, net        | \$ 3,765                    | \$ (913)                    | \$ 2,852                 |  |  |  |  |  |  |



# NOTES TO CONSOLIDATED FINANCIAL STATEMENTS (Continued)

|                                     | _  | December 31, 2023           |                             |                          |  |  |  |  |  |
|-------------------------------------|----|-----------------------------|-----------------------------|--------------------------|--|--|--|--|--|
| <u>(In millions)</u>                |    | Gross<br>Carrying<br>Amount | Accumulated<br>Amortization | Net<br>Carrying<br>Value |  |  |  |  |  |
| Amortizable intangible assets:      |    |                             |                             |                          |  |  |  |  |  |
| Customer-related                    | \$ | 269                         | \$ (269)                    | \$ —                     |  |  |  |  |  |
| Concession rights                   |    | 407                         | (406)                       | 1                        |  |  |  |  |  |
| Technology-related intangibles      |    | 342                         | (300)                       | 42                       |  |  |  |  |  |
| Other <sup>(1)</sup>                |    | 38                          | (36)                        | 2                        |  |  |  |  |  |
| Total                               | _  | 1,056                       | (1,011)                     | 45                       |  |  |  |  |  |
| Indefinite-lived intangible assets: |    |                             |                             |                          |  |  |  |  |  |
| Tradenames <sup>(2)</sup>           |    | 2,794                       | _                           | 2,794                    |  |  |  |  |  |
| Other <sup>(3)</sup>                |    | 24                          | _                           | 24                       |  |  |  |  |  |
| Total                               |    | 2,818                       |                             | 2,818                    |  |  |  |  |  |
| Total intangible assets, net        | \$ | 3,874                       | \$ (1,011)                  | \$ 2,863                 |  |  |  |  |  |
|                                     |    |                             |                             |                          |  |  |  |  |  |

(1) Other amortizable intangible assets primarily include reacquired franchise rights.

(2) As of December 31, 2024 and 2023, \$2.2 billion was recorded in the Company's Americas RAC segment and \$600 million in the Company's International RAC segment.

(3) Other indefinite-lived intangible assets primarily consist of reacquired franchise rights.

|                                   | Years Ended December 31, |    |      |    |      |
|-----------------------------------|--------------------------|----|------|----|------|
| <u>(In millions)</u>              | <br>2024                 |    | 2023 |    | 2022 |
| Amortization of intangible assets | \$<br>25                 | \$ | 48   | \$ | 45   |

The following table summarizes the Company's expected amortization expense based on its amortizable intangible assets as of December 31, 2024:

| <u>(In millions)</u>                |          |
|-------------------------------------|----------|
| 2025                                | \$<br>22 |
| 2026                                | 10       |
| 2027                                | 3        |
| 2028                                | —        |
| 2029                                | —        |
| After 2029                          | _        |
| Total expected amortization expense | 35       |

# Note 7—Debt

The Company's debt, including its available credit facilities, consists of the following (\$ in millions) as of December 31, 2024 and 2023:

| <u>Facility</u>  | Weighted-Average<br>Interest Rate as of<br>December 31, 2024 | Fixed or<br>Floating<br>Interest<br>Rate | Maturity | D  | ecember 31,<br>2024 | D  | ecember 31,<br>2023 |
|------------------|--|--|----------|----|---------------------|----|---------------------|
| Non-Vehicle Debt |  |  |          |    |                     |    |                     |
| First Lien RCF   | 8.17%  | Floating                                 | 6/2026   | \$ | 175                 | \$ | _                   |
| Term B Loan      | 8.18%  | Floating                                 | 6/2028   |    | 1,255               |    | 1,268               |

# NOTES TO CONSOLIDATED FINANCIAL STATEMENTS (Continued)

| Facility   | Weighted-Average<br>Interest Rate as of<br>December 31, 2024 | Fixed or<br>Floating<br>Interest<br>Rate | Maturity         | December 31,<br>2024 | December 31,<br>2023 |
|--|--|--|------------------|----------------------|----------------------|
| Incremental Term B Loan  | 8.29%  | Floating                                 | 6/2028           | 495                  | 500                  |
| Term C Loan  | 8.18%  | Floating                                 | 6/2028           | 245                  | 245                  |
| First Lien Senior Notes <sup>(1)</sup>                                       | 12.63%   | Fixed                                    | 7/2029           | 1,250                |                      |
| Exchangeable Notes <sup>(2)</sup>  | 8.00%  | Fixed                                    | 7/2029           | 250                  | _                    |
| Senior Notes Due 2026  | 4.63%  | Fixed                                    | 12/2026          | 500                  | 500                  |
| Senior Notes Due 2029  | 5.00%  | Fixed                                    | 12/2029          | 1,000                | 1,000                |
| Other Non-Vehicle Debt <sup>(3)</sup>  | 15.76%   | Fixed                                    | Various          |                      | 2                    |
| Unamortized Debt Issuance Costs and Net<br>(Discount) Premium <sup>(4)</sup> |  |  |                  | (66)                 | (66)                 |
| Total Non-Vehicle Debt   |  |  |                  | 5,104                | 3,449                |
| Vehicle Debt   |  |  |                  | - , -                | -, -                 |
| HVF III U.S. ABS Program   |  |  |                  |                      |                      |
| HVF III U.S. Vehicle Variable Funding Notes                                  |  |  |                  |                      |                      |
| HVF III Series 2021-A Class A <sup>(5)</sup>                                 | 6.11%  | Floating                                 | 4/2026           | 2,162                | 1,492                |
| HVF III Series 2021-A Class B <sup>(5)</sup>                                 | 9.44%  | Fixed                                    | 8/2025           | 188                  | 188                  |
|  | 0.1170   | T MOU                                    | 0,2020           | 2,350                | 1,680                |
| HVF III U.S. Vehicle Medium Term Notes                                       |  |  |                  | 2,000                | 1,000                |
| HVF III Series 2021-1 <sup>(5)</sup>   | N/A  | Fixed                                    | 12/2024          | _                    | 2,000                |
| HVF III Series 2021-2 <sup>(5)</sup>   | 2.12%  | Fixed                                    | 12/2026          | 2,000                | 2,000                |
| HVF III Series 2022-1 <sup>(5)</sup>   | 2.44%  | Fixed                                    | 6/2025           | 750                  | 750                  |
| HVF III Series 2022-2 <sup>(5)</sup>   | 2.78%  | Fixed                                    | 6/2027           | 750                  | 750                  |
| HVF III Series 2022-3 <sup>(5)</sup>   | N/A  | Fixed                                    | 3/2024           |                      | 192                  |
| HVF III Series 2022-4 <sup>(5)</sup>   | 4.22%  | Fixed                                    | 9/2025           | 667                  | 667                  |
| HVF III Series 2022-5 <sup>(5)</sup>   | 4.39%  | Fixed                                    | 9/2027           | 364                  | 364                  |
| HVF III Series 2023-1 <sup>(5)</sup>   | 6.17%  | Fixed                                    | 6/2026           | 500                  | 500                  |
| HVF III Series 2023-2 <sup>(5)</sup>   | 6.30%  | Fixed                                    | 9/2028           | 300                  | 300                  |
| HVF III Series 2023-3 <sup>(5)</sup>   | 6.46%  | Fixed                                    | 2/2027           | 500                  | 500                  |
| HVF III Series 2023-4 <sup>(5)</sup>   | 6.66%  | Fixed                                    | 3/2029           | 500                  | 500                  |
| HVF III Series 2024-1 <sup>(5)</sup>   | 5.98%  | Fixed                                    | 1/2028           | 375                  |                      |
| HVF III Series 2024-2 <sup>(5)</sup>   | 6.03%  | Fixed                                    | 1/2020           | 375                  | _                    |
|  | 0.0070   | TIXCU                                    | 1/2000           | 7,081                | 8,523                |
| Vehicle Debt - Other   |  |  |                  | 7,001                | 0,020                |
| European ABS <sup>(5)</sup>  | 4.71%  | Floating                                 | 3/2026           | 1,037                | 1,205                |
| Hertz Canadian Securitization <sup>(5)</sup>                                 | 5.36%  | Floating                                 | 4/2026           | 292                  | 350                  |
| Australian Securitization <sup>(5)</sup>                                     | 5.98%  | Floating                                 | 6/2026           | 207                  | 203                  |
| New Zealand RCF  | 7.35%  | Floating                                 | 8/2026           | 63                   | 70                   |
| U.K. Financing Facility  | 7.35%  | Floating                                 | 1/2025 - 11/2028 | 153                  | 173                  |
| Other Vehicle Debt <sup>(6)</sup>  | 6.69%  | Floating                                 | 1/2025 - 7/2028  | 97                   | 110                  |
|  | 0.0370   | rioaung                                  | 1/2020 - 1/2020  | 1,849                | 2,111                |
| Unamortized Debt Issuance Costs and Net<br>(Discount) Premium                |  |  |                  | (49)                 | (72)                 |
| Total Vehicle Debt   |  |  |                  | 11,231               | 12,242               |
|  |  |  |                  |                      | \$ 15,691            |
| Total Debt   |  |  |                  | φ 10,000             | φ 15,031             |

# NOTES TO CONSOLIDATED FINANCIAL STATEMENTS (Continued)

#### N/A - Not applicable

- (1) The effective interest rate as of December 31, 2024, inclusive of the First Lien Senior Notes issued in June 2024 and December 2024, as disclosed below, was approximately 10.5%.
- (2) The effective interest rate as of December 31, 2024, inclusive of the bifurcated Exchange Feature, as disclosed below, and PIK interest, was approximately 15.0%.
- (3) Other non-vehicle debt is primarily comprised of \$1 million in finance lease obligations as of December 31, 2023.
- (4) Includes approximately \$9 million of unamortized debt issuances costs associated with the Exchangeable Notes as of December 31, 2024.
- (5) Maturity reference is to the earlier "expected final maturity date" as opposed to the subsequent "legal final maturity date." The expected final maturity date is the date by which Hertz and investors in the relevant indebtedness originally expect the outstanding principal of the relevant indebtedness to be repaid in full. The legal final maturity date is the date on which the outstanding principal of the relevant indebtedness is legally due and payable in full.
- (6) Other vehicle debt is primarily comprised of \$94 million and \$104 million in finance lease obligations as of December 31, 2024 and 2023, respectively.

#### Non-Vehicle Debt

#### First Lien Credit Agreement

*First Lien RCF:* As of December 31, 2024, ABR Loans and Canadian Prime Rate Loans, as defined under the First Lien Credit Agreement, bear interest at the relevant benchmark rate plus an applicable margin of 2.50%. In addition, the pricing for U.S. dollar, Eurodollar, Sterling and Canadian dollar loans are equal to a local currency benchmark plus a margin of 3.50%. The above referenced margins are dependent upon Hertz's consolidated total corporate leverage ratio, as defined in the First Lien Credit Agreement. The First Lien RCF matures on June 30, 2026.

In April 2024, the First Lien Credit Agreement, which requires Hertz to comply with a financial covenant consisting of a ratio of first lien debt to Consolidated EBITDA, as defined within the First Lien Credit Agreement, which may be materially different than Adjusted Corporate EBITDA presented in Part II, Item 7 of this Annual Report, was amended. Amendment No. 8 required a ratio of less than or equal to 5.0x in the second and third quarters of 2024 and requires 4.75x in the fourth quarter of 2024 and the first quarter of 2025. Amendment No. 8 also contained a minimum liquidity covenant of \$400 million for each month ending in the second and third quarters of 2024 and \$500 million for each month ending in the fourth quarter of 2024 and the first quarter of 2025. Liquidity as defined in the First Lien Credit Agreement may be materially different than corporate liquidity presented in Part II, Item 7 of this 2024 Annual Report. Amendment No. 8 also adds certain limitations on Restricted Payments and Permitted Investments (each as defined in the First Lien Credit Agreement). Under the terms of Amendment No. 8, the increased First Lien Ratio, minimum liquidity covenant, and limitations on Restricted Payments and Permitted Investments will sunset on the first day of the second quarter of 2025.

In July 2024, consistent with obligations arising from the issuance of the First Lien Senior Notes and the Exchangeable Notes, as disclosed below, Hertz Holdings entered into a parent guarantee agreement with the administrative agent for the First Lien Credit Agreement. Prior to the issuance of each of the First Lien Senior Notes and the Exchangeable Notes, Hertz Holdings did not guarantee the obligations under the First Lien Credit Agreement.

# First Lien Senior Notes

In June 2024, Hertz issued \$750 million in aggregate principal amount of the First Lien Senior Notes, which are guaranteed by Hertz Holdings, Rental Car Intermediate Holdings, LLC and each of Hertz's direct and indirect U.S. subsidiaries that are guarantors under the First Lien Credit Agreement. The First Lien Senior Notes bear interest at a rate of 12.625% per annum payable semi-annually in arrears on January 15 and July 15 of each year, beginning in January 2025. The First Lien Senior Notes mature July 2029.

In December 2024, Hertz issued an additional \$500 million in aggregate principal amount of First Lien Senior Notes. The additional First Lien Senior Notes are the same class and series, and otherwise identical to, the First Lien Senior Notes issued in June 2024, as disclosed above.

#### NOTES TO CONSOLIDATED FINANCIAL STATEMENTS (Continued)

#### Exchangeable Notes

In June 2024, Hertz issued \$250 million in aggregate principal amount of the Exchangeable Notes, which are guaranteed by Hertz Holdings, Rental Car Intermediate Holdings, LLC and each of Hertz's direct and indirect U.S. subsidiaries that are guarantors under the First Lien Credit Agreement. The Exchangeable Notes bear PIK interest payable semi-annually in arrears on July 15 and January 15 of each year, beginning in January 2025. The Exchangeable Notes mature in July 2029, unless repurchased, redeemed or exchanged, in accordance with their terms prior to the Maturity Date.

Prior to April 15, 2029, the Exchangeable Notes will be exchangeable only upon satisfaction of certain conditions and during certain periods. Thereafter, the Exchangeable Notes will be exchangeable at any time until the close of business on the second scheduled trading day immediately preceding the Maturity Date. The Exchangeable Notes will be exchangeable by holders into shares of Hertz Global common stock, cash or a combination of common stock and cash, at the Company's election, at an initial exchange rate of 150.9388 shares per \$1,000 principal amount of Exchangeable Notes, corresponding to an initial exchange price of \$6.6252 per share, subject to adjustment upon the occurrence of certain events.

The Company may redeem the Exchangeable Notes on or after July 20, 2027 and on or prior to the 31st scheduled trading day immediately preceding the Maturity Date, if the last reported sale price per share of Hertz Global common stock has been at least 250% of the exchange price for the Exchangeable Notes for certain specified periods. The Company may redeem all (but not part) of the Exchangeable Notes at a cash redemption price equal to the initial principal amount of the Exchangeable Notes to be redeemed plus PIK interest on such Exchangeable Notes for each interest payment date occurring on or prior to the redemption date plus accrued and unpaid PIK interest on such Exchangeable Notes to, but not including, the redemption date.

At the time of issuance, certain investors affiliated with CK Amarillo, which is an affiliate of Hertz Holdings, purchased approximately \$44 million of the Exchangeable Notes. In addition, in December 2024, Hertz paid certain investors affiliated with CK Amarillo approximately \$1 million in consent fees in exchange for such investors tendering their consents, in a consent solicitation of holders of the Exchangeable Notes, to amend certain provisions of the indenture governing the Exchangeable Notes. Refer to Note 16, "Related Party Transactions," for further details.

Upon issuance, the Company bifurcated the Exchange Feature from the Exchangeable Notes for accounting purposes utilizing applicable guidance. As a result, the Company recognized a debt discount of \$68 million within non-vehicle debt, representing the initial fair value of the Exchange Feature. As of December 31, 2024, the fair value of the Exchange Feature was \$61 million. Refer to Note 13, "Fair Value Measurements," for further details.

The net carrying amount of the Exchangeable Notes consists of the following:

| <u>(In millions)</u>   | Decembe | er 31, 2024 |
|--|---------|-------------|
| Principal  | \$      | 250         |
| Unamortized debt discount and debt issuance costs <sup>(1)</sup> |         | (71)        |
| Net carrying amount  | \$      | 179         |

(1) The debt discount is amortized to non-vehicle interest expense over the term of the Exchangeable Notes using the effective interest method.

# NOTES TO CONSOLIDATED FINANCIAL STATEMENTS (Continued)

The Company recognized interest expense associated with the Exchangeable Notes as follows below for the year ended December 31, 2024. There was no interest expense recognized for the years ending December 31, 2023 and 2022.

|  | Year ended I | December 31, |
|--|--------------|--------------|
| <u>(In millions)</u>   | 20           | 24           |
| Contractual interest expense                                 | \$           | 10           |
| Amortization of debt discount and debt issuance costs        |              | 4            |
| (Gain) loss on fair value of Exchange Feature <sup>(1)</sup> |              | (7)          |
| Total  | \$           | 7            |

(1) Refer also to Note 13, "Fair Value Measurements."

# Vehicle Debt

#### HVF III U.S. ABS Program

In June 2021, Hertz established the HVF III securitization platform (the "HVF III U.S. ABS Program") to facilitate its financing activities relating to vehicles used by Hertz in the U.S. vehicle rental operations. HVF III is the issuer of variable funding notes and medium-term notes under the HVF III U.S. ABS Program. HVF III entered into a base indenture that permits it to issue term and variable funding rental car asset-backed securities, secured by a collateral pool consisting primarily of the rental vehicles used in the Company's U.S. vehicle rental operations and the related incentive and repurchase program vehicle receivables. Within each series of HVF III U.S. Vehicle Medium Term Notes, the issued notes are subordinated based on class.

From time to time, Hertz or any of its subsidiaries (all affiliates of HVF III), at their discretion, may purchase and retain any part or portion of an issued notes' series or class within a series under the HVF III U.S. ABS Program depending on market conditions and other factors at the time of issuance. In addition, any retained notes issued under the HVF III U.S. ABS Program may be sold to third parties at a subsequent date or may be sold and repurchased under the Repurchase Facilities, as disclosed below, in each case, depending on market conditions and other factors at the time.

References to the HVF III U.S. ABS Program include HVF III's U.S. Vehicle Variable Funding Notes and HVF III's U.S. Vehicle Medium Term Notes.

# HVF III U.S. Vehicle Variable Funding Notes

# HVF III Series 2021-A Notes

In April 2024, HVF III amended the HVF III Series 2021-A Notes to extend the maturity of the Class A Notes to April 2026.

In May 2024, HVF III amended the HVF III Series 2021-A Notes to reduce the Tesla concentration limit.

# HVF III U.S. Vehicle Medium Term Notes

# HVF III Series 2024-1 Notes and Series 2024-2 Notes

In July 2024, HVF III issued the Series 2024-1 Notes (Class A, Class B, Class C and Class D) and Series 2024-2 Notes (Class A, Class B, Class C and Class D) each in aggregate principal amounts of \$375 million with maturity dates of January 2028 and January 2030, respectively. There is subordination within each of the preceding series based on class.

#### NOTES TO CONSOLIDATED FINANCIAL STATEMENTS (Continued)

#### Vehicle Debt-Other

#### European ABS

The European ABS is the primary vehicle financing facility for the Company's vehicle rental operations in France, the Netherlands, Germany, Spain and Italy. The lenders under the European ABS have been granted a security interest in the owned rental vehicles used in the Company's vehicle rental operations in these countries and certain contractual rights related to such vehicles.

In April 2024, International Fleet Financing No. 2 BV ("IFF No. 2"), an indirect, special purpose subsidiary of Hertz, amended the European ABS to increase the aggregate maximum borrowings from €1.2 billion to €1.3 billion.

In June 2024, the European ABS was amended to (i) incorporate the Belgium fleet within the European ABS financing structure and (ii) make certain other administrative amendments and revisions for the incorporation of the Belgian fleet. The aggregate maximum borrowings available under the European ABS remain unchanged after giving effect to the aforementioned amendments and revisions.

#### Hertz Canadian Securitization

Hertz maintains a financing through TCL Funding Limited Partnership, a bankruptcy remote, indirect, wholly owned, special purpose subsidiary of Hertz, for the purpose of financing its rental car fleet operations in Canada (the "Hertz Canadian Securitization").

In April 2024, the Hertz Canadian Securitization was amended to extend the maturity date to April 2026.

#### Australian Securitization

Hertz maintains a financing through HA Fleet Pty. Limited, an indirect wholly owned subsidiary of Hertz, for the purpose of financing its rental car fleet operations in Australia (the "Australian Securitization"). HA Fleet Pty. Limited serves as the issuer under the Australian Securitization. The lender under the Australian Securitization has been granted a security interest primarily in the owned rental vehicles used in its vehicle rental operations in Australia and certain contractual rights related to such vehicles.

In July 2024, the Australian Securitization was amended to extend the maturity date to June 2026.

#### New Zealand RCF

Hertz maintains a financing through Hertz New Zealand Holdings Limited ("Hertz New Zealand"), an indirect wholly owned subsidiary of Hertz, for the purpose of financing its rental car fleet operations in New Zealand. Hertz New Zealand is the borrower under a credit agreement that provides for aggregate maximum borrowings on a revolving basis under an asset-based revolving credit facility (the "New Zealand RCF").

In September 2024, the New Zealand RCF was amended to extend the maturity date to August 2026.

#### U.K. Financing Facility

In July 2024, the U.K. Financing Facility was amended to increase aggregate maximum borrowings from £135 million to £170 million and to extend the maturity date to May 2025.

#### U.K. ABS

In December 2024, HFF entered into the U.K. ABS, which provides for aggregate maximum borrowings of £145 million and matures in December 2026. The U.K. ABS is intended to be the primary vehicle financing facility for the Company's vehicle rental fleet in the U.K., in which the lenders under the U.K. ABS are granted a security

# NOTES TO CONSOLIDATED FINANCIAL STATEMENTS (Continued)

interest in the owned rental vehicles used in the Company's vehicle rental operations in the U.K. and certain contractual rights related to such vehicles. As of December 31, 2024, the U.K. ABS has not been funded and no capacity is available. As of January 31, 2025, the U.K. ABS has committed capacity of £145 million.

#### Maturities

As of December 31, 2024, the nominal amounts of maturities of debt for each of the years ending December 31 are as follows:

| <u>(In millions)</u>   | 2025        | 2026        | 2027        | 2028        | 2029        | After 2029 |
|------------------------|-------------|-------------|-------------|-------------|-------------|------------|
| Other Non-Vehicle Debt | \$<br>18    | \$<br>693   | \$<br>18    | \$<br>1,941 | \$<br>2,250 | \$<br>—    |
| Exchangeable Notes     |             |             |             | —           | 250         | _          |
| Total Non-Vehicle Debt | 18          | 693         | 18          | 1,941       | 2,500       |            |
| Vehicle Debt           | 1,697       | 6,682       | 1,639       | 636         | 563         | 63         |
| Total                  | \$<br>1,715 | \$<br>7,375 | \$<br>1,657 | \$<br>2,577 | \$<br>3,063 | \$<br>63   |

The Company has reviewed its debt facilities and determined that it is probable that the Company will be able, and has the intent, to refinance these facilities at such times as the Company determines appropriate prior to their respective maturities.

#### Borrowing Capacity and Availability

Borrowing capacity and availability comes from the Company's revolving credit facilities, which are a combination of variable funding assetbacked securitization facilities, cash-flow based revolving credit facilities, asset-based revolving credit facilities and the First Lien RCF. Creditors under each such asset-backed securitization facility and asset-based revolving credit facility have a claim on a specific pool of assets as collateral. With respect to each such asset-backed securitization facility and asset-based revolving credit facility, the Company refers to the amount of debt it can borrow given a certain pool of assets as the borrowing base.

The Company refers to "Remaining Capacity" as the maximum principal amount of debt permitted to be outstanding under the respective facility (i.e., with respect to a variable funding asset-backed securitization facility or asset-based revolving credit facility, the amount of debt the Company could borrow assuming it possessed sufficient assets as collateral) less the principal amount of debt then-outstanding under such facility and, in the case of the First Lien RCF, less any issued standby letters of credit. With respect to a variable funding asset-backed securitization facility or asset-based revolving credit facility, the Company refers to "Availability Under Borrowing Base Limitation" as the lower of Remaining Capacity or the borrowing base less the principal amount of debt then-outstanding under such facility (i.e., the amount of debt that can be borrowed given the collateral possessed at such time).

113

# NOTES TO CONSOLIDATED FINANCIAL STATEMENTS (Continued)

The following facilities were available to the Company as of December 31, 2024 and are presented net of any outstanding letters of credit:

| <u>(In millions)</u>          | Remaining<br>Capacity | Borro | oility Under<br>wing Base<br>nitation |
|-------------------------------|-----------------------|-------|---------------------------------------|
| Non-Vehicle Debt              |                       |       |                                       |
| First Lien RCF                | \$<br>1,251           | \$    | 1,251                                 |
| Total Non-Vehicle Debt        | 1,251                 |       | 1,251                                 |
| Vehicle Debt                  |                       |       |                                       |
| HVF III Series 2021-A         | 1,603                 |       | _                                     |
| European ABS                  | 307                   |       | _                                     |
| Hertz Canadian Securitization | 38                    |       | _                                     |
| Australian Securitization     | 4                     |       |                                       |
| New Zealand RCF               | 5                     |       |                                       |
| U.K. Financing Facility       | 61                    |       |                                       |
| Other Vehicle Debt            | 49                    |       |                                       |
| Total Vehicle Debt            | 2,067                 |       |                                       |
| Total                         | \$<br>3,318           | \$    | 1,251                                 |

# Letters of Credit

As of December 31, 2024, there were outstanding standby letters of credit totaling \$835 million comprised primarily of \$574 million issued under the First Lien RCF and \$245 million issued under the Term C Loan. As of December 31, 2024, no capacity remained to issue additional letters of credit under the Term C Loan. Such letters of credit have been issued primarily to provide credit enhancement for the Company's asset-backed securitization facilities and to support the Company's insurance programs, as well as to support the Company's vehicle rental concessions and leaseholds. As of December 31, 2024, none of the issued letters of credit have been drawn upon.

#### Pledges Related to Vehicle Financing

Substantially all of the Company's revenue earning vehicles and certain related assets are owned by special purpose entities or are encumbered in favor of the lenders under the various credit facilities, other secured financings or asset-backed securities programs. None of the value of such assets (including the assets owned by Hertz Vehicle Financing III LLC, TCL Funding LP and each of the domestic and international subsidiaries that pledge vehicle and vehicle related assets as part of the Company's securitization programs) will be available to satisfy the claims of non-vehicle secured or unsecured creditors unless the vehicle related secured creditors under the securitization programs are paid in full.

The Company has a 25% ownership interest in IFF No. 2, whose sole purpose is to provide commitments to lend under the European ABS in various currencies subject to borrowing bases comprised of revenue earning vehicles and related assets of certain of Hertz International, Ltd.'s subsidiaries. IFF No. 2 is a VIE and the Company is the primary beneficiary, therefore, the assets, liabilities and results of operations of IFF No. 2 are included in the accompanying consolidated financial statements. As of December 31, 2024 and 2023, IFF No. 2 had total assets of \$1.4 billion and \$1.7 billion, respectively, comprised primarily of intercompany receivables, and total liabilities of \$1.4 billion and \$1.7 billion, respectively, comprised primarily of metric.

In November 2024, the Company incorporated HFF as a special purpose orphan entity. HFF provides a vehicle financing facility for the Company's vehicle rental fleet in the U.K. through the U.K. ABS, which was entered into in December 2024, as disclosed above. HFF is a VIE and the Company is the primary beneficiary, therefore, the assets, liabilities and results of operations of HFF are included in the accompanying consolidated financial

### NOTES TO CONSOLIDATED FINANCIAL STATEMENTS (Continued)

statements. As of December 31, 2024, HFF had total assets of \$2 million comprised primarily of deferred financing costs and total liabilities of \$2 million comprised primarily of accrued liabilities.

#### **Covenant Compliance**

The First Lien Credit Agreement requires Hertz to comply with the following financial covenant: a First Lien Ratio, which requires a ratio of less than or equal to 3.0x in the first and last quarters of the calendar year and 3.5x in the second and third quarters of the calendar year. Amendment No. 8 temporarily increases the First Lien Ratio and contains a minimum liquidity covenant for each fiscal quarter beginning in the second quarter of 2024 and sunsets on the first day of the second quarter of 2025, as disclosed above. As of December 31, 2024, Hertz was in compliance with the First Lien Ratio, as temporarily amended.

Additionally, the Corporate Indebtedness contains customary affirmative covenants including, among other things, the delivery of quarterly and annual financial statements and/or compliance certificates, and covenants related to conduct of business, maintenance of property and insurance, compliance with environmental laws and, where applicable, the granting of security interests for the benefit of the secured parties under the applicable agreements on after-acquired real property, fixtures and future subsidiaries.

The terms of the Corporate Indebtedness contain covenants limiting the ability of Hertz and its restricted subsidiaries to: incur or guarantee additional indebtedness; incur or guarantee secured indebtedness; pay dividends or distributions on, or redeem or repurchase, Hertz Global capital stock; make certain investments or other restricted payments; sell certain assets; transfer intellectual property to unrestricted subsidiaries; merge, consolidate or sell all or substantially all of its assets; and create restrictions on the ability of Hertz's restricted subsidiaries to pay dividends or other amounts to Hertz. As per the terms of the Corporate Indebtedness, these covenants are subject to a number of important and significant limitations, qualifications and exceptions.

As of December 31, 2024, the Company was in compliance with all covenants under the terms of the agreements governing the respective Corporate Indebtedness.

# Accrued Interest

As of December 31, 2024 and 2023, accrued interest was \$103 million and \$26 million, respectively, which is included in accrued liabilities in the accompanying consolidated balance sheets.

#### Restricted Net Assets

Hertz and certain of its subsidiaries are subject to contractual restrictions under the terms of its debt, including restrictions on the ability to pay dividends (directly or indirectly). As of December 31, 2024, the restricted net assets of the subsidiaries of Hertz and Hertz Global exceed 25% of their total consolidated net assets, respectively.

#### Note 8—Employee Retirement Benefits

The Company sponsors multiple domestic and international employee retirement benefit plans where benefits are based upon years of service and compensation. The Hertz Corporation Account Balance Defined Benefit Pension Plan (the "Hertz Retirement Plan") is the Company's U.S. cash balance plan, which was amended in 2014 to permanently discontinue future benefit accruals and participation under the plan for non-union employees. The majority of union employees have since discontinued participation in the Hertz Retirement Plan as the result of collective bargaining. Some of the Company's international subsidiaries have defined benefit retirement plans. In certain countries, when the subsidiaries make the required funding payments, they have no further obligations under such plans. The Company also sponsors defined contribution plans for certain eligible U.S. and international employees, where contributions are matched based on specific guidelines in the plans.

Management makes certain assumptions relating to discount rates, salary growth, long-term return on plan assets, retirement rates, mortality rates and other factors when determining amounts to be recognized. These assumptions

# NOTES TO CONSOLIDATED FINANCIAL STATEMENTS (Continued)

are reviewed annually by management, assisted by the enrolled actuary, and updated as warranted. The Company uses a December 31 measurement date for all of the plans and utilizes fair value to calculate the market-related value of pension assets for purposes of determining the expected return on plan assets and accounting for asset gains and losses.

Actual results that differ from the Company's assumptions are accumulated and amortized over future periods and, therefore, significant differences in actual experience or significant changes in assumptions would affect the Company's pension costs and obligations. The Company recognizes an asset for each over-funded plan and a liability for each underfunded plan in the consolidated balance sheets. Pension plan liabilities are revalued annually based on updated assumptions and information about the individuals covered by the plan. For pension plans, if accumulated actuarial gains and losses are in excess of a 10 percent corridor, the excess is amortized on a straight-line basis over the average remaining service period of active participants. Prior service cost is amortized on a straight-line basis from the date recognized over the average remaining service period of active participants, when applicable.

The tables below set forth the funded status and the net periodic pension cost of the Hertz Retirement Plan and the retirement plans for international operations ("Non-U.S."), together with amounts included in the accompanying consolidated balance sheets and statements of operations.

|   | Pension Benefits |     |      |     |       |    |      |  |
|---|------------------|-----|------|-----|-------|----|------|--|
|   | <br>U            | .S. |      | Non | -U.S. |    |      |  |
| <u>(In millions)</u>  | 2024             |     | 2023 |     | 2024  |    | 2023 |  |
| Change in Benefit Obligation                                |                  |     |      |     |       |    |      |  |
| Benefit obligation as of January 1                          | \$<br>373        | \$  | 371  | \$  | 191   | \$ | 172  |  |
| Service cost  | —                |     | —    |     | 1     |    | 1    |  |
| Interest cost   | 18               |     | 19   |     | 8     |    | 8    |  |
| Plan settlements  | (28)             |     | (21) |     | _     |    | —    |  |
| Benefits paid   | (3)              |     | (3)  |     | (8)   |    | (7)  |  |
| Foreign currency exchange rate translation                  | _                |     |      |     | (6)   |    | 10   |  |
| Actuarial (gain) loss                                       | (11)             |     | 7    |     | (17)  |    | 7    |  |
| Benefit obligation as of December 31                        | \$<br>349        | \$  | 373  | \$  | 169   | \$ | 191  |  |
| Change in Plan Assets                                       | <br>             |     |      |     |       |    |      |  |
| Fair value of plan assets as of January 1                   | \$<br>342        | \$  | 338  | \$  | 142   | \$ | 131  |  |
| Actual return gain (loss) on plan assets                    | 5                |     | 28   |     | (9)   |    | 6    |  |
| Company contributions                                       | 9                |     | _    |     | 3     |    | 3    |  |
| Plan settlements  | (28)             |     | (21) |     |       |    | _    |  |
| Benefits paid   | (3)              |     | (3)  |     | (7)   |    | (7)  |  |
| Foreign currency exchange rate translation                  | —                |     | —    |     | (3)   |    | 9    |  |
| Fair value of plan assets as of December 31                 | \$<br>325        | \$  | 342  | \$  | 126   | \$ | 142  |  |
| Funded Status of the Plan                                   | <br>             |     |      | _   |       |    |      |  |
| Plan assets (less than) in excess of the benefit obligation | \$<br>(24)       | \$  | (31) | \$  | (43)  | \$ | (49) |  |
|   |                  |     |      |     |       |    |      |  |

In 2024, discount rates increased, resulting in actuarial gains for the U.S. and Non-U.S. pension plans. Additionally, changes in the mortality assumption contributed to actuarial gains for the U.K., partially offset by changes in the inflation assumption.

In 2023, discount rates decreased, resulting in actuarial losses for the U.S. and Non-U.S. pension plans, partially offset by changes in the inflation and mortality assumptions in the U.K.

# NOTES TO CONSOLIDATED FINANCIAL STATEMENTS (Continued)

|   |    |       |     | Pensior | Benef | fits  |        |       |
|---|----|-------|-----|---------|-------|-------|--------|-------|
|   |    | U     | .S. |         |       | Nor   | 1-U.S. |       |
| ( <u>\$ in millions)</u>  |    | 2024  | _   | 2023    |       | 2024  |        | 2023  |
| Amounts recognized in balance sheets:   |    |       |     |         |       |       |        |       |
| Prepaid expenses and other assets   | \$ | —     | \$  | _       | \$    | 13    | \$     | 11    |
| Accrued liabilities   |    | (24)  |     | (31)    |       | (56)  |        | (60)  |
| Net asset (obligation) recognized in the balance sheets                             | \$ | (24)  | \$  | (31)    | \$    | (43)  | \$     | (49)  |
| Prior service credit  | \$ | _     | \$  | _       | \$    | (1)   | \$     | (1)   |
| Net gain (loss)   |    | (43)  |     | (47)    |       | (63)  |        | (66)  |
| Accumulated other comprehensive income (loss)                                       |    | (43)  |     | (47)    |       | (64)  |        | (67)  |
| Funded/(Unfunded) accrued pension   |    | 19    |     | 16      |       | 21    |        | 18    |
| Net asset (obligation) recognized in the balance sheets                             | \$ | (24)  | \$  | (31)    | \$    | (43)  | \$     | (49)  |
| Total recognized in other comprehensive loss (income)                               | \$ | (4)   | \$  | (10)    | \$    | (3)   | \$     | 11    |
| Total recognized in net periodic benefit cost and other comprehensive loss (income) | \$ | 2     | \$  | (2)     | \$    |       | \$     | 14    |
| Accumulated Benefit Obligation as of December 31                                    | \$ | 349   | \$  | 373     | \$    | 169   | \$     | 190   |
| Weighted-average assumptions as of December 31                                      |    |       |     |         |       |       |        |       |
| Discount rate   |    | 5.6 % |     | 5.1 %   |       | 4.9 % |        | 4.4 9 |
| Expected return on assets   |    | 6.4 % |     | 6.2 %   |       | 5.1 % |        | 5.2 9 |
| Average rate of increase in compensation  |    | — %   |     | — %     |       | 2.2 % |        | 2.2 9 |
| Interest crediting rate   |    | 3.8 % |     | 3.8 %   |       | N/A   |        | N/.   |
| N/A Not applicable  |    |       |     |         |       |       |        |       |

N/A - Not applicable

The discount rate used to determine the December 31, 2024 and 2023 benefit obligations for U.S. pension plans was based on the rate from the Mercer Pension Discount Curve-Above Mean Yield that is appropriate for the duration of the Company's plan liabilities. For its Non-U.S. plans, the discount rate reflected the market rates for an optimized subset of high-quality corporate bonds currently available with the discount rate in a country determined based on a yield curve constructed from high quality corporate bonds in that country. The rate selected from the yield curve has a duration that matches its plan.

The expected return on plan assets for each funded plan is based on expected future investment returns considering the target investment mix of plan assets.

117

# NOTES TO CONSOLIDATED FINANCIAL STATEMENTS (Continued)

The table below sets forth the net periodic pension expense charged to net income (loss). The components of net periodic pension expense (benefit), other than service cost, were included in other (income) expense, net in the accompanying consolidated statements of operations.

|  |           |           | Pension     | Bene     | fits     |    |       |    |       |  |
|--|-----------|-----------|-------------|----------|----------|----|-------|----|-------|--|
|  |           | U.S.      |             | Non-U.S. |          |    |       |    |       |  |
|  |           |           | Years Ended | Dece     | mber 31, |    |       |    |       |  |
| <u>(\$ in millions)</u>  | 2024      | <br>2023  | <br>2022    |          | 2024     |    | 2023  |    | 2022  |  |
| Components of Net Periodic Pension and<br>Postretirement Expense (Benefit) |           |           |             |          |          |    |       |    |       |  |
| Service cost   | \$<br>—   | \$<br>—   | \$<br>—     | \$       | 1        | \$ | 1     | \$ | 1     |  |
| Interest cost  | 18        | 19        | 16          |          | 8        |    | 8     |    | 5     |  |
| Expected return on plan assets   | (15)      | (14)      | (14)        |          | (7)      |    | (7)   |    | (7)   |  |
| Net amortizations  | _         | _         | _           |          | 1        |    | 1     |    | 1     |  |
| Settlement loss  | 3         | 3         | 4           |          | _        |    | _     |    | 2     |  |
| Net pension and postretirement expense<br>(benefit)                        | \$<br>6   | \$<br>8   | \$<br>6     | \$       | 3        | \$ | 3     | \$ | 2     |  |
| Weighted-average discount rate for expense (January 1)                     | <br>5.1 % | <br>5.4 % | <br>2.7 %   | <u> </u> | 4.4 %    |    | 4.7 % |    | 1.7 % |  |
| Weighted-average assumed long-term rate of return on assets (January 1)    | 5.8 %     | 6.0 %     | 4.5 %       |          | 5.2 %    |    | 5.2 % |    | 3.0 % |  |
| Weighted-average interest crediting rate for expense                       | 3.8 %     | 3.8 %     | 3.8 %       |          | N/A      |    | N/A   |    | N/A   |  |

N/A - Not applicable

The net of tax loss in accumulated other comprehensive income (loss) as of December 31, 2024 and 2023 relating to pension benefits of the Hertz Retirement Plan was \$89 million and \$95 million, respectively.

The provisions charged to net income (loss) for the years ended December 31, 2024, 2023 and 2022 for all other pension plans were approximately \$8 million, \$6 million and \$6 million, respectively.

The provisions charged to net income (loss) for the years ended December 31, 2024, 2023 and 2022 for defined contribution plans were approximately \$26 million, \$20 million and \$20 million, respectively.

# Plan Assets

The Company has a long-term investment outlook for the assets held in the Company sponsored plans, which is consistent with the long-term nature of each plan's respective liabilities. The Company has two major plans which reside in the U.S. and the U.K.

# <u>The U.S. Plan</u>

The Hertz Retirement Plan, the Company's U.S. qualified pension plan, has a target asset allocation mix of 55% in investments intended to hedge the impact of capital market movements ("Immunizing Portfolio Investments"), comprised primarily of fixed income securities, and 45% in investments intended to earn more than the pension liability growth over the long-term ("Growth Portfolio Investments"). The Growth Portfolio Investments are primarily invested in passively managed equity funds, international and emerging market funds that are actively managed and non-investment grade fixed income funds. The overall strategy and the Immunizing Portfolio Investments are managed by professional investment managers. The investments within these asset classes are diversified in order to minimize the risk of large losses. The Hertz Retirement Plan assumes a 6.4% expected long-term annual weighted-average rate of return on assets.

# NOTES TO CONSOLIDATED FINANCIAL STATEMENTS (Continued)

The fair value measurements of the Hertz Retirement Plan assets are based upon inputs that reflect quoted prices for identical assets or liabilities in active markets that are observable inputs (Level 1) and significant observable inputs (Level 2) that reflect quoted prices for similar assets or liabilities in active markets. The fair value measurements of the Hertz Retirement Plan assets relate to common collective trusts and other pooled investment vehicles consisting of the following asset categories:

| <u>(In millions)</u>                             | December 31, 2024 |         |    |         |    |                                   | December 31, 2023 |         |    |         |                                   |  |
|--|-------------------|---------|----|---------|----|-----------------------------------|-------------------|---------|----|---------|-----------------------------------|--|
| Asset Category                                   |                   | Level 1 |    | Level 2 | Μ  | leasured at<br>NAV <sup>(1)</sup> |                   | Level 1 |    | Level 2 | Measured at<br>NAV <sup>(1)</sup> |  |
| Cash   | \$                | 7       | \$ |         | \$ |                                   | \$                | 9       | \$ |         | \$ —                              |  |
| Short Term Investments                           |                   |         |    | 23      |    |                                   |                   |         |    | 36      | _                                 |  |
| Equity Funds <sup>(2)</sup> :                    |                   |         |    |         |    |                                   |                   |         |    |         |                                   |  |
| U.S. Large Cap                                   |                   | _       |    |         |    |                                   |                   | _       |    | 45      |                                   |  |
| U.S. Small Cap                                   |                   | _       |    |         |    |                                   |                   | _       |    | 5       | _                                 |  |
| International Large Cap                          |                   | _       |    |         |    |                                   |                   | _       |    | 20      | _                                 |  |
| International Small Cap                          |                   |         |    | _       |    | _                                 |                   | _       |    | 3       | _                                 |  |
| International Emerging Markets                   |                   | _       |    |         |    |                                   |                   | _       |    | 5       | 4                                 |  |
| Fixed Income Securities:                         |                   |         |    |         |    |                                   |                   |         |    |         |                                   |  |
| U.S. Treasuries                                  |                   | —       |    | 9       |    | _                                 |                   | _       |    | 1       | _                                 |  |
| Corporate Bonds                                  |                   | _       |    | 108     |    | 33                                |                   | _       |    | 155     | 32                                |  |
| Government Bonds                                 |                   | _       |    | 4       |    | —                                 |                   | _       |    | 4       | —                                 |  |
| Municipal Bonds                                  |                   | _       |    | 2       |    | _                                 |                   | _       |    | 4       | _                                 |  |
| Non-Investment Grade Fixed Income <sup>(2)</sup> |                   |         |    | 139     |    | —                                 |                   | —       |    | 19      |                                   |  |
| Total fair value of pension plan assets          | \$                | 7       | \$ | 285     | \$ | 33                                | \$                | 9       | \$ | 297     | \$ 36                             |  |

(1) Includes certain investments where the fair value measurement utilizes the net asset value ("NAV"), and as such, are not classified in the fair value levels above.

(2) The Level 2 investments relate to investment funds that publish daily NAV per unit. The daily NAV is available to participants in the funds and redemptions can be made daily at the current NAV. The fair value and units are determined and published and are the basis for current transactions. The investments are not eligible for the NAV practical expedient. However, they are measured at the published NAV because the quoted NAV per unit represents the price at which the investment would be sold in a transaction between independent market participants.

#### The U.K. Plan

The Company's U.K. pension plan (the "U.K. Plan") has a target allocation of 12% actively managed diversified growth and multi-asset credit funds, 8% passive equity funds and 80% protection portfolio that consists of liability driven investments, Sterling liquidity fund and U.K. corporate bonds. The actively managed diversified growth and multi-asset credit funds are intended to deliver a long-term equity-like return but with reduced levels of volatility. The protection portfolio is designed to partially hedge the interest rate and inflation expectation exposure of the liabilities which are measured on a local regulatory basis. The amount that is required to be invested in each fund to maintain target hedge ratios will vary over time as the value of the liabilities change and the allocations within the protection portfolio will be allowed to vary accordingly. All of the invested assets of the U.K. Plan are held via pooled funds managed by professional investment managers. The U.K. Plan assumes a 5.1% expected long-term weighted-average rate of return on assets for the Plan in total.

The U.K. Plan comprises \$120 million of the \$126 million in fair value of Non-U.S. plan assets as of December 31, 2024 and comprises \$135 million of the \$142 million in fair value of Non-U.S. plan assets as of December 31, 2023. The fair value measurements of the U.K. Plan assets are based upon inputs that reflect quoted prices for identical assets or liabilities in active markets that are observable inputs (Level 1) and significant observable inputs (Level 2) that reflect quoted prices for similar assets or liabilities in active markets. The fair value measurements of the U.K.

# NOTES TO CONSOLIDATED FINANCIAL STATEMENTS (Continued)

| <u>(In millions)</u>                        | December 31, 2024 |         |    |         |    |                                   | December 31, 2023 |         |    |         |    |                                   |
|---|-------------------|---------|----|---------|----|-----------------------------------|-------------------|---------|----|---------|----|-----------------------------------|
| Asset Category                              |                   | Level 1 |    | Level 2 | N  | Measured at<br>NAV <sup>(1)</sup> |                   | Level 1 |    | Level 2 | Ν  | leasured at<br>NAV <sup>(1)</sup> |
| Actively Managed Multi-Asset Funds:         |                   |         |    |         |    |                                   |                   |         |    |         |    |                                   |
| Diversified Growth Funds <sup>(2)</sup>     | \$                | _       | \$ |         | \$ |                                   | \$                |         | \$ |         | \$ | _                                 |
| Multi Asset Credit                          |                   |         |    | _       |    | 16                                |                   | _       |    | _       |    | 16                                |
| Passive Equity Funds:                       |                   |         |    |         |    |                                   |                   |         |    |         |    |                                   |
| U.K. Equities <sup>(2)</sup>                |                   | 5       |    |         |    | —                                 |                   | 5       |    |         |    |                                   |
| Overseas Equities <sup>(2)</sup>            |                   | 6       |    |         |    |                                   |                   | 6       |    |         |    | _                                 |
| Passive Bond Funds:                         |                   |         |    |         |    |                                   |                   |         |    |         |    |                                   |
| Corporate Bonds                             |                   | 4       |    |         |    |                                   |                   | 4       |    |         |    | _                                 |
| Liability Driven Investments <sup>(2)</sup> |                   | 88      |    | _       |    | _                                 |                   | 103     |    | _       |    |                                   |
| Liquidity Fund                              |                   | 1       |    |         |    |                                   |                   | 1       |    |         |    | _                                 |
| Total fair value of pension plan assets     | \$                | 104     | \$ |         | \$ | 16                                | \$                | 119     | \$ |         | \$ | 16                                |

Plan assets relate to common collective trusts and other pooled investment vehicles consisting of the following asset categories:

(1) Includes certain investments where the fair value measurement utilizes NAV, and as such, are not classified in the fair value levels above.

(2) The Level 2 investments relate to investment funds that publish daily NAV per unit. The daily NAV is available to participants in the funds and redemptions can be made daily at the current NAV. The fair value and units are determined and published and are the basis for current transactions. The investments are not eligible for the NAV practical expedient. However, they are measured at the published NAV because the quoted NAV per unit represents the price at which the investment would be sold in a transaction between independent market participants.

# Contributions

The Company's policy for funded plans is to contribute annually, at a minimum, amounts required by applicable laws, regulations and union agreements. From time to time, the Company makes contributions beyond those legally required. In 2024, the Company made a \$9 million contribution to the Hertz Retirement Plan and a \$2 million contribution to the U.K. Plan. The Company did not make any contributions to the Hertz Retirement Plan or the U.K. Plan in 2023.

The Company does not currently anticipate contributing to the Hertz Retirement Plan during 2025. The Company anticipates contributing \$1 million to the U.K. Plan and \$2 million to its other Non-U.S. plans during 2025. The level of 2025 and future contributions will vary, and is dependent on a number of factors including investment returns, interest rate fluctuations, plan demographics, funding regulations and the results of the final actuarial valuation.

# Estimated Future Benefit Payments

The following table presents estimated future benefit payments related primarily to the Hertz Retirement Plan and U.K. Plan:

| <u>(In millions)</u>                     | Pens | sion Benefits |
|--|------|---------------|
| 2025                                     | \$   | 33            |
| 2026                                     |      | 35            |
| 2027                                     |      | 38            |
| 2028                                     |      | 40            |
| 2029                                     |      | 41            |
| 2030 to 2034                             |      | 218           |
| Total estimated future benefits payments | \$   | 405           |

#### NOTES TO CONSOLIDATED FINANCIAL STATEMENTS (Continued)

### Note 9—Stock-Based Compensation

The stock-based compensation expense associated with the Hertz Holdings stock-based compensation plans is pushed down from Hertz Global and recorded at Hertz.

### 2021 Omnibus Incentive Plan

During 2021, Hertz Global's Board approved the Hertz Global Holdings, Inc. 2021 Omnibus Incentive Plan (the "2021 Omnibus Plan"). Hertz Global initially authorized 62,250,055 shares of its common stock pursuant to awards granted under the 2021 Omnibus Plan. In addition, beginning on June 30, 2022, and ending on June 20, 2031 (the "Evergreen Date"), the total authorized shares under the 2021 Omnibus Plan will automatically increase by a number of shares equal to 2% of the total number of shares of Hertz Global's common stock outstanding on the June 29th immediately preceding the applicable Evergreen Date (the "Evergreen Increase"). Notwithstanding the foregoing, Hertz Global's Board may act prior to the Evergreen Date of a given year to provide that there will be no Evergreen Increase for such year, or that the increase for such year will be a lesser number of shares. As of December 31, 2024, 43,816,240 shares of the Hertz Global's common stock are authorized and remain available for future grants under the 2021 Omnibus Plan, which reflects application of the Evergreen Increase as prescribed by the 2021 Omnibus Plan in each of June 2024 and 2023. Vesting of the outstanding equity awards is also subject to accelerated vesting as set forth in the 2021 Omnibus Plan.

A summary of the total employee compensation expense and related income tax benefits recognized for grants made under the 2021 Omnibus Plan is as follows:

|  | <br>Years Ended December 31, |     |     |    |      |  |  |  |  |
|--|------------------------------|-----|-----|----|------|--|--|--|--|
| <u>(In millions)</u>                         | 2024                         | 202 | 3   | _  | 2022 |  |  |  |  |
| Employee compensation expense <sup>(1)</sup> | \$<br>(6)                    | \$  | 85  | \$ | 129  |  |  |  |  |
| Income tax benefit                           | <br>(7)                      |     | (8) |    | (7)  |  |  |  |  |
| Employee compensation expense, net           | \$<br>(13)                   | \$  | 77  | \$ | 122  |  |  |  |  |

1) For the year ended December 31, 2024, includes \$68 million of former CEO awards forfeited in March 2024.

As of December 31, 2024, there was \$106 million of total unrecognized compensation cost expected to be recognized over the remaining 1.6 years, on a weighted average basis, of the requisite service period that began on the grant dates of outstanding awards.

The 2021 Omnibus Plan provides for the award of stock options, stock appreciation rights ("SARs"), performance stock, PSUs, performance units ("PUs"), restricted stock, RSUs, share awards and deferred stock units to eligible recipients. Under the 2021 Omnibus Plan, the Compensation Committee of the Board (the "Compensation Committee") has the authority to determine the eligible recipients to whom awards may be granted, the types of awards and their terms or conditions. The Board exercises these rights for certain executive officers.

# Stock Options and SARs

The 2021 Omnibus Plan provides that stock option grants may be either incentive stock options or non-statutory stock options, however, the Company may not grant incentive stock options until such time as the plan has been approved by the Company's stockholders. Except in the case of replacement awards, stock options will have an exercise price per share that is no less than fair market value of the Company's common stock on the stock option grant date.

SARs may be granted to participants in tandem with stock options or on their own. Unless otherwise determined by the Compensation Committee or Board at or after the grant date, tandem SARs will have substantially similar terms as the stock options with which they are granted. Generally, each SAR will entitle the participant upon exercise to an amount (in cash, shares or a combination of cash and shares, as determined by the Compensation Committee or Board) equal to the product of (i) the excess of (A) the fair market value on the exercise date of one share of

# NOTES TO CONSOLIDATED FINANCIAL STATEMENTS (Continued)

common stock, over (B) the strike price per share, times (ii) the number of shares of common stock covered by the SAR.

The Company accounts for stock options as equity-classified awards and recognizes compensation cost on a straight-line basis over the vesting period. The value of each stock option award is estimated on the grant date using a Black-Scholes option valuation model that incorporates the assumptions noted in the following table.

The Company calculates the expected volatility based on the historical movement of its share price.

|  | Grant | ts     |
|--|-------|--------|
| Assumption                             | 2021  | 1      |
| Expected volatility                    |       | 75 %   |
| Expected dividend yield                |       | — %    |
| Expected term (years)                  |       | 6      |
| Risk-free interest rate                |       | 1.19 % |
| Weighted-average grant date fair value | \$    | 17.12  |

A summary of stock option activity under the 2021 Omnibus Plan as of December 31, 2024 is presented below:

| Options                             | Shares      | Weighted<br>Average<br>Exercise<br>Price | Weighted-<br>Average<br>Remaining<br>Contractual<br>Term (years) | Aggregate Intrinsic<br>Value (In millions) |
|-------------------------------------|-------------|--|--|--|
| Outstanding as of January 1, 2024   | 2,431,503   | \$ 26.17                                 | 6.7  | \$ —                                       |
| Granted                             | —           | —  | 0.0  | —  |
| Exercised                           | —           | —  | 0.0  | —  |
| Forfeited or Expired                | (729,085)   | 26.17                                    | 0.0  | —  |
| Outstanding as of December 31, 2024 | 1,702,418   | 26.17                                    | 6.7  | —  |
| Exercisable as of December 31, 2024 | (1,702,418) | 26.17                                    | 6.7  | —  |
| Non-vested as of December 31, 2024  |             |  |  |  |

# Performance Stock Awards, Performance Stock Units and Performance Units

PSAs, PSUs and PUs granted under the 2021 Omnibus Plan will vest based on the achievement of predetermined performance goals over performance periods determined by the Compensation Committee or Board or upon the occurrence of certain events, as determined by the Compensation Committee or Board. PSAs are awards of common stock that are subject to forfeiture until predetermined performance conditions have been achieved. A PSU is a contractual right to receive a stated number of shares of common stock, or if provided by the Compensation Committee or Board on or after the grant date, cash equal to the fair market value of such shares of common stock or any combination of shares of common stock and cash having an aggregate fair market value equal to such stated number of shares of common stock, which right is forfeitable until the achievement of predetermined performance conditions. PUs represent the right to receive a cash denominated award, payable in cash or shares of common stock or a combination thereof, and are forfeitable until the achievement of predetermined performance conditions.



# NOTES TO CONSOLIDATED FINANCIAL STATEMENTS (Continued)

A summary of the PSU activity as of December 31, 2024 under the 2021 Omnibus Plan is presented below:

|                                     | Shares      | Weighted-<br>Average<br>Fair Value | Aggregate Intrinsic<br>Value (In millions) |
|-------------------------------------|-------------|------------------------------------|--|
| Outstanding as of January 1, 2024   | 9,102,738   | \$<br>17.52                        | \$<br>95                                   |
| Granted <sup>(1)</sup>              | 5,446,562   | 4.55                               | _  |
| Vested                              | _           | _                                  | _  |
| Forfeited or Expired <sup>(2)</sup> | (9,351,387) | 17.11                              | _  |
| Outstanding as of December 31, 2024 | 5,197,913   | 4.67                               | 19   |

(1) Presented assuming the issuance at the original target award amount (100%).

(2) Includes former CEO awards forfeited in March 2024.

Compensation expense for PSUs is based on the grant date fair value of Hertz Global common stock. For grants issued in 2024, vesting eligibility is based on market, performance and service conditions of primarily two to five years. Accordingly, the number of shares issued at the end of the performance period could range between 0% and 200% of the original target award amount (100%) disclosed in the table above. Certain of these PSUs, which were granted during the months of April and June in the second quarter of 2024 and during the month of July in the third quarter of 2024, were valued on the respective grant date using a Monte Carlo simulation model that incorporates the assumptions noted in the following table:

|  |    |          | Grants    |           |
|--|----|----------|-----------|-----------|
| Assumption                             | Ар | ril 2024 | June 2024 | July 2024 |
| Expected volatility                    |    | 60 %     | 65 %      | 70 %      |
| Expected dividend yield                |    | — %      | — %       | — %       |
| Expected term (years)                  |    | 5        | 5         | 5         |
| Risk-free interest rate                |    | 4.34 %   | 4.30 %    | 4.17 %    |
| Weighted-average grant date fair value | \$ | 5.92 \$  | 1.71 \$   | 2.51      |

As of December 31, 2024, there were no issued or outstanding grants of PSAs or PUs under the 2021 Omnibus Plan.

# Restricted Stock and Restricted Stock Units

Restricted stock and RSUs granted under the 2021 Omnibus Plan vest based on a minimum period of service or the occurrence of events specified by the Compensation Committee or Board. Restricted stock and RSUs are subject to forfeiture until vested. Compensation expense for RSUs is based on the grant date fair value, and is recognized ratably over the vesting period. RSU grants issued in 2024 vest ratably over a period of primarily three years.

A summary of RSU activity as of and for the year ended December 31, 2024 under the 2021 Omnibus Plan is presented below:

|                                     | Shares      | Weighted-<br>Average<br>Fair Value | Aggregate Intrinsic<br>Value (In millions) |
|-------------------------------------|-------------|------------------------------------|--|
| Outstanding as of January 1, 2024   | 6,314,564   | \$<br>15.71                        | \$<br>66                                   |
| Granted                             | 21,266,670  | 5.09                               | —  |
| Vested                              | (2,176,283) | 14.29                              | —  |
| Forfeited or Expired <sup>(1)</sup> | (4,294,564) | 11.93                              | _  |
| Outstanding as of December 31, 2024 | 21,110,387  | 5.92                               | 77   |

(1) Includes former CEO awards forfeited in March 2024.

# NOTES TO CONSOLIDATED FINANCIAL STATEMENTS (Continued)

Additional information pertaining to RSU activity under the 2021 Omnibus Plan is as follows:

|  | <br>Years Ended December 31, |    |       |      |       |  |  |  |
|--|------------------------------|----|-------|------|-------|--|--|--|
|  | 2024 2023                    |    |       | 2022 |       |  |  |  |
| Total fair value of awards that vested (in millions)     | \$<br>31                     | \$ | 27    | \$   | 49    |  |  |  |
| Weighted-average grant-date fair value of awards granted | \$<br>5.09                   | \$ | 13.87 |      | 19.94 |  |  |  |

#### Deferred Stock Units

Each deferred stock unit granted under the 2021 Omnibus Plan represents a contractual right to receive a stated number of shares of common stock of the Company or if provided by the Compensation Committee or Board in accordance with the 2021 Omnibus Plan on or after the grant date, cash equal to the fair value of such shares of common stock or any combination of shares of common stock and cash having an aggregate fair market value equal to such stated number of shares of common stock, on a specified future date. As of December 31, 2024 and 2023, there were approximately 234,000 and 114,000 outstanding shares, respectively, of deferred stock units under the 2021 Omnibus Plan.

#### Note 10—Leases

The Company enters into certain agreements as a lessor under which it rents vehicles to customers. The Company enters into certain agreements as a lessee to rent real estate, vehicles and other equipment and to conduct its vehicle rental operations under concession agreements. If any of the following criteria are met, the Company classifies the lease as a financing lease (as a lessee) or as a direct financing or sales-type lease (both as a lessor):

- The lease transfers ownership of the underlying asset to the lessee by the end of the lease term;
- The lease grants the lessee an option to purchase the underlying asset that the Company is reasonably certain to exercise;
- The lease term is for 75% or more of the remaining economic life of the underlying asset, unless the commencement date falls within the last 25% of the economic life of the underlying asset;
- The present value of the sum of the lease payments equals or exceeds 90% of the fair value of the underlying asset; or
- The underlying asset is of such a specialized nature that it is expected to have no alternative use to the lessor at the end of the lease term.

Leases that do not meet any of the above criteria are accounted for as operating leases.

The Company combines lease and non-lease components in its contracts under ASC 842, Lease Accounting ("Topic 842"), when permissible.

The following further describes the Company's leasing transactions.

# Lessor

The Company's operating leases for vehicle rentals have rental periods that are typically short term (e.g., daily or weekly) and can generally be extended for up to one month or terminated at the customer's discretion. Rental charges are computed on a limited or unlimited mileage rate, or on a time rate plus a mileage charge. In connection with the vehicle rental, the Company offers supplemental equipment rentals (e.g., child seats and ski racks) which are deemed lease components. The Company also offers value-added services in connection with the vehicle rental, which are deemed non-lease components, such as loss or collision damage waiver, theft protection, liability and personal accident/effects insurance coverage, premium emergency roadside service and satellite radio. Additionally, the Company charges for variable services primarily consisting of tolls, refueling and recharging during the rental period, and for fees associated with the early or late termination of the vehicle lease. The Company

# NOTES TO CONSOLIDATED FINANCIAL STATEMENTS (Continued)

mitigates residual value risk of its revenue earning vehicles by utilizing manufacturer repurchase and guaranteed depreciation programs, using sophisticated vehicle diagnostic and repair equipment to maintain the condition of its vehicles and through periodic reviews of vehicle depreciation rates based on management's ongoing assessment of present and estimated future market conditions.

The following table summarizes the amount of operating lease income and other income included in total revenues in the accompanying consolidated statements of operations for each of the years ended December 31, 2024, 2023 and 2022:

| <u>(In millions)</u>                        | 2024        | 2023 |       | 2022  |
|---|-------------|------|-------|-------|
| Operating lease income from vehicle rentals | \$<br>8,183 | \$   | 8,546 | 8,243 |
| Variable operating lease income             | 627         |      | 588   | 212   |
| Revenue accounted for under Topic 842       | <br>8,810   |      | 9,134 | 8,455 |
| Revenue accounted for under Topic 606       | 239         |      | 237   | 230   |
| Total revenues                              | \$<br>9,049 | \$   | 9,371 | 8,685 |

#### <u>Lessee</u>

As a lessee, the Company has the following types of operating leases:

- Concession agreements which grant the Company the right to conduct its vehicle rental operations at airports, hotels and train stations and to use building space such as terminal counters and parking garages;
- · Real estate leases for its off airport vehicle rental locations and other premises;
- Revenue earning vehicle leases; and
- Other equipment leases.

The Company's lease terms generally range from one month to thirty-five years and a number of agreements contain escalation clauses, which increase the payment obligation based on a fixed or variable rate and renewal options. The length of renewals vary and may result in different payment terms. Payment terms are based on fixed rates explicit in the lease, including guaranteed minimums and/or variable rates based on:

- Operating expenses, such as common area charges, real estate taxes and insurance;
- A percentage of revenues or sales arising at the relevant premises; and/or
- Periodic inflation adjustments.

The Company recognizes a ROU asset and lease liability in its accompanying consolidated balance sheets for leases with a term greater than twelve months. Options to extend or terminate a lease are included in the Company's ROU asset and lease liability when it is reasonably certain that such options will be exercised. The Company does not recognize ROU assets or lease liabilities for short-term leases (i.e., those with a term of twelve months or less) and recognizes lease expense on a straight-line basis over the lease term, as applicable.

In the third quarter of 2024, the Company recognized an impairment on the Long-Lived Assets, which included ROU assets, in the Americas RAC segment. See Note 3, "Long-Lived Assets Impairment," for further details.

To determine the present value of its lease payments, the Company utilizes the interest rate implicit in the lease agreement. If the implicit interest rate cannot be determined in the lease agreement, the Company utilizes the Company's collateralized incremental borrowing rate as of January 1, 2019, the adoption date of Topic 842, or the commencement date of the lease, whichever is later.

# NOTES TO CONSOLIDATED FINANCIAL STATEMENTS (Continued)

The following table summarizes the amount of lease costs incurred by the Company for each of the years ended December 31, 2024, 2023 and 2022:

|                            | Years ended December 31, |      |    |     |    |      |  |
|----------------------------|--------------------------|------|----|-----|----|------|--|
| (In millions)              | 2                        | 2024 |    |     | :  | 2022 |  |
| Minimum fixed lease costs: |                          |      |    |     |    |      |  |
| Short-term lease costs     | \$                       | 107  | \$ | 92  | \$ | 142  |  |
| Operating lease costs      |                          | 588  |    | 543 |    | 438  |  |
| Total                      |                          | 695  |    | 635 |    | 580  |  |
| Variable lease costs       | \$                       | 279  | \$ | 339 | \$ | 334  |  |
| Total lease costs          |                          | 974  |    | 974 |    | 914  |  |

The following summarizes the weighted-average remaining lease term and weighted-average discount rate for the Company's operating leases as a lessee as of December 31, 2024:

| Weighted-average remaining lease term (in years) | 10.1    |
|--|---------|
| Weighted-average discount rate                   | 10.09 % |

The following table summarizes the Company's minimum fixed lease obligations under existing agreements as a lessee, excluding variable concession obligations in excess of minimum annual guarantees and short-term leases, as of December 31, 2024:

| (In millions)                                       |         |
|---|---------|
| 2025  | 561     |
| 2026  | 459     |
| 2027  | 388     |
| 2028  | 320     |
| 2029  | 261     |
| After 2029  | 1,430   |
| Total lease payments                                | 3,419   |
| Interest  | (1,346) |
| Operating lease liabilities as of December 31, 2024 | 2,073   |

# Note 11—Income Tax (Provision) Benefit

The components of income (loss) before income taxes for the Company's domestic and foreign operations are as follows:

# Hertz Global

|   |           | As of December 31, |          |  |  |  |  |
|---|-----------|--------------------|----------|--|--|--|--|
| <u>(In millions)</u>                    | 2024      | 2024 2023          |          |  |  |  |  |
| Domestic                                | \$ (2,876 | ) \$ 180           | \$ 2,120 |  |  |  |  |
| Foreign                                 | (361      | ) 106              | 329      |  |  |  |  |
| Total income (loss) before income taxes | \$ (3,237 | ) \$ 286           | \$ 2,449 |  |  |  |  |

# NOTES TO CONSOLIDATED FINANCIAL STATEMENTS (Continued)

#### Hertz

|   | As of December 31, |    |     |    |       |  |  |
|---|--------------------|----|-----|----|-------|--|--|
| <u>(In millions)</u>                    | <br>2024 2023      |    |     |    | 2022  |  |  |
| Domestic                                | \$<br>(3,151)      | \$ | 17  | \$ | 1,416 |  |  |
| Foreign                                 | (361)              |    | 106 |    | 329   |  |  |
| Total income (loss) before income taxes | \$<br>(3,512)      | \$ | 123 | \$ | 1,745 |  |  |

The total income tax provision (benefit) consists of the following:

# Hertz Global and Hertz

|   | As of December 31, |          |        |  |  |
|---|--------------------|----------|--------|--|--|
| <u>(In millions)</u>  | 2024               | 2023     | 2022   |  |  |
| Current:  |                    |          |        |  |  |
| Federal   | \$ 11              | \$1      | \$ —   |  |  |
| Foreign   | 60                 | 42       | 41     |  |  |
| State and local   | 13                 | 7        | 32     |  |  |
| Total current   | 84                 | 50       | 73     |  |  |
| Deferred:   |                    |          |        |  |  |
| Federal   | (551)              | (348)    | 338    |  |  |
| Foreign   | 42                 | (33)     | 42     |  |  |
| State and local   | 50                 | 1        | (63)   |  |  |
| Total deferred  | (459)              | (380)    | 317    |  |  |
| Total provision (benefit) - Hertz Global                              | (375)              | (330)    | 390    |  |  |
| Federal deferred tax (provision) benefit applicable to Hertz Holdings | _                  | 1        |        |  |  |
| Total provision (benefit) - Hertz                                     | \$ (375)           | \$ (329) | \$ 390 |  |  |

127

# NOTES TO CONSOLIDATED FINANCIAL STATEMENTS (Continued)

The principal items of the U.S. and foreign net deferred tax assets and liabilities are as follows:

#### Hertz Global and Hertz

|  | <br>As of December 31, |    |         |  |  |  |  |  |
|--|------------------------|----|---------|--|--|--|--|--|
| <u>(In millions)</u>   | 2024                   |    | 2023    |  |  |  |  |  |
| Deferred tax assets:   |                        |    |         |  |  |  |  |  |
| Employee benefit plans   | \$<br>16               | \$ | 19      |  |  |  |  |  |
| Net operating loss carryforwards                                     | 1,614                  |    | 1,741   |  |  |  |  |  |
| Capital loss carryforwards   | 4                      |    | 3       |  |  |  |  |  |
| Federal and state tax credit carryforwards                           | 356                    |    | 343     |  |  |  |  |  |
| Deferred interest expense  | 371                    |    | 240     |  |  |  |  |  |
| Accrued and prepaid expenses   | 259                    |    | 172     |  |  |  |  |  |
| Operating lease liabilities  | 530                    |    | 544     |  |  |  |  |  |
| Total deferred tax assets  | 3,150                  |    | 3,062   |  |  |  |  |  |
| Less: valuation allowance  | (839)                  |    | (305)   |  |  |  |  |  |
| Total net deferred tax assets  | 2,311                  |    | 2,757   |  |  |  |  |  |
| Deferred tax liabilities:  |                        |    |         |  |  |  |  |  |
| Depreciation on tangible assets                                      | (1,516)                |    | (2,388) |  |  |  |  |  |
| Intangible assets  | (715)                  |    | (716)   |  |  |  |  |  |
| Operating lease right-of-use assets                                  | (537)                  |    | (576)   |  |  |  |  |  |
| Total deferred tax liabilities                                       | (2,768)                |    | (3,680) |  |  |  |  |  |
| Net deferred tax liability - Hertz Global                            | (457)                  |    | (923)   |  |  |  |  |  |
| Deferred tax asset - net operating loss applicable to Hertz Holdings | (4)                    |    | (3)     |  |  |  |  |  |
| Net deferred tax liability - Hertz                                   | \$<br>(461)            | \$ | (926)   |  |  |  |  |  |
|  |                        |    |         |  |  |  |  |  |

# Hertz Global and Hertz

In determining valuation allowances, an assessment of positive and negative evidence was performed regarding realization of the deferred tax assets. This assessment included the evaluation of cumulative earnings and losses in recent years, scheduled reversals of deferred tax liabilities, the availability of carryforwards and the remaining period of the respective carryforward, future taxable income and any applicable tax-planning strategies that are available.

As of December 31, 2024, the Company has approximately \$1.1 billion of tax-effected U.S. federal net operating loss carryforwards ("Federal NOLs"), which have an indefinite carryforward period and may offset 80% of taxable income generate in any future year. The Company has approximately \$320 million of federal tax credits which begin expiring in 2042. These credits are offset, in part, by a valuation allowance totaling \$176 million. The Company has approximately \$305 million of tax-effected federal deferred interest expense which has an indefinite carryforward period. The Company has not recorded a valuation allowance on its Federal NOLs or deferred interest expense as there were adequate U.S. deferred tax liabilities that could be realized within the carryforward periods.

As of December 31, 2024, the Company has approximately \$262 million of tax-effected state net operating loss carryforwards. Some of these net operating losses have an indefinite carryforward period, and those that do not will begin to expire in 2025 if not utilized. These net operating losses are offset, in part, by a valuation allowance totaling \$199 million. The Company has approximately \$36 million in state tax credits for which a full valuation allowance is recorded. The state tax credits expire over various years beginning in 2028. The Company has approximately \$54 million of tax-effected deferred interest expense which has an indefinite carryforward period and is offset, in part, by a valuation allowance totaling \$31 million. The tax effected amounts for all state tax attributes are net of federal benefit.

# NOTES TO CONSOLIDATED FINANCIAL STATEMENTS (Continued)

As of December 31, 2024, the Company has approximately \$207 million of tax-effected foreign net operating loss carryforwards. Some of the net operating losses have an indefinite carryforward period, and those that do not will begin to expire in 2035 if not utilized. These net operating losses are offset, in part, by a valuation allowance totaling \$202 million. The Company has no tax credits in foreign jurisdictions. The Company has approximately \$12 million of tax-effected foreign deferred interest which has an indefinite carryforward period. The deferred interest is offset, by a valuation allowance of \$4 million. The Company has approximately \$4 million of tax-effected foreign capital loss carryforwards for which a full valuation allowance has been recorded.

Due to the ownership changes before and upon emergence from bankruptcy in June 2021, the utilization of the Company's federal, state and foreign NOLs may be subject to limitations. Estimates of these limitations have been reflected in the tax provision.

The significant items in the reconciliation of the statutory and effective income tax rates consists of the following items in the table below. Percentages are calculated from the underlying numbers in thousands, and as a result, may not agree to the amount when calculated in millions.

Hertz Global and Hertz

|  | Years | Years Ended December 31, |      |  |  |  |  |
|--|-------|--------------------------|------|--|--|--|--|
|  | 2024  | 2023                     | 2022 |  |  |  |  |
| Statutory federal tax rate                                   | 21 %  | 21 %                     | 21 % |  |  |  |  |
| State and local income taxes, net of federal effect          | 4     | 5                        | 4    |  |  |  |  |
| Change in state rates, net of federal effect                 | —     | (4)                      | _    |  |  |  |  |
| Foreign tax rate differential                                |       | 2                        | _    |  |  |  |  |
| Federal and foreign permanent differences                    |       | (5)                      | 1    |  |  |  |  |
| Tax credits  | 1     | (70)                     | (1)  |  |  |  |  |
| Withholding taxes  |       | 1                        | 1    |  |  |  |  |
| Valuation allowance  | (17)  | (73)                     | (6)  |  |  |  |  |
| Change in fair value of Public Warrants & Exchangeable Notes | 2     | (14)                     | (7)  |  |  |  |  |
| European reorganization                                      |       | 6                        | _    |  |  |  |  |
| Uncertain tax positions                                      |       | 1                        |      |  |  |  |  |
| U.S. tax on foreign earnings                                 |       | 9                        | 1    |  |  |  |  |
| Nondeductible officer compensation                           | —     | 5                        | 1    |  |  |  |  |
| Other  | 1     | 1                        | 1    |  |  |  |  |
| Effective tax rate - Hertz Global                            | 12    | (115)                    | 16   |  |  |  |  |
| Hertz Holdings exclusive items <sup>(1)</sup>                | (1)   | (153)                    | 6    |  |  |  |  |
| Effective tax rate - Hertz                                   | 11 %  | (268)%                   | 22 % |  |  |  |  |

(1) Represents the tax rate differential due to the exclusion of the change in fair value of Public Warrants from Hertz's income (loss) before income taxes.

The change in tax provision in 2024 compared to 2023 is driven by lower pretax income, increases in valuation allowances in 2024 and lower EV credits generated in 2024.

The change in tax provision in 2023 compared to 2022 is driven by lower pre-tax income in 2023, benefits from EV credits generated in 2023, the release of valuation allowances in 2023 primarily related to the characterization of the loss on the restructuring of European operations (as disclosed below) and the non-taxable change in the fair value of Public Warrants.

129

# NOTES TO CONSOLIDATED FINANCIAL STATEMENTS (Continued)

A reconciliation of the beginning and ending amount of unrecognized tax benefits is as follows:

#### Hertz Global and Hertz

|   | Years Ended December 31, |     |    |       |    |      |  |
|---|--------------------------|-----|----|-------|----|------|--|
| <u>(In millions)</u>  | 2                        | 024 |    | 2023  |    | 2022 |  |
| Balance as of January 1   | \$                       | 130 | \$ | 298   | \$ | 106  |  |
| Increase (decrease) attributable to tax positions taken during prior periods    |                          |     |    | (192) |    | 184  |  |
| Increase (decrease) attributable to tax positions taken during the current year |                          | 29  |    | 24    |    | 9    |  |
| Decrease attributable to settlements with taxing authorities                    |                          | (3) |    |       |    | (1)  |  |
| Balance as of December 31   | \$                       | 156 | \$ | 130   | \$ | 298  |  |

The total amount of unrecognized tax benefits that, if recognized, would favorably impact the effective tax rate is \$4 million. Net, after-tax interest and penalties related to tax liabilities are classified as a component of income tax in the accompanying consolidated statements of operations which were not significant for the years ended December 31, 2024, 2023 and 2022. Net, after-tax interest and penalties were accrued as a component of tax in the Company's consolidated balance sheet in the amount of \$8 million and \$8 million as of December 31, 2024 and 2023, respectively.

It is reasonably possible our unrecognized tax benefits will decrease by approximately \$52 million within 12 months of our reporting date if an agreement is reached between U.S. and foreign competent authorities regarding intercompany royalties for the periods 2011-2015.

During 2021, as part of a restructuring of European operations, we generated a tax loss of approximately \$1.3 billion, which was initially characterized as a capital loss in the 2021 provision. On February 9, 2023, the Company and the IRS agreed to the amount and to the character of the loss as ordinary. This resulted in a reduction in the amount of loss and a release of valuation allowances for a net benefit of \$163 million in 2023.

The Company is subject to examination by taxing authorities throughout the world. The tax years that are open for examination span from 2010 to 2024. Additionally, the Company is under audit in several U.S. states and other foreign jurisdictions, and it is reasonably possible that the amount of unrecognized tax benefits may change as the result of the completion of ongoing examinations, the expiration of the statute of limitations or unforeseen circumstances.

The Company's assumptions and estimates pertaining to uncertain tax positions require significant judgment. It is possible that the tax authorities could challenge the Company's estimates and assumptions used to assess the tax benefits, and the actual amount of the tax benefits related to uncertain tax positions may differ materially from these estimates.

The Company has provided for deferred taxes on undistributed earnings of foreign subsidiaries. However, it is not practicable to estimate the deferred taxes on other differences on investments in foreign subsidiaries.

Many countries have enacted or are in the process of enacting a 15% minimum tax rule based on the OECD framework, commonly referred to as "Pillar Two." The Company does not anticipate a material impact on taxes as a result of Pillar Two.

# Note 12—Financial Instruments

The Company employs established risk management policies and procedures, and, under the terms of our ABS facilities, may be required to enter into interest rate derivatives, which seek to reduce the Company's commercial risk exposure to fluctuations in interest rates and currency exchange rates. Although the instruments utilized involve varying degrees of credit, market and interest risk, the Company contracts with multiple counterparties to mitigate

# NOTES TO CONSOLIDATED FINANCIAL STATEMENTS (Continued)

concentrations of risk and the counterparties to the agreements are expected to perform fully under the terms of the agreements. The Company monitors counterparty credit risk, including lenders, on a regular basis, but cannot be certain that all risks will be discerned or that its risk management policies and procedures will always be effective. Additionally, upon the occurrence of an event of default under the Company's International Swaps and Derivatives Association master derivative agreements, the non-defaulting party generally has the right, but not the obligation, to set-off any early termination amounts under any such agreements against any other amounts owed with regard to any other agreements between the parties to each such agreement.

None of the Company's financial instruments have been designated as hedging instruments as of December 31, 2024 and 2023. The Company classifies cash flows from financial instruments according to the classification of the cash flows of the economically hedged item(s).

#### Interest Rate Risk

The Company uses a combination of interest rate caps and swaps to manage its exposure to interest rate movements and to manage its mix of floating and fixed-rate debt.

### Currency Exchange Rate Risk

The Company uses foreign currency exchange rate derivative financial instruments to manage its currency exposure resulting from intercompany transactions and other cross currency obligations.

#### Fair Value

The following table summarizes the estimated fair value of financial instruments:

|   |    |                                  | nstruments |              |    |      |                       |      |  |  |  |  |
|---|----|----------------------------------|------------|--------------|----|------|-----------------------|------|--|--|--|--|
|   |    | Asset Derivatives <sup>(1)</sup> |            |              |    |      | Liability Derivatives |      |  |  |  |  |
|   |    | Decem                            | ,          | December 31, |    |      |                       |      |  |  |  |  |
| <u>(In millions)</u>  |    | 2024                             |            | 2023         |    | 2024 |                       | 2023 |  |  |  |  |
| Interest rate instruments <sup>(1)</sup>                      | \$ | 2                                | \$         | 10           | \$ | _    | \$                    |      |  |  |  |  |
| Foreign currency forward contracts <sup>(1)</sup>             |    | 1                                |            | 5            |    | 6    |                       | 2    |  |  |  |  |
| Exchange Feature related to Exchangeable Notes <sup>(2)</sup> |    | —                                |            | —            |    | 61   |                       |      |  |  |  |  |
| Total   | \$ | 3                                | \$         | 15           | \$ | 67   | \$                    | 2    |  |  |  |  |

(1) Asset derivatives are recorded in prepaid expenses and other assets and liability derivatives are recorded in accrued liabilities in the accompanying consolidated balance sheets.

(2) The Exchange Feature was bifurcated as a derivative upon issuance of the Exchangeable Notes in June 2024, as disclosed in Note 7, "Debt," and is recorded in non-vehicle debt in the accompanying consolidated balance sheet as of December 31, 2024.



# NOTES TO CONSOLIDATED FINANCIAL STATEMENTS (Continued)

The following table summarizes the gains or (losses) on financial instruments for the period indicated:

|   | Location of Gain (Loss) Recognized on Derivatives          | Aı                       | mount of Gain (L | oss) R | ) Recognized in Income on Derivatives |    |      |  |  |  |  |  |
|---|--|--------------------------|------------------|--------|---------------------------------------|----|------|--|--|--|--|--|
|   |  | Years Ended December 31, |                  |        |                                       |    |      |  |  |  |  |  |
| <u>(In millions)</u>  |  |                          | 2024             |        | 2023                                  |    | 2022 |  |  |  |  |  |
| Interest rate instruments                                     | Vehicle interest expense, net                              | \$                       | (5)              | \$     | (6)                                   | \$ | 127  |  |  |  |  |  |
| Foreign currency forward contracts                            | Selling, general and administrative expense <sup>(1)</sup> |                          | (26)             |        | 8                                     |    | (2)  |  |  |  |  |  |
| Exchange Feature related to Exchangeable Notes <sup>(2)</sup> | Non-vehicle interest expense, net                          |                          | 7                |        | _                                     | _  | _    |  |  |  |  |  |
| Total   |  | \$                       | (24)             | \$     | 2                                     | \$ | 125  |  |  |  |  |  |

(1) In 2022, all gains (losses) on foreign currency forward contracts were recorded in other (income) expense, net.

(2) The Exchange Feature was bifurcated as a derivative upon issuance of the Exchangeable Notes in June 2024, as further disclosed in Note 7, "Debt."

In the first quarter of 2023, the Company sold certain of its interest rate caps resulting in a net gain of \$10 million based on the recognition of a \$98 million realized gain on the unwind, of which \$88 million was previously unrealized.

The Company's foreign currency forward contracts and certain interest rate instruments are subject to enforceable master netting agreements with their counterparties. The Company does not offset such derivative assets and liabilities in its consolidated balance sheets, and the potential effect of the Company's use of the master netting arrangements is not material.

# Note 13—Fair Value Measurements

Under U.S. GAAP, entities are allowed to measure certain financial instruments and other items at fair value. The Company has not elected the fair value measurement option for any of its assets or liabilities that meet the criteria for this option. Irrespective of the fair value option previously described, U.S. GAAP requires certain financial and non-financial assets and liabilities of the Company to be measured on either a recurring basis or on a nonrecurring basis.

#### Fair Value Disclosures

The fair value of cash, restricted cash, accounts receivable, accounts payable and accrued liabilities, to the extent the underlying liability will be settled in cash, approximates the carrying values because of the short-term nature of these instruments.

132

# NOTES TO CONSOLIDATED FINANCIAL STATEMENTS (Continued)

# Debt Obligations

The fair value of the debt facilities is estimated based on quoted market rates as well as borrowing rates currently available to the Company for loans with similar terms and average maturities (i.e., Level 2 inputs).

|                                   | Decembe  | 2024 |        | Decembe | 2023                              |    |                      |
|-----------------------------------|--|------|--------|---------|-----------------------------------|----|----------------------|
| <u>(In millions)</u>              | I Unpaid Principal<br>Balance Aggregate Fair Value |      |        | No      | minal Unpaid Principal<br>Balance |    | Aggregate Fair Value |
| Other Non-Vehicle Debt            | \$<br>4,920  | \$   | 4,399  | \$      | 3,515                             | \$ | 3,285                |
| Exchangeable Notes <sup>(1)</sup> | 250  |      | 289    |         | —                                 |    | —                    |
| Total Non-Vehicle Debt            | 5,170  |      | 4,688  |         | 3,515                             |    | 3,285                |
| Vehicle Debt                      | 11,280   |      | 11,100 |         | 12,314                            |    | 11,878               |
| Total                             | \$<br>16,450                                       | \$   | 15,788 | \$      | 15,829                            | \$ | 15,163               |

(1) As of December 31, 2024, the nominal unpaid principal balance and aggregate fair value of the Exchangeable Notes include \$61 million related to the Exchange Feature, which is measured based on Level 3 inputs as disclosed below.

# Assets and Liabilities Measured at Fair Value on a Recurring Basis

The following table summarizes the Company's cash equivalents, restricted cash equivalents and Public Warrants that are measured at fair value on a recurring basis and are categorized using the fair value hierarchy as follows:

|   | December 31, 2024 |    |         |    |         |    |       |             | Decembe | r 31 | , <b>2023</b> |           |
|---|-------------------|----|---------|----|---------|----|-------|-------------|---------|------|---------------|-----------|
| <u>(In millions)</u>                                | Level 1           |    | Level 2 |    | Level 3 |    | Total | <br>Level 1 | Level 2 |      | Level 3       | Total     |
| Assets:   |                   |    |         |    |         |    |       |             | <br>    |      |               |           |
| Cash equivalents and restricted<br>cash equivalents | \$<br>229         | \$ |         | \$ | _       | \$ | 229   | \$<br>362   | \$<br>_ | \$   | _             | \$<br>362 |
| Liabilities:  |                   |    |         |    |         |    |       |             |         |      |               |           |
| Public Warrants                                     | \$<br>178         | \$ | _       | \$ | _       | \$ | 178   | \$<br>453   | \$<br>  | \$   | _             | \$<br>453 |
| Exchange Feature                                    | \$<br>_           | \$ | —       | \$ | 61      | \$ | 61    | \$<br>      | \$<br>— | \$   | _             | \$<br>—   |

# Cash Equivalents and Restricted Cash Equivalents

The Company's cash equivalents and restricted cash equivalents primarily consist of investments in money market funds and bank money market and interest-bearing accounts. The Company determines the fair value of cash equivalents and restricted cash equivalents using a market approach based on quoted prices in active markets (i.e., Level 1 inputs).

#### Public Warrants - Hertz Global

Hertz Global's Public Warrants are classified as liabilities and recorded at fair value in the accompanying consolidated balance sheets as of December 31, 2024 and 2023 in accordance with the provisions of ASC 480, *Distinguishing Liabilities from Equity* ("Topic 480"). See Note 18, "Public Warrants – Hertz Global," for further details. Upon issuance in June 2021, the initial fair value of the Public Warrants was \$800 million. The Company calculates the fair value based on the end-of-day quoted market price, a Level 1 input of the fair value hierarchy. For the years ended December 31, 2024, 2023 and 2022, the fair value adjustments resulted in gains of \$275 million, \$163 million and \$704 million, respectively, and were recorded in change in fair value of Public Warrants in the accompanying consolidated statements of operations for Hertz Global.

# NOTES TO CONSOLIDATED FINANCIAL STATEMENTS (Continued)

### Exchange Feature

The Exchangeable Notes contain an embedded conversion feature, the Exchange Feature, that is required to be bifurcated and accounted for separately from the Exchangeable Notes as a derivative liability at fair value. See Note 7, "Debt," and Note 12, "Financial Instruments," for further information.

The fair value of the Exchange Feature was determined using a lattice model and a "with-and-without" valuation methodology. The inputs used to estimate the fair value of the Exchange Feature include the probability of potential settlement scenarios, the expected timing of such settlement and an expected volatility determined by reference to historical stock volatilities. As the expected volatility input is considered unobservable, the Company has categorized the Exchange Feature as Level 3 input in the fair value hierarchy.

The estimated fair value of the Exchange Feature was computed using the following key inputs as of December 31, 2024:

|                                 | [  | December 31, 2024 |
|---------------------------------|----|-------------------|
| Hertz Global common share price | \$ | 3.66              |
| Expected term (years)           |    | 4.54              |
| Risk-free interest rate         |    | 4.35 %            |
| Credit spread                   |    | 8.55 %            |
| Expected volatility             |    | 48.75 %           |

The significant unobservable input used in the fair value measurement of the Exchange Feature is expected volatility. Holding other inputs constant, an increase (decrease) in expected volatility would have resulted in a higher (lower) fair value measurement, respectively.

The following table summarizes the activity related to the Exchange Feature measured at fair value utilizing significant unobservable inputs (Level 3 input) as of December 31, 2024:

| (In millions)   |          |
|---|----------|
| Balance as of December 31, 2023                                 | \$<br>—  |
| Initial recognition of derivative liability                     | 68       |
| (Gain) loss in fair value recognized in earnings <sup>(1)</sup> | (7)      |
| Balance as of December 31, 2024                                 | \$<br>61 |

(1) Included in non-vehicle interest expense, net in the accompanying audited consolidated statement of operations for the year ended December 31, 2024.

#### Financial Instruments

The fair value of the Company's financial instruments as of December 31, 2024 and 2023 are disclosed in Note 12, "Financial Instruments." The Company's financial instruments, excluding the Exchange Feature as disclosed above, are priced using quoted market prices for similar assets or liabilities in active markets (i.e., Level 2 inputs).

# Assets and Liabilities Measured at Fair Value on a Non-Recurring Basis

During the third quarter of 2024, at the conclusion of the Company's historical peak rental season, there was a reduction in the cash flow projections in the Americas RAC and International RAC segments, indicating that the carrying values of their long-lived assets may not be recoverable. As a result, the Company tested the recoverability of the "Long-Lived Assets" in its Americas RAC and International RAC segments and determined that an impairment existed. Effective August 31, 2024, the Long-Lived Assets were written down to their estimated fair values (determined using Level 2 inputs). See Note 3, "Long-Lived Assets Impairment," for additional information.

## NOTES TO CONSOLIDATED FINANCIAL STATEMENTS (Continued)

In December 2023, the Company identified the First EV Disposal Group, which was in response to management's determination that the supply of EVs exceeded customer demand, elevated EV damage and collision costs, and a decline in EV residual values. As a result, the First EV Disposal Group was classified as held for sale as of December 31, 2023 and recorded at the lower of carrying value or fair value (as determined using Level 2 inputs) less costs to sell. As of December 31, 2024, the sale of the First EV Group was substantially complete. See Note 5, "Revenue Earning Vehicles," for additional information.

# Note 14—Accumulated Other Comprehensive Income (Loss)

Changes in the accumulated other comprehensive income (loss) balance by component (net of tax) is as follows:

| <u>(In millions)</u>   | Post-Er | and Other<br>nployment<br>nefits | Foreign Currency<br>Items | Unrealized Losses<br>from Currency<br>Translation<br>Adjustments on<br>Terminated Net<br>Investment Hedges | ļ  | Accumulated Other<br>Comprehensive<br>Income (Loss) |
|--|---------|----------------------------------|---------------------------|--|----|---|
| Balance as of January 1, 2024  | \$      | (95)                             | \$ (134)                  | \$ (19)  | \$ | (248)   |
| Other comprehensive income (loss) before reclassification                  |         | 3                                | (74)                      | —  |    | (71)  |
| Amounts reclassified from accumulated other comprehensive<br>income (loss) |         | 3                                | _                         | _  |    | 3   |
| Balance as of December 31, 2024  | \$      | (89)                             | \$ (208)                  | \$ (19)  | \$ | (316)   |

| <u>(In millions)</u>   | Post-En | and Other<br>ployment<br>nefits | Foreign Currency<br>Items | Unrealized Losses<br>from Currency<br>Translation<br>Adjustments on<br>Terminated Net<br>Investment Hedges | А  | ccumulated Other<br>Comprehensive<br>Income (Loss) |
|--|---------|---------------------------------|---------------------------|--|----|--|
| Balance as of January 1, 2023  | \$      | (92)                            | \$ (183)                  | \$ (19)  | \$ | (294)  |
| Other comprehensive income (loss) before reclassification                  |         | (6)                             | 49                        | —  |    | 43   |
| Amounts reclassified from accumulated other comprehensive<br>income (loss) |         | 3                               | _                         | _  |    | 3  |
| Balance as of December 31, 2023  | \$      | (95)                            | \$ (134)                  | \$ (19)  | \$ | (248)  |

## Note 15—Contingencies and Off-Balance Sheet Commitments

## Legal Proceedings

## Self-Insured Liabilities

The Company is currently a defendant in numerous actions and has received numerous claims on which actions have not yet commenced for self-insured liabilities arising from the operation of motor vehicles rented from the Company. The obligation for self-insured liabilities on self-insured U.S. and international vehicles, as stated in the accompanying consolidated balance sheets, represents an estimate for both reported accident claims not yet paid and claims incurred but not yet reported. The related liabilities are recorded on an undiscounted basis and are based on actuarially determined estimates using historical claims experience. These estimates include judgment about severity of claims, frequency and volume of claims. As of December 31, 2024 and December 31, 2023, the Company's liability recorded for self-insured liabilities was \$617 million and \$471 million, of which \$491 million and \$336 million relates to liabilities incurred by the Company's Americas RAC operations, respectively. The Company believes that its analysis is based on the most relevant information available, combined with reasonable assumptions. The liability is subject to significant uncertainties. The adequacy of the liability is monitored quarterly

#### NOTES TO CONSOLIDATED FINANCIAL STATEMENTS (Continued)

based on evolving accident claim history. If the Company's estimates change or if actual results differ from these assumptions, the amount of the recorded liability is adjusted to reflect these results.

#### Loss Contingencies

From time to time the Company is a party to various legal proceedings, typically involving operational issues common to the vehicle rental business. The Company has summarized below the material legal proceedings to which the Company was a party during the year ended December 31, 2024 or the period after December 31, 2024, but before the filing of this 2024 Annual Report.

Make-Whole and Post-Petition Interest Claims - On July 1, 2021, Wells Fargo Bank, N.A. ("Wells Fargo"), in its capacity as indenture trustee of (1) 6.250% Unsecured Notes due 2022 (the "2022 Notes"), (2) 5.500% Unsecured Notes due 2024 (the "2024 Notes"), (3) 7.125% Unsecured Notes due 2026 (the "2026 Notes") and (4) 6.000% Unsecured Notes due 2028 (the "2028 Notes") issued by The Hertz Corporation (collectively, the "Unsecured Notes"), filed a complaint against The Hertz Corporation and multiple direct and indirect subsidiaries thereof (collectively referred to in this paragraph summary as "defendants"). The filing of the complaint initiated the adversary proceeding captioned Wells Fargo Bank, N.A. v. The Hertz Corp., et al. in the United States Bankruptcy Court for the District of Delaware (the "Delaware Bankruptcy Court"), Adv. Pro. No. 21-50995 (MFW). The complaint seeks a declaratory judgment that the holders of the Unsecured Notes are entitled to payment of certain redemption premiums and post-petition interest that the holders assert total approximately \$272 million or, in the alternative, are entitled to payment of post-petition interest at a contractual rate that they assert totals approximately \$125 million. The complaint also asserts the right to pre-judgment interest from July 1, 2021 to the date of any judgment. On December 22, 2021, the Delaware Bankruptcy Court dismissed Wells Fargo's claims with respect to (i) the redemption premium allegedly owed on the 2022 Notes and the 2024 Notes and (ii) post-petition interest at the contract rate. See Wells Fargo Bank, N.A. v. The Hertz Corp., et al., 637 B.R. 781 (Bankr. D. Del. Dec. 22, 2021). On November 9, 2022, the Delaware Bankruptcy Court ruled that the make-whole premium is the same as unmatured interest and is disallowed under the U.S. Bankruptcy Code, granting summary judgment in the defendants' favor. The Delaware Bankruptcy Court certified the matter directly to the U.S. Court of Appeals for the Third Circuit (the "Third Circuit") and, on January 25, 2023, the Third Circuit accepted Wells Fargo's appeal. The Third Circuit held an oral argument for this appeal on October 25, 2023, and on September 10, 2024, the Third Circuit issued its opinion in Wells Fargo Bank, N.A. v. The Hertz Corp., et al., 117 F.4th 109 (3d Cir. 2024). In a 2-1 decision, a panel of the Third Circuit held that the "absolute priority rule" required Hertz to pay the make-whole premium on the 2026 Notes and on the 2028 Notes, and post-petition interest at the contract rate rather than the federal judgment rate on all Unsecured Notes, even though those amounts were disallowed under the Bankruptcy Code. As a result, the Company has accrued approximately \$320 million for this litigation as of December 31, 2024, made up of approximately \$260 million on the underlying claims and approximately \$60 million in pre-judgment interest, which interest will continue to accrue until the date of any judgment that may be entered by the Delaware Bankruptcy Court. On October 15, 2024, the Company filed a petition with the Third Circuit for a rehearing en banc, which the Third Circuit denied on November 6, 2024. The case has now been remanded to the Delaware Bankruptcy Court for a determination of the exact amount owed by the Company. The Company and the Indenture Trustee do not agree on the proper calculation of the amounts owed, and that dispute remains to be resolved by the Delaware Bankruptcy Court. The Company has also announced its intent to seek review of the Third Circuit's decision by the Supreme Court of the United States (the "U.S. Supreme Court"). The Company's current deadline to file a petition for writ of certiorari with the U.S. Supreme Court is March 6, 2025. The Company has commenced negotiations with certain holders of the Unsecured Notes (the "Noteholders") with respect to a possible settlement of this litigation (a "Potential Settlement"). The Company has not reached an agreement with the Noteholders, and there can be no assurance that a Potential Settlement will be agreed upon between the Noteholders and the Company. The Company cannot predict the ultimate outcome or timing of this litigation; if, however, the Delaware Bankruptcy Court were to enter judgment against Hertz, payment of such judgment could have a material adverse effect on the Company's financial condition, results of operations or cash flows.

*Claims Related to Alleged False Arrests* - A group of claims involving allegations that the police detained or arrested individuals in error after the Company reported rental cars as stolen were previously advanced against the Company. These claims first arose from actions allegedly taken by the Company prior to its emergence from

#### NOTES TO CONSOLIDATED FINANCIAL STATEMENTS (Continued)

bankruptcy reorganization; some claims alleged post-emergence behavior by the Company. These claims have been the subject of press coverage, and the Company has received government inquiries on the matter. The Company has policies to help guide the proper treatment of its customers and to seek to protect itself against the theft of its services or assets, and the Company has taken significant steps to modernize and update those policies. In December 2022, the Company entered into settlement agreements with 364 claimants in full and final resolutions of their claims for an aggregated amount of approximately \$168 million (the "Settlement"), all of which amount was paid by the Company during December 2022. The Settlement resolved nearly all of the false arrest-related claims being advanced in the U.S. Bankruptcy Court for the District of Delaware, Adv. Pro. No. 20-11247 (MFW) and state court in Delaware (captioned Flannery, et al. v. Hertz Global Holdings, Inc., et al., C.A. No. N22C-07-100 and Okoasia, et al. v. Hertz Global Holdings, Inc., et al., C.A. No. N22C-09-531). Also, as a result of the Settlements, state court matters pending in Pennsylvania, captioned Lovelace, et al. v. Hertz Global Holdings, Inc., et al., Case No. 220801729, and in Florida, captioned Lizasoain, et al. v. Hertz Global Holdings, Inc., et al., Case No. 2022-015316-CA-1, were dismissed with prejudice. The Company continues to vigorously defend itself and believes that the ultimate resolution of any remaining claims will not have a material adverse effect on the Company's business, financial condition, results of operations or cash flows, Relatedly, in May 2022, the Company filed a complaint against several of its insurers seeking a determination of its rights under its commercial general liability, and directors and officers liability, insurance policies for these alleged claims in a declaratory judgment action pending in Delaware Superior Court, Hertz Global Holdings, Inc., et al. v. ACE American Insurance Co., et al., C.A. No. N22C-05-130 MMJ (CCLD). On June 30, 2023, Hertz entered into a confidential settlement agreement with ACE American Insurance Company. On July 10, 2024, the Delaware Superior Court held a hearing on cross-motions for partial summary judgment and summary judgment. The Company entered into confidential settlement agreements with some of the remaining insurers before and after the hearing. On October 8, 2024, the Delaware Superior Court denied the Company's motion for partial summary judgment and granted the cross-motions for summary judgment and partial summary judgment in favor of the remaining general liability insurers. Thereafter, Hertz entered into settlement agreements with the remaining directors' and officers' liability insurers.

Share Repurchase Program Litigation – On May 11, 2023, Angelo Cascia, a purported stockholder of Hertz Global, filed a putative class and derivative lawsuit in the Delaware Court of Chancery (the "Delaware Chancery Court") against certain current and former directors of Hertz Global, Knighthead Capital Management, LLC ("Knighthead"), Certares Opportunities LLC ("Certares") and CK Amarillo. The claims in the complaint relate to the Company's share repurchase programs approved in November 2021 and June 2022. Among other allegations, the plaintiff claims Board members breached their fiduciary duties in approving these share repurchase programs and that Knighthead, Certares, and CK Amarillo were unjustly enriched because they gained a majority stake in Hertz Global as a result of share repurchases. Defendants filed their motion to dismiss the complaint on July 24, 2023. On March 11, 2024, the Delaware Chancery Court held a hearing on defendants' motion to dismiss. On June 20, 2024, the Delaware Chancery Court granted in part and denied in part the defendants' motion to dismissed the claims against directors Feikin, Fields, Intrieri and Vougessis with prejudice, dismissed the claims related to the 2021 buyback without prejudice and allowed the remaining claims to proceed. On August 26, 2024, the Board formed a Special Litigation Committee (the "SLC"), made up of two independent directors, to evaluate and take any necessary actions related to the remaining claims. On October 21, 2024, the Delaware Chancery Court granted a motion to stay the litigation, including all discovery, until March 21, 2025.

Securities Class Action Complaint – On May 31, 2024, a complaint was filed in the United States District Court for the Middle District of Florida (the "Florida Middle District Court"), captioned *Edward M. Doller v. Hertz Global Holdings, Inc. et al.* (No. 2:24-CV-00513). On September 30, 2024, an amended complaint was filed, following the Florida Middle District Court's appointment of a lead plaintiff and a lead counsel. The amended complaint asserts claims against Hertz Global, former Company CEO, Stephen M. Scherr, and former Company Chief Financial Officer, Alexandra Brooks, alleging violations of Sections 10(b) and 20(a) of the Exchange Act and Rule 10b-5 promulgated thereunder, including concerning statements regarding demand for EVs. Plaintiffs assert claims on behalf of a putative class, consisting of all persons and entities that purchased or otherwise acquired Hertz Global's securities between January 6, 2023 and April 24, 2024. The amended complaint seeks unspecified damages, together with interest, attorneys' fees and other costs. Hertz Global filed a motion to dismiss the complaint on October 30, 2024. On December 19, 2024, the Florida Middle District Court stayed all proceedings, pending a ruling on the motion to dismiss.

## NOTES TO CONSOLIDATED FINANCIAL STATEMENTS (Continued)

*Warrant Holder Litigation* – The holders of approximately 11% of the outstanding Public Warrants issued by Hertz Global under the Warrant Agreement, dated as of June 30, 2021 (the "Warrant Agreement"), filed a lawsuit, captioned *Discovery Global Opportunity Master Fund, Ltd. v. Hertz Global Holdings, Inc.*, Case No. 2024-0655 (the "Action"), in the Delaware Chancery Court, on June 14, 2024. The complaint in the Action alleges generally that a "Change of Control Event" (as defined in the Warrant Agreement) had occurred by virtue of Hertz Global's repurchase of shares between November 2021 and December 31, 2023 and Hertz Global's incurrence of indebtedness. The complaint further asserts that, as a result of the alleged Change of Control Event, the plaintiffs are entitled to a "Change of Control Payment Amount" (as defined in the Warrant Agreement) in the amount of \$20.47 per Public Warrant, or approximately \$188 million in the aggregate, for their 11% position. The complaint asserts three claims for breach of contract and seeks a declaration from the Delaware Chancery Court that a Change of Control Event has occurred and that Hertz Global breached the Warrant Agreement by failing to redeem the warrants, monetary damages of at least \$188 million plus pre- and post-judgment interest, and an order of specific performance, requiring Hertz Global to comply with its contractual obligations under the Warrant Agreement. On June 17, 2024, Hertz Global filed a motion to dismiss the complaint. A hearing took place on November 12, 2024, and on February 7, 2025, the Delaware Chancery Court granted the Company's motion to dismiss.

The Company has established reserves for matters where the Company believes that losses are probable and can be reasonably estimated. Other than the aggregate reserve established for claims for self-insured liabilities and the bankruptcy-related litigation, none of those reserves are material. For matters where the Company has not established a reserve, the ultimate outcome or resolution cannot be predicted at this time, or the amount of ultimate loss, if any, cannot be reasonably estimated. These matters are subject to many uncertainties, and the outcome of the individual litigated matters is not predictable with assurance. It is possible that certain of the actions, claims, inquiries or proceedings could be decided unfavorably to the Company or any of its subsidiaries involved. Accordingly, it is possible that an adverse outcome from such a proceeding could exceed the amount accrued in an amount that could be material to the Company's consolidated financial condition, results of operations or cash flows in any particular reporting period.

#### Indemnification Obligations

In the ordinary course of business, the Company has executed contracts involving indemnification obligations customary in the relevant industry and indemnifications specific to a transaction, such as the sale of a business. These indemnification obligations might include claims relating to the following: environmental matters; intellectual property rights; governmental regulations and employment-related matters; customer, supplier and other commercial contractual relationships and financial matters. Specifically, the Company has indemnified various parties for the costs associated with remediating numerous hazardous substance storage, recycling or disposal sites in many states and, in some instances, for natural resource damages. The amount of any such expenses or related natural resource damages for which the Company may be held responsible could be substantial. In addition. Hertz entered into customary indemnification agreements with Hertz Holdings and certain of the Company's stockholders and their affiliates pursuant to which Hertz Holdings and Hertz will indemnify those entities and their respective affiliates, directors, officers, partners, members, employees, agents, representatives and controlling persons, against certain liabilities arising out of performance of a consulting agreement with Hertz Holdings and each of such entities and certain other claims and liabilities, including liabilities arising out of financing arrangements or securities offerings. The Company has entered into customary indemnification agreements with each of its directors and certain of its officers. Performance under these indemnification obligations would generally be triggered by a breach of terms of the contract or by a third-party claim. In connection with the separation of the car rental business in 2016, the Company executed an agreement with Herc Holdings Inc. that contains mutual indemnification clauses and a customary indemnification provision with respect to liability arising out of, or resulting from, assumed legal matters. The Company regularly evaluates the probability of having to incur costs associated with these indemnification obligations and has accrued for expected losses that are probable and estimable.



#### NOTES TO CONSOLIDATED FINANCIAL STATEMENTS (Continued)

#### Note 16—Related Party Transactions

#### Other Relationships

On June 19, 2024, Hertz entered into a Note Purchase Agreement ("NPA") with Knighthead Annuity & Life Assurance Company, Knighthead Distressed Opportunities Fund, L.P., Knighthead (NY) Fund, L.P., Knighthead Master Fund, L.P. and CK Opportunities Fund I, LP (collectively, the "Investors"), which entities are investors affiliated with CK Amarillo, an affiliate of Hertz Holdings, in connection with a backstop for Hertz's Exchangeable Notes offering, as disclosed in Note 7, "Debt." Under the terms of the NPA, Hertz had the right, but not the obligation, to sell to the Investors up to approximately \$44 million in aggregate principal amount of Exchangeable Notes at the same price paid by investors in the offering of Exchangeable Notes. At the time of issuance, the Investors purchased approximately \$44 million of the Exchangeable Notes on terms no less favorable than those purchased by non-related parties in the offering.

On December 5, 2024, Hertz commenced consent solicitations with respect to its First Lien Senior Notes and its Exchangeable Notes to amend certain provisions of the indentures governing the First Lien Senior Notes and the Exchangeable Notes. On December 13, 2024, the Investors affiliated with CK Amarillo, an affiliate of Hertz Holdings, holding Exchangeable Notes, collectively received approximately \$1 million in consent fees (the "CK Consent Fee") in exchange for tendering their consents to amend certain provisions of the indenture governing the Exchangeable Notes. The CK Consent Fee paid to the Investors was at a consent fee level no greater than the consent fee level paid to non-related holders of the Exchangeable Notes.

In connection with its vehicle rental businesses, the Company enters into millions of rental transactions every year involving millions of customers. In order to conduct those businesses, the Company also procures goods and services from thousands of vendors. Some of those customers and vendors may be affiliated with members of the Company's Board. The Company believes that all such rental and procurement transactions involved terms no less favorable to the Company than those that it believes would have been obtained in the absence of such affiliation. The Company's Audit Committee oversees compliance through our Standards of Business Conduct, reviews conflicts of interest involving directors and determines whether to approve each transaction that involves the Company or any of its affiliates, on one hand, and (directly or indirectly) a director or member of his or her family or any entity managed by any such person, on the other hand.

## Note 17—Equity and Earnings (Loss) Per Common Share – Hertz Global

## Equity of Hertz Global Holdings, Inc.

As of December 31, 2024 and 2023, there were 100,000,000 shares of preferred stock authorized, par value \$0.01 per share, and 1,000,000,000 shares of Hertz Global common stock authorized, par value \$0.01 per share.

#### **Public Warrants**

In June 2021, Hertz Global issued 89,049,029 Public Warrants. See Note 18, "Public Warrants – Hertz Global," for attributes of the Public Warrants, which are classified at fair value as a liability for financial reporting purposes under U.S. GAAP.

#### Share Repurchase Programs for Common Stock

In June 2022, Hertz Global's independent Audit Committee recommended, and its Board approved the 2022 Share Repurchase Program that authorized repurchases of up to \$2.0 billion worth of shares of Hertz Global's outstanding common stock. The 2022 Share Repurchase Program, announced on June 15, 2022, has no expiration date, does not obligate Hertz Global to acquire any particular amount of common stock and can be discontinued at any time. However, during the effective period of Amendment No. 8, as disclosed in Note 7, "Debt," in Part II, Item 8 of this 2024 Annual Report, the repurchase of Hertz Global's common stock is not permitted between April 16, 2024

## NOTES TO CONSOLIDATED FINANCIAL STATEMENTS (Continued)

through April 1, 2025. As of December 31, 2024, \$874 million remains available under the 2022 Share Repurchase Program.

During the year ended December 31, 2023, a total of 19,381,160 shares of Hertz Global's common stock were repurchased in open-market transactions at an average share price of \$15.01 for an aggregate purchase price of \$291 million, excluding applicable excise tax. Since inception of the 2022 Share Repurchase Program a total of 66,684,169 shares of Hertz Global's common stock have been repurchased in open-market transactions at an average share price of \$16.88 for an aggregate purchase price of \$1.1 billion, excluding applicable excise tax. There were no share repurchases during the year ended December 31, 2024.

Common shares repurchased are included in treasury stock in the accompanying Hertz Global consolidated balance sheets as of December 31, 2024 and 2023. Hertz Global funded the share repurchases with available cash and dividend distributions from Hertz.

Subsequent to the expiration of Amendment No. 8, any future share repurchases will be made at the discretion of Hertz Global's management through a variety of methods, such as open-market transactions (including pre-set trading plans pursuant to Rule 10b5-1 under the Exchange Act), privately negotiated transactions, accelerated share repurchases, and other transactions in accordance with applicable securities laws. There can be no assurance as to the timing or number of any share repurchases.

## Earnings (Loss) Per Common Share

Basic earnings (loss) per common share has been computed based upon the weighted-average number of common shares outstanding. Diluted earnings (loss) per common share has been computed based upon the weighted-average number of common shares outstanding plus the effect of all potentially dilutive common stock equivalents, including Public Warrants and Exchangeable Notes, except when the effect would be antidilutive. Dilutive shares for stock-based instruments and Public Warrants are computed using the treasury stock method and Exchangeable Notes are computed using the if-converted method. Additionally, the Company removes the income or expense impacts related to Public Warrants and Exchangeable Notes when computing diluted earnings (loss) per common share, when the impacts are dilutive.

# NOTES TO CONSOLIDATED FINANCIAL STATEMENTS (Continued)

The following table sets forth the computation of basic and diluted earnings (loss) per common share:

|  | Years Ended December 31,              |         |         |    |       |  |
|--|---------------------------------------|---------|---------|----|-------|--|
| <u>(In millions, except per share data)<sup>(1)</sup></u>                |                                       | 2024    | 2023    |    | 2022  |  |
| Numerator:   |                                       |         |         |    |       |  |
| Net income (loss) available to Hertz Global common stockholders, basic   | \$                                    | (2,862) | \$ 616  |    | 2,059 |  |
| Change in fair value of Public Warrants                                  |                                       |         | (163)   |    | (704) |  |
| Net income (loss) available to Hertz Global common stockholders, diluted | \$                                    | (2,862) | \$ 452  | \$ | 1,355 |  |
| Denominator:   | · · · · · · · · · · · · · · · · · · · |         |         |    |       |  |
| Basic weighted-average common shares outstanding                         |                                       | 306     | 313     |    | 379   |  |
| Dilutive effect of stock options, RSUs and PSUs                          |                                       | _       | 1       |    | 1     |  |
| Dilutive effect of Public Warrants                                       |                                       |         | 11      |    | 23    |  |
| Diluted weighted-average common shares outstanding                       |                                       | 306     | 326     |    | 403   |  |
| Antidilutive Public Warrants   |                                       | 167     |         |    |       |  |
| Antidilutive stock options, RSUs and PSUs                                |                                       | 13      | 6       |    | 6     |  |
| Antidilutive shares related to Exchangeable Notes                        |                                       | 19      | —       |    |       |  |
| Total antidilutive   |                                       | 199     | 6       |    | 6     |  |
| Earnings (loss) per common share:  |                                       |         |         |    |       |  |
| Basic  | \$                                    | (9.34)  | \$ 1.97 | \$ | 5.43  |  |
| Diluted  | \$                                    | (9.34)  | \$ 1.39 | \$ | 3.36  |  |

(1) The table above is denoted in millions, excluding earnings (loss) per common share. Amounts are calculated from the underlying numbers in thousands, and as a result, may not agree to the amounts shown in the table when calculated in millions.

## Note 18—Public Warrants – Hertz Global

The Company accounts for its Public Warrants in accordance with the provisions of Topic 480, under which the Public Warrants meet the definition of a freestanding financial instrument. Although these are publicly traded warrants, they are classified as liabilities due to certain settlement provisions that are only applicable in the event of change of control (as defined by the Public Warrant Agreement). The Public Warrants are recorded at fair value in the accompanying consolidated balance sheets as of December 31, 2024 and 2023. See Note 13, "Fair Value Measurements."

The Public Warrants entitle the holders to receive shares of Hertz Global common stock upon exercise. The Public Warrants have a 30-year term and are exercisable from the date of issuance until June 30, 2051, at which time any unexercised Public Warrants will expire, and the rights of the holders to purchase Hertz Global common stock will terminate. The exercise price of the Public Warrants is subject to adjustment from time to time upon any payment of cash dividends relating to Hertz Global's common stock and the occurrence of certain dilutive events as described in the Public Warrant Agreement.

In connection with the issuance of the Exchangeable Notes in June 2024, as disclosed in Note 7, "Debt," an anti-dilution provision in the Public Warrant Agreement required that the exercise price and warrant number be adjusted. This resulted in the exercise price of the Public Warrants decreasing from \$13.80 to \$13.61, effective upon the issuance of the Exchangeable Notes on June 28, 2024. Effective concurrently with the change in exercise price, the number of shares of Hertz Global common stock to which a holder of a Public Warrant is entitled upon exercise of a Public Warrant increased from one share to 1.0140 shares.

During the year ended December 31, 2024, approximately 12,500 Public Warrants were exercised, of which 8,000 were cashless exercises, 1,300 were exercised for \$13.61 per share and 3,200 were exercised for \$13.80 per share. As of December 31, 2023, approximately 49,000 Public Warrants were exercised, of which 31,000 were

### NOTES TO CONSOLIDATED FINANCIAL STATEMENTS (Continued)

cashless exercises and 18,000 were exercised for \$13.80 per share. As of December 31, 2024, approximately 82,700,000 Public Warrants remain outstanding and the exercise price is \$13.61.

#### Note 19—Segment Information

The Company's chief operating decision maker ("CODM") is its chief executive officer. The CODM uses Adjusted EBITDA to determine segment profitability in order to assess performance and allocate resources for the Company's reportable segments based on monitoring of budgeted versus actual results. The Company has identified two reportable segments, which are consistent with its operating segments and organized based primarily on the geographic areas in which business is conducted, as follows:

- Americas RAC Rental of vehicles, as well as sales of value-added services, in the U.S., Canada, Latin America and the Caribbean. The Company maintains a network of company-operated rental locations in this segment and has franchisees and partners that operate rental locations under the Company's brands; and
- International RAC Rental of vehicles, as well as sales of value-added services, in locations other than the U.S., Canada, Latin America
  and the Caribbean. The Company maintains a network of company-operated rental locations, a majority of which are in Europe, and has
  franchisees and partners that operate rental locations under the Company's brands.

In addition to its reportable segments, the Company has corporate operations ("Corporate") which includes general corporate assets and expenses and net interest expense on non-vehicle debt. Corporate includes other items necessary to reconcile the reportable segments to the Company's total amounts.

The following tables provide revenue, significant expenses, other segment expenses and the segment measure of profitability, Adjusted EBITDA, by reportable segment, including a reconciliation of Adjusted EBITDA to consolidated income (loss) before income taxes for Hertz Global and Hertz.

|  | Year Ended December 31, 2024 |            |        |             |    |         |  |  |  |
|--|------------------------------|------------|--------|-------------|----|---------|--|--|--|
| <u>(In millions)</u>   | Am                           | ericas RAC | Intern | ational RAC |    | Total   |  |  |  |
| Revenues   | \$                           | 7,398      | \$     | 1,651       | \$ | 9,049   |  |  |  |
| Significant segment expenses:  |                              |            |        |             |    |         |  |  |  |
| Direct vehicle and operating   |                              | 4,726      |        | 971         |    | 5,697   |  |  |  |
| Depreciation of revenue earning vehicles and lease charges, net <sup>(1)</sup> |                              | 3,198      |        | 413         |    | 3,611   |  |  |  |
| Selling, general and administrative  |                              | 482        |        | 244         |    | 726     |  |  |  |
| Other segment items <sup>(2)</sup>   |                              | 349        |        | (8)         |    | 341     |  |  |  |
| Segment profit (loss): Adjusted EBITDA   | \$                           | (1,357)    | \$     | 31          | \$ | (1,326) |  |  |  |
| Corporate <sup>(3)</sup>   |                              |            |        |             |    | (215)   |  |  |  |
| Total Hertz Global and Hertz Adjusted EBITDA                                   |                              |            |        |             |    | (1,541) |  |  |  |
| Adjustments:   |                              |            |        |             |    |         |  |  |  |
| Non-vehicle depreciation and amortization                                      |                              |            |        |             |    | (139)   |  |  |  |
| Non-vehicle debt interest, net   |                              |            |        |             |    | (375)   |  |  |  |
| Vehicle debt-related charges <sup>(4)</sup>                                    |                              |            |        |             |    | (45)    |  |  |  |
| Restructuring and restructuring related charges <sup>(5)</sup>                 |                              |            |        |             |    | (66)    |  |  |  |
| Unrealized gains (losses) on financial instruments <sup>(6)</sup>              |                              |            |        |             |    | (7)     |  |  |  |
| Non-cash stock-based compensation forfeitures <sup>(7)</sup>                   |                              |            |        |             |    | 64      |  |  |  |
| Bankruptcy-related litigation reserve <sup>(8)</sup>                           |                              |            |        |             |    | (292)   |  |  |  |
| Long-Lived Assets impairment <sup>(9)</sup>                                    |                              |            |        |             |    | (1,048) |  |  |  |
| Other items <sup>(10)</sup>  |                              |            |        |             |    | (63)    |  |  |  |
| Income (loss) before income taxes - Hertz                                      |                              |            |        |             |    | (3,512) |  |  |  |

# NOTES TO CONSOLIDATED FINANCIAL STATEMENTS (Continued)

| Change in fair value of Public Warrants <sup>(11)</sup> Income (loss) before income taxes - Hertz Global  | ericas RAC | International RAC      | \$   | Total<br>275<br>(3,237) |
|---|------------|------------------------|------|-------------------------|
| Income (loss) before income taxes - Hertz Global          (In millions)       Am         Revenues       \$         Significant segment expenses:       \$ | Voa        |                        | \$   | -                       |
| (In millions) Am<br>Revenues \$<br>Significant segment expenses:  | Voa        |                        | \$   | (3,237)                 |
| Revenues \$ Significant segment expenses:   | Voa        |                        |      |                         |
| Revenues \$ Significant segment expenses:   | Voa        |                        |      |                         |
| Revenues \$ Significant segment expenses:   |            | r Ended December 31, 3 | 2023 |                         |
| Significant segment expenses:   | ericas RAC | International RAC      |      | Total                   |
|   | 7,722      | \$ 1,649               | \$   | 9,371                   |
| Direct vehicle and operating  |            |                        |      |                         |
| Direct verificie and operating  | 4,582      | 880                    |      | 5,462                   |
| Depreciation of revenue earning vehicles and lease charges, net <sup>(1)</sup>  | 1,775      | 264                    |      | 2,039                   |
| Selling, general and administrative   | 501        | 227                    |      | 728                     |
| Other segment items <sup>(2)</sup>  | 279        | (24)                   |      | 255                     |
| Segment profit (loss): Adjusted EBITDA \$   | 585        | \$ 302                 | \$   | 887                     |
| Corporate <sup>(3)</sup>  |            |                        |      | (326)                   |
| Total Hertz Global and Hertz Adjusted EBITDA  |            |                        |      | 561                     |
| Adjustments:  |            |                        |      |                         |
| Non-vehicle depreciation and amortization   |            |                        |      | (149)                   |
| Non-vehicle debt interest, net  |            |                        |      | (238)                   |
| Vehicle debt-related charges <sup>(4)</sup>   |            |                        |      | (42)                    |
| Restructuring and restructuring related charges <sup>(5)</sup>  |            |                        |      | (17)                    |
| Unrealized gains (losses) on financial instruments <sup>(6)</sup>   |            |                        |      | (117)                   |
| Gain on sale of non-vehicle capital assets <sup>(12)</sup>  |            |                        |      | 162                     |
| Other items <sup>(10)</sup>   |            |                        |      | (37)                    |
| Income (loss) before income taxes - Hertz   |            |                        |      | 123                     |
| Change in fair value of Public Warrants <sup>(11)</sup>   |            |                        |      | 163                     |
| Income (loss) before income taxes - Hertz Global  |            |                        | \$   | 286                     |

| Income (loss | ) before income | taxes - Hertz Global |
|--------------|-----------------|----------------------|
|--------------|-----------------|----------------------|

|  | Year Ended December 31, 2022 |            |        |              |    |       |  |  |  |
|--|------------------------------|------------|--------|--------------|----|-------|--|--|--|
| <u>(In millions)</u>   | Ame                          | ericas RAC | Interr | national RAC |    | Total |  |  |  |
| Revenues   | \$                           | 7,280      | \$     | 1,405        | \$ | 8,685 |  |  |  |
| Significant segment expenses:  |                              |            |        |              |    |       |  |  |  |
| Direct vehicle and operating   |                              | 4,080      |        | 728          |    | 4,808 |  |  |  |
| Depreciation of revenue earning vehicles and lease charges, net <sup>(1)</sup> |                              | 553        |        | 148          |    | 701   |  |  |  |
| Selling, general and administrative  |                              | 351        |        | 180          |    | 531   |  |  |  |
| Other segment items <sup>(2)</sup>   |                              | 4          |        | (1)          |    | 3     |  |  |  |
| Segment profit (loss): Adjusted EBITDA   | \$                           | 2,292      | \$     | 350          | \$ | 2,642 |  |  |  |
| Corporate <sup>(3)</sup>   |                              |            |        |              |    | (337) |  |  |  |
| Total Hertz Global and Hertz Adjusted EBITDA                                   |                              |            |        |              |    | 2,305 |  |  |  |
| Adjustments:   |                              |            |        |              |    |       |  |  |  |
| Non-vehicle depreciation and amortization                                      |                              |            |        |              |    | (142) |  |  |  |
| Non-vehicle debt interest, net   |                              |            |        |              |    | (169) |  |  |  |
| Vehicle debt-related charges <sup>(4)</sup>                                    |                              |            |        |              |    | (35)  |  |  |  |
| Restructuring and restructuring related charges <sup>(5)</sup>                 |                              |            |        |              |    | (45)  |  |  |  |

## NOTES TO CONSOLIDATED FINANCIAL STATEMENTS (Continued)

|   | Year Ended December 31, 202 |                   |    |       |  |
|---|-----------------------------|-------------------|----|-------|--|
| <u>(In millions)</u>  | <br>Americas RAC            | International RAC | То | tal   |  |
| Unrealized gains (losses) on financial instruments <sup>(6)</sup> |                             |                   |    | 111   |  |
| Litigation settlements <sup>(13)</sup>                            |                             |                   |    | (168) |  |
| Other items <sup>(10)</sup>                                       |                             |                   |    | (112) |  |
| Income (loss) before income taxes - Hertz                         |                             |                   |    | 1,745 |  |
| Change in fair value of Public Warrants <sup>(11)</sup>           |                             |                   |    | 704   |  |
| Income (loss) before income taxes - Hertz Global                  |                             |                   | \$ | 2,449 |  |

- (1) Includes the write-down to carrying value of vehicles classified as held for sale. In 2024, also includes the EV Disposal Groups. In 2023, Americas RAC also includes the First EV Disposal Group. See Note 5, "Revenue Earning Vehicles."
- (2) Represents certain other segment items that are not deemed significant segment expenses, which primarily includes fleet interest expense, net and certain other adjustments reflected in the tables above, excluding adjustments in 2024 for Long-Lived Assets impairment and bankruptcy-related litigation reserve and in 2023 adjustment for a gain on sale of non-vehicle capital assets.
- (3) Represents other reconciling items primarily consisting of general corporate expenses and non-vehicle interest expense, net; as well as other business activities.
- (4) Represents vehicle debt-related charges relating to the amortization of deferred financing costs and debt discounts and premiums which are recorded within vehicle interest expense, net.
- (5) Represents charges incurred under restructuring actions as defined in U.S. GAAP. Also includes restructuring related charges such as incremental costs incurred related to personnel reductions, litigation and closure of underperforming locations. In 2024, charges are recorded within selling, general and administrative expense. In 2023 and 2022, charges are recorded within direct vehicle and operating expense and selling, general and administrative expense.
- (6) Represents unrealized gains (losses) on derivative financial instruments in which interest rate instrument gains (losses) are recorded within vehicle interest expense, net and foreign currency forward contract gains (losses) are recorded within selling, general and administrative expense. See Note 12, "Financial Instruments."
- (7) Represents former CEO awards forfeited in March 2024. See Note 9, "Stock-Based Compensation."
- (8) Represents an increase to an existing bankruptcy-related litigation reserve recorded in September 2024, including interest that continues to accrue during each subsequent reporting period. See Note 15, "Contingencies and Off-Balance Sheet Commitments."
- (9) Represents impairment charges recognized for certain long-lived assets in the third quarter of 2024. See Note 3, "Long-Lived Assets Impairment."
- (10) Represents miscellaneous items. For 2024, primarily includes certain IT-related charges, cloud computing costs and certain storm-related vehicle damages, partially offset by a loss recovery settlement and certain litigation settlements. For 2023, primarily includes certain IT-related costs, charges for certain storm-related vehicle damages and certain professional fees and charges related to the settlement of bankruptcy claims, partially offset by a loss recovery settlement. For 2022, primarily includes certain bankruptcy claims, certain professional fees and charges related to the settlement of bankruptcy claims and certain non-cash stock-based compensation charges.
- (11) Represents the change in fair value during the reporting period for Hertz Global's outstanding Public Warrants.
- (12) Represents gain on sale of certain non-vehicle capital assets sold in 2023. See Note 4, "Divestitures."
- (13) Represents payments made for the settlement of certain claims related to alleged false arrests. See Note 15, "Contingencies and Off-Balance Sheet Commitments."

# NOTES TO CONSOLIDATED FINANCIAL STATEMENTS (Continued)

The following tables provide other significant statement of operations, balance sheet and cash flow information by reportable segment for each of Hertz Global and Hertz.

|   | Years Ended December 31, |    |      |    |      |  |  |  |  |
|---|--------------------------|----|------|----|------|--|--|--|--|
| <u>(In millions)</u>                              | 2024                     |    | 2023 |    | 2022 |  |  |  |  |
| Depreciation and amortization, non-vehicle assets |                          |    |      | _  |      |  |  |  |  |
| Americas RAC                                      | \$<br>109                | \$ | 125  | \$ | 114  |  |  |  |  |
| International RAC                                 | 13                       |    | 11   |    | 13   |  |  |  |  |
| Total reportable segments                         | 122                      |    | 136  |    | 127  |  |  |  |  |
| Corporate   | 17                       |    | 13   |    | 15   |  |  |  |  |
| Total Hertz Global and Hertz                      | \$<br>139                | \$ | 149  | \$ | 142  |  |  |  |  |
| Vehicle interest expense, net                     | <br>                     |    |      |    |      |  |  |  |  |
| Americas RAC                                      | \$<br>479                | \$ | 456  | \$ | 140  |  |  |  |  |
| International RAC                                 | 111                      |    | 99   |    | 19   |  |  |  |  |
| Total Hertz Global and Hertz                      | \$<br>590                | \$ | 555  | \$ | 159  |  |  |  |  |
| Non-vehicle interest expense, net                 | <br>                     |    |      |    |      |  |  |  |  |
| Americas RAC                                      | \$<br>(4)                | \$ | (22) | \$ | (80) |  |  |  |  |
| International RAC                                 | (18)                     |    | (10) |    | _    |  |  |  |  |
| Total reportable segments                         | <br>(22)                 |    | (32) |    | (80) |  |  |  |  |
| Corporate   | 391                      |    | 270  |    | 249  |  |  |  |  |
| Total Hertz Global and Hertz                      | \$<br>369                | \$ | 238  | \$ | 169  |  |  |  |  |

|                                   | <br>As of Dec | ember | <sup>.</sup> 31, |
|-----------------------------------|---------------|-------|------------------|
| (In millions)                     | 2024          |       | 2023             |
| Revenue earning vehicles, net     |               |       |                  |
| Americas RAC <sup>(1)(2)</sup>    | \$<br>10,253  | \$    | 12,450           |
| International RAC <sup>(1)</sup>  | 1,710         |       | 2,201            |
| Total Hertz Global and Hertz      | \$<br>11,963  | \$    | 14,651           |
| Property and equipment, net       | <br>          |       |                  |
| Americas RAC                      | \$<br>460     | \$    | 501              |
| International RAC                 | 71            |       | 73               |
| Total reportable segments         | 531           |       | 574              |
| Corporate                         | 92            |       | 97               |
| Total Hertz Global and Hertz      | \$<br>623     | \$    | 671              |
| Total assets                      | <br>          |       |                  |
| Americas RAC                      | \$<br>17,386  | \$    | 19,252           |
| International RAC                 | 3,456         |       | 4,245            |
| Total reportable segments         | <br>20,842    |       | 23,497           |
| Corporate                         | 960           |       | 1,108            |
| Total Hertz Global <sup>(3)</sup> | <br>21,802    |       | 24,605           |
| Corporate - Hertz                 | (1)           |       | (1)              |
| Total Hertz <sup>(3)</sup>        | \$<br>21,801  | \$    | 24,604           |

(1) Includes the carrying amount of vehicles classified as held for sale as of the respective balance sheet date. See Note 5, "Revenue Earning Vehicles."

## NOTES TO CONSOLIDATED FINANCIAL STATEMENTS (Continued)

- (2) As of December 31, 2023, includes the carrying amount of vehicles classified as held for sale as of the respective balance sheet date, including the First EV Disposal Group. See Note 5, "Revenue Earning Vehicles."
- (3) The consolidated total assets of Hertz Global and Hertz as of December 31, 2024 and 2023 include total assets of VIEs of \$1.4 billion and \$1.7 billion, respectively, which can only be used to settle obligations of the VIEs. See "Pledges Related to Vehicle Financing" in Note 7, "Debt," for further information.

|   | Years Ended December 31, |         |    |         |    |         |
|---|--------------------------|---------|----|---------|----|---------|
| <u>(In millions)</u>                                    |                          | 2024    |    | 2023    |    | 2022    |
| Revenue earning vehicles and non-vehicle capital assets |                          |         |    |         |    |         |
| Americas RAC:   |                          |         |    |         |    |         |
| Expenditures  | \$                       | (8,931) | \$ | (7,736) | \$ | (9,352) |
| Proceeds from disposals                                 |                          | 6,105   |    | 4,376   |    | 5,768   |
| Net expenditures - Hertz Global and Hertz               | \$                       | (2,826) | \$ | (3,360) | \$ | (3,584) |
| International RAC:                                      |                          |         |    |         |    |         |
| Expenditures  | \$                       | (1,687) | \$ | (1,921) | \$ | (1,379) |
| Proceeds from disposals                                 |                          | 1,594   |    | 1,298   |    | 741     |
| Net expenditures - Hertz Global and Hertz               | \$                       | (93)    | \$ | (623)   | \$ | (638)   |
| Corporate:  |                          |         |    |         |    |         |
| Expenditures  | \$                       | (11)    | \$ | (45)    | \$ | (15)    |
| Proceeds from disposals                                 |                          | 2       |    | 5       |    | 1       |
| Net expenditures - Hertz Global and Hertz               | \$                       | (9)     | \$ | (40)    | \$ | (14)    |

The Company operates in the U.S. and in international countries. International operations are substantially in Europe. The operations within major geographic areas for each of Hertz Global and Hertz are summarized below:

|                              | _  | Years Ended December 31, |    |       |    |       |  |
|------------------------------|----|--------------------------|----|-------|----|-------|--|
| <u>(In millions)</u>         |    | 2024 2023                |    |       |    | 2022  |  |
| Revenues                     |    |                          |    |       |    |       |  |
| U.S.                         | \$ | 5 7,060                  | \$ | 7,392 | \$ | 6,985 |  |
| International                |    | 1,989                    |    | 1,979 |    | 1,700 |  |
| Total Hertz Global and Hertz | \$ | 9,049                    | \$ | 9,371 | \$ | 8,685 |  |

|  | As of December 31, |    |        |
|--|--------------------|----|--------|
| <u>(In millions)</u>                           | 2024               |    | 2023   |
| Revenue earning vehicles, net                  |                    |    |        |
| U.S. <sup>(1)</sup>                            | \$<br>9,880        | \$ | 11,980 |
| International                                  | 2,083              |    | 2,671  |
| Total Hertz Global and Hertz <sup>(1)(2)</sup> | \$<br>11,963       | \$ | 14,651 |
| Property and equipment, net                    |                    |    |        |
| U.S.   | \$<br>535          | \$ | 577    |
| International                                  | <br>88             |    | 94     |
| Total Hertz Global and Hertz                   | \$<br>623          | \$ | 671    |
| Operating lease right-of-use assets            |                    |    |        |
| U.S.   | \$<br>1,815        | \$ | 1,995  |
| International                                  | 273                |    | 258    |
| Total Hertz Global and Hertz                   | \$<br>2,088        | \$ | 2,253  |

# NOTES TO CONSOLIDATED FINANCIAL STATEMENTS (Continued)

| As of Decem |        |   | ember 31,                              |  |  |
|-------------|--------|---|--|--|--|
|             | 2024   |   | 2023                                   |  |  |
|             |        |   |  |  |  |
| \$          | 17,670 | \$  | 19,550                                 |  |  |
|             | 4,132  |   | 5,055                                  |  |  |
|             | 21,802 |   | 24,605                                 |  |  |
|             | (1)    |   | (1)                                    |  |  |
| \$          | 21,801 | \$  | 24,604                                 |  |  |
|             | \$     | 2024<br>\$ 17,670<br>4,132<br>21,802<br>(1) | \$ 17,670 \$<br>4,132<br>21,802<br>(1) |  |  |

(1) In 2023, includes the carrying amount of the First EV Disposal Group. See Note 5, "Revenue Earning Vehicles."

(2) Includes the carrying amount of vehicles classified as held for sale as of the respective balance sheet date. See Note 5, "Revenue Earning Vehicles."

# SCHEDULE I CONDENSED FINANCIAL INFORMATION OF REGISTRANT HERTZ GLOBAL HOLDINGS, INC.

# PARENT COMPANY BALANCE SHEETS (In millions, except par value and share data)

|  | December 31, |         |    |         |
|--|--------------|---------|----|---------|
|  |              | 2024    |    | 2023    |
| ASSETS   |              |         |    |         |
| Cash and cash equivalents  | \$           | 1       | \$ | —       |
| Restricted cash and cash equivalents   |              |         |    |         |
| Total cash and cash equivalents and restricted cash and cash equivalents                     |              | 1       |    | _       |
| Prepaid expenses and other assets  |              | —       |    | 1       |
| Investments in subsidiaries, net   |              | 326     |    | 3,543   |
| Deferred income taxes, net   |              | 4       |    | 3       |
| Total assets   | \$           | 331     | \$ | 3,547   |
| LIABILITIES AND STOCKHOLDERS' EQUITY   |              |         | -  |         |
| Accrued taxes, net   |              | —       |    | 2       |
| Public Warrants  |              | 178     |    | 453     |
| Total liabilities  |              | 178     |    | 455     |
| Stockholders' equity:  |              |         |    |         |
| Preferred stock, \$0.01 par value, no shares issued and outstanding                          |              | _       |    | _       |
| Common stock, \$0.01 par value, 481,502,623 and 479,990,286 shares issued, respectively, and |              |         |    |         |
| 306,690,579 and 305,178,242 shares outstanding, respectively                                 |              | 5       |    | 5       |
| Treasury stock, at cost, 174,812,044 and 174,812,044 common shares, respectively             |              | (3,430) |    | (3,430) |
| Additional paid-in capital   |              | 6,396   |    | 6,405   |
| Retained earnings (Accumulated deficit)  |              | (2,502) |    | 360     |
| Accumulated other comprehensive income (loss)  |              | (316)   |    | (248)   |
| Total stockholders' equity   |              | 153     |    | 3,092   |
| Total liabilities and stockholders' equity   | \$           | 331     | \$ | 3,547   |
|  | -            |         | -  |         |

The accompanying notes are an integral part of these financial statements.

# SCHEDULE I (Continued) CONDENSED FINANCIAL INFORMATION OF REGISTRANT HERTZ GLOBAL HOLDINGS, INC.

# PARENT COMPANY STATEMENTS OF OPERATIONS (In millions)

|   | Years Ended December 31, |         |    |       |    |       |
|---|--------------------------|---------|----|-------|----|-------|
|   |                          | 2024    | :  | 2023  |    | 2022  |
| Revenues  | \$                       | _       | \$ | _     | \$ |       |
| Expenses:   |                          |         |    |       |    |       |
| Change in fair value of Public Warrants   |                          | (275)   |    | (163) |    | (704) |
| Total expenses  |                          | (275)   |    | (163) |    | (704) |
| Income (loss) before income taxes and equity in earnings (losses) of subsidiaries |                          | 275     |    | 163   |    | 704   |
| Income tax (provision) benefit  |                          |         |    | 1     |    | _     |
| Equity in earnings (losses) of subsidiaries, net of tax                           |                          | (3,137) |    | 452   |    | 1,355 |
| Net income (loss)   | \$                       | (2,862) | \$ | 616   | \$ | 2,059 |

The accompanying notes are an integral part of these financial statements.

# PARENT COMPANY STATEMENTS OF COMPREHENSIVE INCOME (LOSS) (In millions)

|   | Y          | Years Ended December 31, |          |  |  |
|---|------------|--------------------------|----------|--|--|
|   | 2024       | 2023                     | 2022     |  |  |
| Net income (loss)                       | \$ (2,862) | \$ 616                   | \$ 2,059 |  |  |
| Total other comprehensive income (loss) | (68)       | 46                       | (80)     |  |  |
| Total comprehensive income (loss)       | \$ (2,930) | \$ 662                   | \$ 1,979 |  |  |

The accompanying notes are an integral part of these financial statements.

# SCHEDULE I (Continued) CONDENSED FINANCIAL INFORMATION OF REGISTRANT HERTZ GLOBAL HOLDINGS, INC.

# PARENT COMPANY STATEMENTS OF CASH FLOWS (In millions)

|   | Years Ended December 31, |      |      |      |         |
|---|--------------------------|------|------|------|---------|
|   |                          | 2024 | 2023 |      | 2022    |
| Net cash provided by (used in) operating activities   | \$                       | (2)  | \$ 3 | \$   | —       |
| Cash flows from financing activities:   |                          |      |      |      |         |
| Proceeds from exercises of Public Warrants  |                          | —    |      | -    | 3       |
| Share repurchases   |                          | —    | (315 | )    | (2,461) |
| Dividends from Hertz  |                          | 7    | 321  |      | 2,477   |
| Other   |                          | (4)  | (9   | )    | (20)    |
| Net cash provided by (used in) financing activities   |                          | 3    | (3   | )    | (1)     |
| Net increase (decrease) in cash and cash equivalents and restricted cash and cash equivalents during the period |                          | 1    | _    | -    | (1)     |
| Cash and cash equivalents and restricted cash and cash equivalents at beginning of<br>period                    |                          | _    | _    |      | 1       |
| Cash and cash equivalents and restricted cash and cash equivalents at end of period                             | \$                       | 1    | \$ — | - \$ |         |

The accompanying notes are an integral part of these financial statements.

### SCHEDULE I (Continued) HERTZ GLOBAL HOLDINGS, INC. NOTES TO PARENT COMPANY FINANCIAL STATEMENTS

#### Note 1—Background and Basis of Presentation

Hertz Global Holdings, Inc. was incorporated in Delaware in 2015 and wholly owns Rental Car Intermediate Holdings, LLC which wholly owns Hertz, Hertz Global's primary operating company.

These condensed parent company financial statements reflect the activity of Hertz Holdings as the parent company to Hertz and have been prepared in accordance with Rule 12-04, Schedule 1 of Regulation S-X, as the restricted net assets of Hertz exceed 25% of the consolidated net assets of Hertz Holdings. This information should be read in conjunction with the consolidated financial statements of Hertz Global included in this 2024 Annual Report under the caption Item 8, "Financial Statements and Supplementary Data."

#### Note 2—Dividends

In 2024, \$7 million of cash dividends were paid by Hertz to Hertz Holdings. In 2023 and 2022, \$321 million and \$2.5 billion in cash dividends were paid by Hertz to Hertz Holdings to fund common stock repurchases, respectively. There were no non-cash dividends paid by Hertz in 2024, 2023 or 2022.

#### Note 3—Share Repurchases

For a discussion of the share repurchase programs of Hertz Holdings, see Note 17, "Equity and Earnings (Loss) Per Common Share – Hertz Global" in Part II, Item 8 of this 2024 Annual Report. There were no share repurchases during the year ended December 31, 2024. In 2023, Hertz Holdings repurchased 19,381,160 shares, for \$291 million, excluding applicable excise tax, which is included in treasury stock in the accompanying parent-only balance sheets of Hertz Holdings as of December 31, 2024 and 2023.

#### SCHEDULE II

#### VALUATION AND QUALIFYING ACCOUNTS

# HERTZ GLOBAL HOLDINGS, INC. AND SUBSIDIARIES THE HERTZ CORPORATION AND SUBSIDIARIES (In millions)

| Balance | at                  |                                    | Additi  | ons  |  |   |   |  |  |
|---------|---------------------|------------------------------------|---|--|--|---|---|--|--|
|         |                     |                                    | Charges to<br>Earnings                                    |  |  | Deducti   | ons   |  | alance at<br>d of Period                               |
|         |                     |                                    |   |  |  |   |   |  |  |
| \$      | 47                  | \$                                 | 120   | \$   |  | \$  | (108) <sup>(1)</sup>  | \$   | 59   |
|         | 45                  |                                    | 93  |  |  |   | (91) <sup>(1)</sup>   |  | 47   |
|         | 50                  |                                    | 57  |  |  |   | (62) <sup>(1)</sup>   |  | 45   |
|         |                     |                                    |   |  |  |   |   |  |  |
|         |                     |                                    |   |  |  |   |   |  |  |
| \$      | 305                 | \$                                 | 558 <sup>(2)</sup>  | \$   | (15)   | \$  | (9) <sup>(3)</sup>  | \$   | 839  |
|         | 511                 |                                    | 22  |  | 10   |   | (238) <sup>(3)</sup>  |  | 305  |
|         | 690                 |                                    | —   |  | (33)   |   | (146) <sup>(3)</sup>  |  | 511  |
|         | Beginning<br>Period | \$ 47<br>45<br>50<br>\$ 305<br>511 | Beginning of<br>Period 47 \$<br>45 50<br>\$ 305 \$<br>511 | Balance at<br>Beginning of<br>Period         Charges to<br>Earnings           \$ 47         \$ 120           45         93           50         57           \$ 305         \$ 558 <sup>(2)</sup> 511         22 | Beginning of<br>Period         Charges to<br>Earnings         //////////////////////////////////// | Balance at<br>Beginning of<br>Period         Charges to<br>Earnings         Translation<br>Adjustments           \$ 47         \$ 120         \$           45         93            50         57            \$ 305         \$ 558 <sup>(2)</sup> \$ (15)           511         22         10 | Balance at<br>Beginning of<br>Period         Charges to<br>Earnings         Translation<br>Adjustments         Deduction           \$ 47         \$ 120         \$         \$           45         93          \$           50         57          \$           \$ 305         \$ 558         \$ (15)         \$           511         22         10         \$ | $\begin{array}{c c c c c c c c c c c c c c c c c c c $ | $\begin{array}{c c c c c c c c c c c c c c c c c c c $ |

(1) Amounts written off, net of recoveries.

(2) Activity represents the establishment of \$383 million and \$175 million of domestic and foreign valuation allowances, respectively. See Note 11, "Income Tax (Provision) Benefit," for further information.

(3) Activity represents the release of a valuation allowance.

#### ITEM 9. CHANGES IN AND DISAGREEMENTS WITH ACCOUNTANTS ON ACCOUNTING AND FINANCIAL DISCLOSURE

None.

## **ITEM 9A. CONTROLS AND PROCEDURES**

#### HERTZ GLOBAL HOLDINGS, INC.

#### **Evaluation of Disclosure Controls and Procedures**

Our senior management has evaluated the effectiveness of the design and operation of our disclosure controls and procedures (as defined under Exchange Act Rules 13a-15(e) and 15d-15(e)) as of the end of the period covered by this 2024 Annual Report. Based upon that evaluation, our Chief Executive Officer and Chief Financial Officer have concluded that as of December 31, 2024, the Company's disclosure controls and procedures were effective to provide reasonable assurance that the information required to be disclosed by us in the reports that we file or submit under the Exchange Act is recorded, processed, summarized and reported within the time periods specified in the SEC's rules and forms, and that such information is accumulated and communicated to management as appropriate to allow timely decisions regarding required disclosure.

#### Management's Report on Internal Control over Financial Reporting

Management is responsible for establishing and maintaining adequate internal control over financial reporting, as defined in Exchange Act Rules 13a-15(f) and 15d-15(f).

Internal control over financial reporting has inherent limitations. Internal control over financial reporting is a process that involves human diligence and compliance and is subject to lapses in judgment and breakdowns resulting from human failures. Internal control over financial reporting can also be circumvented by collusion or improper management override. Because of such limitations, there is a risk that material misstatements will not be prevented or detected on a timely basis by internal control over financial reporting. Therefore, it is possible to design into the process safeguards to reduce, though not eliminate, this inherent risk.

Management, including our Chief Executive Officer and our Chief Financial Officer, assessed the effectiveness of our internal control over financial reporting as of December 31, 2024. In making this assessment, management used the criteria set forth by the Committee of Sponsoring Organizations of the Treadway Commission ("COSO") in *Internal Control - Integrated Framework* (2013). Based on this assessment, management has concluded that we did maintain effective internal control over financial reporting as of December 31, 2024.

The effectiveness of our internal control over financial reporting as of December 31, 2024 has been audited by Ernst & Young LLP, an independent registered public accounting firm, as stated in their report, which is included in this 2024 Annual Report.

## Changes in Internal Control over Financial Reporting

There were no changes in our internal control over financial reporting that occurred during the three months ended December 31, 2024, that materially affected, or are reasonably likely to materially affect, our internal control over financial reporting.

## HERTZ CORPORATION

# **Evaluation of Disclosure Controls and Procedures**

Our senior management has evaluated the effectiveness of the design and operation of our disclosure controls and procedures (as defined under Exchange Act Rules 13a-15(e) and 15d-15(e)) as of the end of the period covered by

## ITEM 9A. CONTROLS AND PROCEDURES (Continued)

this 2024 Annual Report. Based upon that evaluation, our Chief Executive Officer and Chief Financial Officer have concluded that as of December 31, 2024, the Company's disclosure controls and procedures were effective to provide reasonable assurance that the information required to be disclosed by us in the reports that we file or submit under the Exchange Act is recorded, processed, summarized and reported within the time periods specified in the SEC's rules and forms, and that such information is accumulated and communicated to management as appropriate to allow timely decisions regarding required disclosure.

#### Management's Report on Internal Control over Financial Reporting

Management is responsible for establishing and maintaining adequate internal control over financial reporting, as defined in Exchange Act Rules 13a-15(f) and 15d-15(f).

Internal control over financial reporting has inherent limitations. Internal control over financial reporting is a process that involves human diligence and compliance and is subject to lapses in judgment and breakdowns resulting from human failures. Internal control over financial reporting can also be circumvented by collusion or improper management override. Because of such limitations, there is a risk that material misstatements will not be prevented or detected on a timely basis by internal control over financial reporting. Therefore, it is possible to design into the process safeguards to reduce, though not eliminate, this inherent risk.

Management, including our Chief Executive Officer and our Chief Financial Officer, assessed the effectiveness of our internal control over financial reporting as of December 31, 2024. In making this assessment, management used the criteria set forth by COSO in *Internal Control - Integrated Framework* (2013). Based on this assessment, management has concluded that we did maintain effective internal control over financial reporting as of December 31, 2024.

The effectiveness of our internal control over financial reporting as of December 31, 2024 has been audited by Ernst & Young LLP, an independent registered public accounting firm, as stated in their report, which is included in this 2024 Annual Report.

#### Changes in Internal Control over Financial Reporting

There were no changes in our internal control over financial reporting that occurred during the three months ended December 31, 2024, that materially affected, or are reasonably likely to materially affect, our internal control over financial reporting.

#### ITEM 9B. OTHER INFORMATION

#### **Rule 10b5-1 Trading Arrangements**

During the quarter ended December 31, 2024, no director or officer (as defined in Rule 16a-1(f) under the Exchange Act) entered into or terminated any (i) contract or written plan for the purchase or sale of securities of Hertz Global intended to satisfy the affirmative defense conditions of Rule 10b5-1(c) under the Exchange Act or (ii) non-Rule 10b5-1 trading arrangement.

# ITEM 9C. DISCLOSURE REGARDING FOREIGN JURISDICTIONS THAT PREVENT INSPECTIONS

Not Applicable.

#### PART III

#### ITEM 10. DIRECTORS, EXECUTIVE OFFICERS AND CORPORATE GOVERNANCE

Hertz Global has adopted an Insider Trading Policy and procedures applicable to all Company personnel – including directors, officers, employees and other covered persons – and has implemented processes for the Company that the Company believes are reasonably designed to promote compliance with insider trading laws, rules and regulations, as well as the Nasdaq listing standards applicable to the Company. A copy of the Company's Insider Trading Policy is filed as Exhibit 19.1 to this 2024 Annual Report.

#### Hertz Global

The information required by Item 10 with respect to Hertz Global, other than the executive officers of Hertz Global, which information is contained in Part 1 of this 2024 Annual Report, is incorporated by reference to the definitive proxy statement relating to the 2025 Annual Meeting of Stockholders of Hertz Global. We intend to file such definitive proxy statement with the SEC pursuant to Regulation 14A within 120 days after the end of the fiscal year covered by this 2024 Annual Report.

#### Hertz

As disclosed in the Explanatory Note to this 2024 Annual Report, Hertz Global indirectly owns 100% of the common stock of Hertz. As a wholly owned subsidiary, Hertz is not a listed company, is managed together with Hertz Global and is subject to Hertz Global's policies and procedures.

#### Directors and Executive Officers of Hertz

The Board of Hertz is comprised of W. Gil West, Scott Haralson and Sandeep Dube, each an executive officer of Hertz Global. The common stock of Hertz is not listed on any national securities exchange and, therefore, is not required to have independent directors on its board, nor is it required to have any committees of its board, including an audit committee, compensation committee, or nominating and governance committee.

The executive officers of Hertz are the same individuals as the executive officers of Hertz Global.

Information about the individuals serving as members of the Board and as executive officers of Hertz can be found in Part I of this 2024 Annual Report under "Information About Our Executive Officers."

#### Code of Ethics

Hertz and Hertz Global have adopted Standards of Business Conduct (Code of Ethics) that apply to all employees, including executive officers, and to directors. The Code of Ethics is available on the Corporate Governance page of Hertz Global's website at *https://ir.hertz.com/corporate-governance*. If any provision of the Code of Ethics is amended or waived with respect to any principal executive officer, principal financial officer, principal accounting officer or any person performing similar functions, information with respect to any such waiver or amendment will be posted, if required, on the website set forth above rather than by filing a Current Report on Form 8-K.

## Audit Committee Financial Expert

As disclosed above, Hertz is not required to have an audit committee of its Board. The full Board of Hertz fulfills the duties of an audit committee. Although the Hertz Board has not designated any of its members as an audit committee financial expert, Mr. Haralson, who serves as Hertz Global's Executive Vice President and Chief Financial Officer, is a member of the Board of Hertz and meets the requirements under SEC rules and regulations for an "audit committee financial expert."

#### **ITEM 11. EXECUTIVE COMPENSATION**

#### Hertz Global

The information required by Item 11 with respect to Hertz Global is incorporated by reference to the definitive proxy statement relating to the 2025 Annual Meeting of Stockholders of Hertz Global.

#### Hertz

The executive officers of Hertz are also the executive officers of Hertz Global and do not receive any compensation in addition to their compensation as executive officers of Hertz Global. Additionally, as noted above, the Board of Hertz is not required to have, and does not have, a compensation committee.

#### ITEM 12. SECURITY OWNERSHIP OF CERTAIN BENEFICIAL OWNERS AND MANAGEMENT AND RELATED STOCKHOLDER MATTERS

#### Hertz Global

The information required by Item 12 with respect to Hertz Global is incorporated by reference to the definitive proxy statement relating to the 2025 Annual Meeting of Stockholders of Hertz Global.

#### Hertz

Hertz Global owns 100% of Hertz's issued and outstanding common stock. None of Hertz's executive officers or directors owns any equity securities of Hertz and Hertz does not maintain any equity compensation plans.

#### ITEM 13. CERTAIN RELATIONSHIPS AND RELATED TRANSACTIONS, AND DIRECTOR INDEPENDENCE

#### Hertz Global

The information required by Item 13 with respect to Hertz Global is incorporated by reference to the definitive proxy statement relating to the 2025 Annual Meeting of Stockholders of Hertz Global.

#### Hertz

See Note 16, "Related Party Transactions," in Part II, Item 8 of this 2024 Annual Report for information related to certain relationships and transactions that existed or that Hertz has entered into with related persons in 2024.

See Item 10. Directors, Executive Officers and Corporate Governance, for information required by Item 407(a) of Regulation S-K.

#### ITEM 14. PRINCIPAL ACCOUNTANT FEES AND SERVICES

Fees and services performed by Ernst & Young LLP, Hertz Global and Hertz's principal accounting firm during fiscal years 2024 and 2023, were as follows:

| (In millions)                     | 20 | )24   | 2023 |
|-----------------------------------|----|-------|------|
| Audit fees <sup>(1)</sup>         | \$ | 13 \$ | 12   |
| Audit-related fees <sup>(2)</sup> |    | 1     | 2    |
| Tax fees                          |    | _     |      |
| All other fees                    |    | —     | —    |
| Total                             | \$ | 14 \$ | 14   |

(1) Audit fees were for services rendered in connection with (i) the audit of the financial statements included in the Hertz Global and Hertz Annual Reports, (ii) the reviews of the financial statements included in the Hertz Global and Hertz Quarterly Reports on Form 10-Q, (iii) the attestation of the effectiveness of internal control over financial reporting for Hertz Global and Hertz, (iv) statutory audits and (v) the comfort letters in connection with our financing transactions.

(2) Audit-related fees were for services rendered in connection with due diligence and assurance services and employee benefit plan audits.

#### Audit Committee Pre-Approval Policies and Procedures

The Hertz Global Audit Committee charter requires the Audit Committee to pre-approve all audit and permitted non-audit services to be performed by our independent registered public accounting firm, and the Audit Committee annually adopts a pre-approval policy setting forth the types of services and amounts subject to pre-approval for the fiscal year. The Audit Committee is also permitted to delegate pre-approval authority to the Chair of the Audit Committee, who must then provide a report to the full Audit Committee at its next scheduled meeting. All audit and non-audit fees were pre-approved by the Audit Committee in 2024.

#### PART IV

# ITEM 15. EXHIBITS AND FINANCIAL STATEMENT SCHEDULES

The following documents are filed as part of this 2024 Annual Report:

|     |  | Page       |
|-----|--|------------|
| (a) | 1. Financial Statements:   |            |
|     | Our financial statements filed herewith are set forth in Part II, Item 8 of this 2024 Annual Report as follows:  |            |
|     | (A) Hertz Global Holdings, Inc. and Subsidiaries—  |            |
|     | Reports of Independent Registered Public Accounting Firm   | <u>76</u>  |
|     | Consolidated Balance Sheets  | <u>84</u>  |
|     | Consolidated Statements of Operations  | <u>85</u>  |
|     | Consolidated Statements of Comprehensive Income (Loss)   | <u>86</u>  |
|     | Consolidated Statements of Changes in Equity   | <u>87</u>  |
|     | Consolidated Statements of Cash Flows  | <u>88</u>  |
|     | Notes to Consolidated Financial Statements   | <u>96</u>  |
|     | (B) The Hertz Corporation and Subsidiaries—  |            |
|     | Reports of Independent Registered Public Accounting Firm   | <u>80</u>  |
|     | Consolidated Balance Sheets  | <u>90</u>  |
|     | Consolidated Statements of Operations  | <u>91</u>  |
|     | Consolidated Statements of Comprehensive Income (Loss)   | <u>92</u>  |
|     | Consolidated Statements of Changes in Equity   | <u>93</u>  |
|     | Consolidated Statements of Cash Flows  | <u>94</u>  |
|     | Notes to Consolidated Financial Statements   | <u>96</u>  |
|     | 2. Financial Statement Schedules:  |            |
|     | Our financial statement schedules filed herewith are set forth in Part II, Item 8 of this 2024 Annual Report as follows <sup>(a)</sup> :   |            |
|     | (A) Hertz Global Holdings, Inc.—Schedule I—Condensed Financial Information of Registrant   | <u>148</u> |
|     | (B) Hertz Global Holdings, Inc. and Subsidiaries and The Hertz Corporation and Subsidiaries-Schedule II—Valuation<br>and Qualifying Accounts   | <u>152</u> |
|     | (a) Omitted schedules are not applicable   |            |
|     | 3. Exhibits:   |            |
|     | The attached list of exhibits in the "Exhibit Index" immediately preceding the signature page to this 2024 Annual Report is filed as part of this 2024 Annual Report and is incorporated herein by reference in response to this item. |            |

# EXHIBIT INDEX

| Exhibit<br>Number |                         | Description   |
|-------------------|-------------------------|---|
| 2.1               | Hertz Holdings<br>Hertz | Separation and Distribution Agreement, dated June 30, 2016, by and between Hertz Global Holdings, Inc. and Herc Holdings, Inc. (incorporated by reference to Exhibit 2.1 to the Current Report on Form 8-K of Hertz Global Holdings, Inc. (File No. 001-37665), as filed on July 7, 2016).  |
| 2.2               | Hertz Holdings<br>Hertz | Second Modified Third Amended Chapter 11 Plan of Reorganization of The Hertz Corporation and Its Debtor<br>Affiliates, dated as of June 10, 2021 (incorporated by reference to Exhibit 2.1 to the Current Report on<br>Form 8-K of Hertz Global Holdings, Inc. (File No. 001-37665) and The Hertz Corporation (File No. 001-<br>07541), as filed on June 16, 2021).   |
| 3.1               | Hertz Holdings          | Second Amended and Restated Certificate of Incorporation of Hertz Global Holdings, Inc. (incorporated by reference to Exhibit 3.1 to the Current Report on Form 8-K of Hertz Global Holdings, Inc. (File No. 001-37665) and The Hertz Corporation (File No. 001-07541), as filed on July 7, 2021).  |
| 3.2               | Hertz                   | Restated Certificate of Incorporation, dated April 30, 1997, of The Hertz Corporation (incorporated by reference to Exhibit 3(a) to the Current Report on Form 8-K of The Hertz Corporation (File No. 001-07541), as filed on May 1, 1997).   |
| 3.2.1             | Hertz                   | <u>Certificate of Amendment, dated May 2, 2001, of Restated Certificate of Incorporation of The Hertz</u><br><u>Corporation (incorporated by reference to Exhibit 3(i) to the Quarterly Report on Form 10-Q of The Hertz</u><br><u>Corporation (File No. 001-07541), as filed on August 7, 2001).</u>   |
| 3.2.2             | Hertz                   | Certificate of Amendment, dated November 20, 2006, of Restated Certificate of Incorporation of The Hertz Corporation (incorporated by reference to Exhibit 3.1.1 to Amendment No. 3 to the Registration Statement on Form S-4 of The Hertz Corporation (File No. 333-138493), as filed on December 4, 2006).  |
| 3.3               | Hertz Holdings          | <u>Third Amended and Restated Bylaws of Hertz Global Holdings, Inc. (incorporated by reference to Exhibit 3.1</u><br>to the Current Report on Form 8-K of Hertz Global Holdings, Inc. (File No. 001-37665) and The Hertz<br><u>Corporation (File No. 001-07541), as filed on December 13, 2024).</u>  |
| 3.4               | Hertz                   | Amended and Restated By-Laws of The Hertz Corporation, effective May 15, 2013 (incorporated by reference to Exhibit 3.2 to the Current Report on Form 8-K of The Hertz Corporation (File No. 001-07541), as filed on May 17, 2013).   |
| 4.1               | Hertz Holdings          | Description of securities registered under Section 12 of the Securities Exchange Act of 1934 (incorporated by reference to Exhibit 4.1 to the Annual Report on Form 10-K of Hertz Global Holdings, Inc. (File No. 001-37665) and The Hertz Corporation (File No. 001-07541), as filed on February 23, 2022).  |
| 4.2               | Hertz Holdings<br>Hertz | Indenture, dated as of November 23, 2021, among The Hertz Corporation, as Issuer, the Subsidiary Guarantors from time to time parties thereto and Computershare Trust Company, N.A., as Trustee (incorporated by reference to Exhibit 4.1 to the Current Report on Form 8-K of Hertz Global Holdings, Inc. (File No. 001-37665) and The Hertz Corporation (File No. 001-07541), as filed on November 23, 2021).   |
| 4.2.1             | Hertz Holdings<br>Hertz | First Supplemental Indenture, dated as of November 23, 2021, among The Hertz Corporation, as Issuer, the Subsidiary Guarantors from time to time parties thereto and Computershare Trust Company, N.A., as Trustee, relating to the 4.625% Senior Notes due 2026 (incorporated by reference to Exhibit 4.2 to the Current Report on Form 8-K of Hertz Global Holdings, Inc. (File No. 001-37665) and The Hertz Corporation (File No. 001-07541), as filed on November 23, 2021).  |
| 4.2.2             | Hertz Holdings<br>Hertz | Second Supplemental Indenture, dated as of November 23, 2021, among The Hertz Corporation, as Issuer, the Subsidiary Guarantors from time to time parties thereto and Computershare Trust Company, N.A., as Trustee, relating to the 5.000% Senior Notes due 2029 (incorporated by reference to Exhibit 4.3 to the Current Report on Form 8-K of Hertz Global Holdings, Inc. (File No. 001-37665) and The Hertz Corporation (File No. 001-07541), as filed on November 23, 2021). |

# EXHIBIT INDEX (Continued)

| Exhibit<br>Number |                            | Description  |
|-------------------|----------------------------|--|
| 4.3               | Hertz Holdings<br>Hertz    | Base Indenture, dated as of June 29, 2021, between Hertz Vehicle Financing III LLC, as issuer, and The Bank of New York Mellon Trust Company, N.A., as trustee (incorporated by reference to Exhibit 10.7 to the Current Report on Form 8-K of Hertz Global Holdings, Inc. (File No. 001-37665) and The Hertz Corporation (File No. 001-07541), as filed on July 7, 2021).   |
| 4.3.1             | Hertz Holdings<br>Hertz    | Amendment No. 1 dated June 27, 2022 to Base Indenture, dated as of June 29, 2021, between Hertz Vehicle<br>Financing III LLC, as issuer, and The Bank of New York Mellon Trust Company, N.A. as trustee (incorporated<br>by reference to Exhibit 10.3 to the Quarterly Report on Form 10-Q of Hertz Global Holdings, Inc. (File No.<br>001-37665) and The Hertz Corporation (File No. 001-07541), as filed on July 28, 2022).  |
| 4.4               | Hertz Holdings<br>Hertz    | Indenture, dated June 28, 2024, by and among The Hertz Corporation, as Issuer, the guarantors party thereto<br>and Computershare Trust Company, N.A., as trustee and as notes collateral agent, governing the 12.625%<br>First Lien Senior Secured Notes due 2029 (incorporated by reference to Exhibit 4.1 to the Current Report on<br>Form 8-K of Hertz Global Holdings, Inc. (File No. 001-37665) and The Hertz Corporation (File No. 001-<br>07541), as filed on June 28, 2024).                           |
| 4.4.1             | Hertz Holdings<br>Hertz    | First Supplemental Indenture 12.625% First Lien Senior Secured Notes due 2029, dated as of July 19, 2024, among The Hertz Corporation, as Issuer, the guarantors party thereto and Computershare Trust Company, N.A., as trustee and as notes collateral agent (incorporated by reference to Exhibit 4.1 to the Quarterly Report on Form 10-Q of Hertz Global Holdings, Inc. (File No. 001-37665) and The Hertz Corporation (File No. 001-07541), as filed on November 12, 2024).                              |
| 4.4.2             | Hertz Holdings<br>Hertz    | Second Supplemental Indenture 12.625% First Lien Senior Secured Notes due 2029, dated as of December<br>12, 2024, by and among The Hertz Corporation, as Issuer, the guarantors party thereto and Computershare<br>Trust Company, N.A., as trustee and as notes collateral agent (incorporated by reference to Exhibit 4.1 to the<br>Current Report on Form 8-K of Hertz Global Holdings, Inc. (File No. 001-37665) and The Hertz Corporation<br>(File No. 001-07541), as filed on December 13, 2024).         |
| 4.4.3             | Hertz Holdings<br>Hertz    | Third Supplemental Indenture 12.625% First Lien Senior Secured Notes due 2029, dated as of December 12, 2024, by and among The Hertz Corporation, as Issuer, the guarantors party thereto and Computershare Trust Company, N.A., as trustee and as notes collateral agent (incorporated by reference to Exhibit 4.3 to the Current Report on Form 8-K of Hertz Global Holdings, Inc. (File No. 001-37665) and The Hertz Corporation (File No. 001-07541), as filed on December 13, 2024).                      |
| 4.5               | Hertz Holdings<br>Hertz    | Indenture, dated June 28, 2024, by and among The Hertz Corporation, as Issuer, the guarantors party thereto<br>and Computershare Trust Company, N.A., as trustee and as notes collateral agent, governing the 8.000%<br>Exchangeable Senior Second-Lien Secured PIK Notes due 2029 (incorporated by reference to Exhibit 4.3 to<br>the Current Report on Form 8-K of Hertz Global Holdings, Inc. (File No. 001-37665) and The Hertz<br>Corporation (File No. 001-07541), as filed on June 28, 2024).           |
| 4.5.1             | Hertz<br>Holdings<br>Hertz | First Supplemental Indenture 8.000% Exchangeable Senior Second-Lien Secured PIK Notes due 2029,<br>dated as of July 19, 2024, among The Hertz Corporation, as Issuer, the guarantors party thereto and<br>Computershare Trust Company, N.A., as trustee and as notes collateral agent (incorporated by reference to<br>Exhibit 4.2 to the Quarterly Report on Form 10-Q of Hertz Global Holdings, Inc. (File No. 001-37665) and The<br>Hertz Corporation (File No. 001-07541), as filed on November 12, 2024). |
| 4.5.2             | Hertz<br>Holdings<br>Hertz | Second Supplemental Indenture 8.000% Exchangeable Senior Second-Lien Secured PIK Notes due 2029, dated as of December 12, 2024, by and among The Hertz Corporation, as Issuer, the guarantors party thereto and Computershare Trust Company, N.A., as trustee and as notes collateral agent (incorporated by reference to Exhibit 4.4 to the Current Report on Form 8-K of Hertz Global Holdings, Inc. (File No. 001-37665) and The Hertz Corporation (File No. 001-07541), as filed on December 13, 2024).    |

# EXHIBIT INDEX (Continued)

| Exhibit<br>Number |                            | Description  |
|-------------------|----------------------------|--|
| 4.6               | Hertz<br>Holdings<br>Hertz | Second Amended and Restated Series 2021-A Supplement, dated as of June 28, 2023, among Hertz Vehicle<br>Financing III LLC, as issuer, The Hertz Corporation, as administrator, Deutsche Bank AG, New York Branch,<br>as program agent, the several committed note purchasers party thereto, the several conduit investors party<br>thereto, the several funding agents for the investor groups party thereto and The Bank of New York Mellon<br>Trust Company, N.A., as trustee (incorporated by reference to Exhibit 10.1 to the Current Report on Form 8-K<br>of Hertz Global Holdings, Inc. (File No. 001-37665) and The Hertz Corporation (File No. 001-07541) as filed<br>June 28, 2023).                                 |
| 4.6.1             | Hertz<br>Holdings<br>Hertz | Amendment No. 1 to Second Amended and Restated Series 2021-A Supplement, dated as of April 16, 2024,<br>by and among Hertz Vehicle Financing III LLC, as issuer, The Hertz Corporation, as administrator, Deutsche<br>Bank AG, New York Branch, as program agent, the several committed note purchasers party thereto, the<br>several conduit investors party thereto, the several funding agents for the investor groups party thereto and<br>The Bank of New York Mellon Trust Company, N.A., as trustee (incorporated by reference to Exhibit 10.2 to<br>the Current Report on Form 8-K of Hertz Global Holdings, Inc. (File No. 001-37665) and The Hertz<br>Corporation (File No. 001-07541), as filed on April 22, 2024). |
| 4.6.2             | Hertz                      | Amendment No. 2 to Second Amended and Restated Series 2021-A Supplement, dated as of May 8, 2024,<br>by and among Hertz Vehicle Financing III LLC, as issuer, The Hertz Corporation, as administrator, Deutsche<br>Bank AG, New York Branch, as program agent, the several committed note purchasers party thereto, the<br>several conduit investors party thereto, the several funding agents for the investor groups party thereto and<br>The Bank of New York Mellon Trust Company, N.A., as trustee (incorporated by reference to Exhibit 10.5 to<br>the Quarterly Report on Form 10-Q of Hertz Global Holdings, Inc. (File No. 001-37665) and The Hertz<br>Corporation (File No. 001-07541), as filed on August 1, 2024). |
| 4.7               | Hertz Holdings<br>Hertz    | Amended and Restated Series 2021-1 Supplement, dated as of October 20, 2023, among Hertz Vehicle Financing III LLC, as issuer, The Hertz Corporation, as administrator, and The Bank of New York Mellon Trust Company, N.A., as trustee (incorporated by reference to Exhibit 4.5 to the Annual Report on Form 10-K of Hertz Global Holdings, Inc. (File No. 001-37665) and The Hertz Corporation (File No. 001-07541), as filed on February 12, 2024).  |
| 4.8               | Hertz Holdings<br>Hertz    | Amended and Restated Series 2021-2 Supplement, dated as of October 20, 2023, among Hertz Vehicle<br>Financing III LLC, as issuer, The Hertz Corporation, as administrator, and The Bank of New York Mellon Trust<br>Company, N.A., as trustee (incorporated by reference to Exhibit 4.6 to the Annual Report on Form 10-K of<br>Hertz Global Holdings, Inc. (File No. 001-37665) and The Hertz Corporation (File No. 001-07541), as filed on<br>February 12, 2024).  |
| 4.9               | Hertz Holdings<br>Hertz    | Amended and Restated Series 2022-1 Supplement, dated as of October 20, 2023, among Hertz Vehicle Financing III LLC, as issuer, The Hertz Corporation, as administrator, and The Bank of New York Mellon Trust Company, N.A., as trustee (incorporated by reference to Exhibit 4.7 to the Annual Report on Form 10-K of Hertz Global Holdings, Inc. (File No. 001-37665) and The Hertz Corporation (File No. 001-07541), as filed on February 12, 2024).  |
| 4.10              | Hertz Holdings<br>Hertz    | Amended and Restated Series 2022-2 Supplement, dated as of October 20, 2023, among Hertz Vehicle<br>Financing III LLC, as issuer, The Hertz Corporation, as administrator, and The Bank of New York Mellon Trust<br>Company, N.A., as trustee (incorporated by reference to Exhibit 4.8 to the Annual Report on Form 10-K of<br>Hertz Global Holdings, Inc. (File No. 001-37665) and The Hertz Corporation (File No. 001-07541), as filed on<br>February 12, 2024).  |
| 4.11              | Hertz Holdings<br>Hertz    | Amended and Restated Series 2022-3 Supplement, dated as of October 20, 2023, among Hertz Vehicle Financing III LLC, as issuer, The Hertz Corporation, as administrator, and The Bank of New York Mellon Trust Company, N.A., as trustee (incorporated by reference to Exhibit 4.9 to the Annual Report on Form 10-K of Hertz Global Holdings, Inc. (File No. 001-37665) and The Hertz Corporation (File No. 001-07541), as filed on February 12, 2024).  |

# EXHIBIT INDEX (Continued)

| Exhibit<br>Number Description |                         |  |  |
|-------------------------------|-------------------------|--|--|
| 4.12                          | Hertz Holdings<br>Hertz | Amended and Restated Series 2022-4 Supplement, dated as of October 20, 2023, among Hertz Vehicle<br>Financing III LLC, as issuer, The Hertz Corporation, as administrator, and The Bank of New York Mellon Trust<br>Company, N.A., as trustee (incorporated by reference to Exhibit 4.10 to the Annual Report on Form 10-K of<br>Hertz Global Holdings, Inc. (File No. 001-37665) and The Hertz Corporation (File No. 001-07541), as filed on<br>February 12, 2024).   |  |
| 4.13                          | Hertz Holdings<br>Hertz | Amended and Restated Series 2022-5 Supplement, dated as of October 20, 2023, among Hertz Vehicle<br>Financing III LLC, as issuer, The Hertz Corporation, as administrator, and The Bank of New York Mellon Trust<br>Company, N.A., as trustee (incorporated by reference to Exhibit 4.11 to the Annual Report on Form 10-K of<br>Hertz Global Holdings, Inc. (File No. 001-37665) and The Hertz Corporation (File No. 001-07541), as filed on<br>February 12, 2024).   |  |
| 4.14                          | Hertz Holdings<br>Hertz | Series 2023-1 Supplement, dated as of March 2, 2023, among Hertz Vehicle Financing III LLC, as issuer, The Hertz Corporation, as administrator, and The Bank of New York Mellon Trust Company, N.A., as trustee (incorporated by reference to Exhibit 10.1 to the Current Report on Form 8-K of Hertz Global Holdings, Inc. (File No. 001-37665) and The Hertz Corporation (File No. 001-07541), as filed on March 2, 2023).   |  |
| 4.15                          | Hertz Holdings<br>Hertz | Series 2023-2 Supplement, dated as of March 2, 2023, among Hertz Vehicle Financing III LLC, as issuer, The Hertz Corporation, as administrator, and The Bank of New York Mellon Trust Company, N.A., as trustee (incorporated by reference to Exhibit 10.2 to the Current Report on Form 8-K of Hertz Global Holdings, Inc. (File No. 001-37665) and The Hertz Corporation (File No. 001-07541), as filed on March 2, 2023).   |  |
| 4.16                          | Hertz Holdings<br>Hertz | Series 2023-3 Supplement, dated as of August 24, 2023, among Hertz Vehicle Financing III LLC, as issuer,<br>The Hertz Corporation, as administrator, and The Bank of New York Mellon Trust Company, N.A., as trustee<br>(incorporated by reference to Exhibit 10.1 to the Current Report on Form 8-K of Hertz Global Holdings, Inc.<br>(File No. 001-37665) and The Hertz Corporation (File No. 001-07541), as filed on August 24, 2023).  |  |
| 4.17                          | Hertz Holdings<br>Hertz | Series 2023-4 Supplement, dated as of August 24, 2023, among Hertz Vehicle Financing III LLC, as issuer,<br>The Hertz Corporation, as administrator, and The Bank of New York Mellon Trust Company, N.A., as trustee<br>(incorporated by reference to Exhibit 10.2 to the Current Report on Form 8-K of Hertz Global Holdings, Inc.<br>(File No. 001-37665) and The Hertz Corporation (File No. 001-07541), as filed on August 24, 2023).  |  |
| 4.18                          | Hertz Holdings<br>Hertz | Series 2024-1 Supplement, dated as of July 26, 2024, among Hertz Vehicle Financing III LLC, as issuer, The Hertz Corporation, as administrator, and The Bank of New York Mellon Trust Company, N.A., as trustee (incorporated by reference to Exhibit 10.1 to the Current Report on Form 8-K of Hertz Global Holdings, Inc. (File No. 001-37665) and The Hertz Corporation (File No. 001-07541), as filed on July 26, 2024).   |  |
| 4.19                          | Hertz Holdings<br>Hertz | Series 2024-2 Supplement, dated as of July 26, 2024, among Hertz Vehicle Financing III LLC, as issuer, The Hertz Corporation, as administrator, and The Bank of New York Mellon Trust Company, N.A., as trustee (incorporated by reference to Exhibit 10.2 to the Current Report on Form 8-K of Hertz Global Holdings, Inc. (File No. 001-37665) and The Hertz Corporation (File No. 001-07541), as filed on July 26, 2024).   |  |
| 4.20                          | Hertz Holdings<br>Hertz | Master Motor Vehicle Operating Lease and Servicing Agreement dated as of June 29, 2021, among Hertz Vehicle Financing III LLC, as lessor, The Hertz Corporation, as a lessee, servicer and guarantor, DTG Operations, Inc., as a lessee, and those permitted lessees from time to time party thereto (incorporated by reference to Exhibit 10.8 to the Current Report on Form 8-K of Hertz Global Holdings, Inc. (File No. 001-37665) and The Hertz Corporation (File No. 001-07541), as filed on July 7, 2021).   |  |
| 4.20.1                        | Hertz Holdings<br>Hertz | Amendment No. 1 dated June 27, 2022 to Master Motor Vehicle Operating Lease and Servicing Agreement dated as of June 29, 2021, among Hertz Vehicle Financing III LLC, as lessor, The Hertz Corporation,, as a lesse, servicer and guarantor, DTG Operations, Inc. as lessee, and those permitted lessees from time to time party thereto (incorporated by reference to Exhibit 10.4 to the Quarterly Report on Form 10-Q of Hertz Global Holdings, Inc. (File No. 001-37665) and The Hertz Corporation (File No. 001-07541), as filed on July 28, 2022). |  |

# EXHIBIT INDEX (Continued)

| Exhibit<br>Number<br>4.21 | Hertz Holdings<br>Hertz | Description<br>Administration Agreement, dated as of June 29, 2021, among Hertz Vehicle Financing III LLC, as issuer, The<br>Hertz Corporation, as administrator, and The Bank of New York Mellon Trust Company, N.A., as trustee   |
|---------------------------|-------------------------|---|
| 4.22                      | Hertz Holdings<br>Hertz | (incorporated by reference to Exhibit 10.9 to the Current Report on Form 8-K of Hertz Global Holdings, Inc.<br>(File No. 001-37665) and The Hertz Corporation (File No. 001-07541), as filed on July 7, 2021).<br>Amended and Restated Issuer Facility Agreement, as amended and restated on September 22, 2023, by and<br>among International Fleet Financing No. 2 B.V., Hertz Europe Limited, Credit Agricole Corporate and<br>Investment Bank, certain committed note purchasers, conduit investors and funding agents named therein,<br>and BNP Paribas Trust Corporation UK Limited (incorporated by reference to Exhibit 10.1 to the Current<br>Report on Form 8-K/A of Hertz Global Holdings, Inc. (File No. 001-37665) and The Hertz Corporation (File   |
| 4.22.1                    | Hertz Holdings<br>Hertz | No. 001-07541), as filed on September 26, 2023).<br>Amendment Deed dated April 16, 2024 relating to the amendment of the (i) Issuer Facility Agreement<br>originally dated 25 September 2018 (and as amended on 8 November 2019, 23 December 2020, 29 April<br>2021, 21 December 2021, 20 December 2022 and 22 September 2023); and (ii) Master Definitions and<br>Constructions Agreement originally dated 25 September 2018 (and as amended on 8 November 2019, 23<br>December 2020 and as further amended and restated on 29 April 2021, 21 December 2021, 21 June 2022,<br>20 December 2022 and 22 September 2023), entered into by and among, inter alia, International Fleet<br>Financing No. 2 B.V., Wilmington Trust SP Services (Dublin) Limited, Hertz Automobielen Nederland B.V.,<br>Stuurgroep Fleet (Netherlands) B.V., Stuurgroep Holland B.V., Stuurgroep Fleet (Netherlands) B.V. Sucursal<br>En Espana, Hertz France S.A.S., RAC Finance S.A.S., Hertz De Espana SLU, Hertz Autovermietung GMBH,<br>Hertz Fleet Limited, Eurotitrisation S.A., BNP Paribas, BNP Paribas, Italian Branch, BNP Paribas S.A., Hertz<br>Italiana S.R.L., IFM SPV S.R.L., Hertz Fleet Italiana S.R.L., Credit Agricole Corporate and Investment Bank,<br>Hertz Europe Limited, The Hertz Corporation, BNP Paribas, Luxembourg Branch, TMF SFS Management BV,<br>TMF France Management SARL, TMF France SAS, KPMG Advisory SAS, BNP Paribas Trust Corporation<br>UK Limited, BNP Paribas S.A., Dublin Branch, BNP Paribas S.A., Netherlands Branch, Banca Nazionale Del<br>Lavoro S.P.A., Sanne Trustee Services Limited, certain committed note purchasers, conduit investors and<br>funding agents named therein, Hertz Holdings Netherlands 2 B.V. and Hertz International Limited |
| 4.22.2                    | Hertz Holdings<br>Hertz | (incorporated by reference to Exhibit 10.3 to the Current Report on Form 8-K of Hertz Global Holdings, Inc.<br>(File No. 001-37665) and The Hertz Corporation (File No. 001-07541), as filed on April 22, 2024).<br>Amended and Restated Issuer Facility Agreement as amended and restated on June 26, 2024, by and<br>among International Fleet Financing No. 2 B.V., Hertz Europe Limited, Credit Agricole Corporate and<br>Investment Bank, certain committed note purchasers, conduit investors and funding agents named therein,<br>and BNP Paribas Trust Corporation U.K. Limited (incorporated by reference to Exhibit 10.1 to the Current<br>Report on Form 8-K of Hertz Global Holdings, Inc. (File No. 001-37665) and The Hertz Corporation (File No.   |
| 4.22.3                    | Hertz Holdings<br>Hertz | <u>001-07541), as filed on June 28, 2024).</u><br><u>Amended and Restated Performance Guarantee and Indemnity Deed, dated as of December 20, 2022, by</u><br><u>and among The Hertz Corporation, Stuurgroep Fleet (Netherlands) B.V., RAC Finance S.A.S., Hertz Fleet</u><br><u>Limited, Stuurgroep Fleet (Netherlands) B.V., Sucursal en Espana, and BNP Paribas Trust Corporation UK</u><br><u>Limited (incorporated by reference to Exhibit 10.3 to the Current Report on Form 8-K of Hertz Global</u><br><u>Holdings, Inc. (File No. 001-37665) and The Hertz Corporation (File No. 001-07541), as filed on December</u><br><u>22, 2022).</u>   |
| 4.22.4                    | Hertz Holdings<br>Hertz | Amended and Restated Performance Guarantee and Indemnity Deed, dated as of June 26, 2024, by and<br>among The Hertz Corporation, Stuurgroep Fleet (Netherlands) B.V., RAC Finance S.A.S., Hertz Fleet<br>Limited, Stuurgroep Fleet (Netherlands) B.V., Sucursal en Espana, and BNP Paribas Trust Corporation UK<br>Limited (incorporated by reference to Exhibit 10.3 to the Current Report on Form 8-K of Hertz Global<br>Holdings, Inc. (File No. 001-37665) and The Hertz Corporation (File No. 001-07541), as filed on June 28,<br>2024).   |

# EXHIBIT INDEX (Continued)

| Exhibit<br>Number<br>4.22.5 | Hertz Holdings<br>Hertz | Description<br>Amended and Restated Dutch Master Lease and Servicing Agreement, amended and restated on September<br>22, 2023, by and among Stuurgroep Fleet (Netherlands) B.V., Hertz Automobielen Nederland B.V., those<br>Permitted Lessees from time to time becoming Lessees thereunder, and BNP Paribas Trust Corporation UK<br>Limited (incorporated by reference to Exhibit 10.4 to the Quarterly Report on Form 10-Q of Hertz Global<br>Holdings, Inc. (File No. 001-37665) and The Hertz Corporation (File No. 001-07541), as filed on October 26,<br>2023).          |
|-----------------------------|-------------------------|---|
| 4.22.6                      | Hertz Holdings<br>Hertz | Amended and Restated Dutch Master Lease and Servicing Agreement, amended and restated on June 26, 2024, by and among Stuurgroep Fleet (Netherlands) B.V., Hertz Automobielen Nederland B.V., those Permitted Lessees from time to time becoming Lessees thereunder, and BNP Paribas Trust Corporation UK Limited (incorporated by reference to Exhibit 10.8 to the Quarterly Report on Form 10-Q of Hertz Global Holdings, Inc. (File No. 001-37665) and The Hertz Corporation (File No. 001-07541), as filed on August 1, 2024).   |
| 4.22.7                      | Hertz Holdings<br>Hertz | Amended and Restated French Master Lease and Servicing Agreement, amended and restated on<br>September 22, 2023, by and among RAC Finance SAS., Hertz France SAS., those Permitted Lessees from<br>time to time becoming Lessees thereunder, and BNP Paribas Trust Corporation UK Limited (incorporated by<br>reference to Exhibit 10.5 to the Quarterly Report on Form 10-Q of Hertz Global Holdings, Inc. (File No. 001-<br>37665) and The Hertz Corporation (File No. 001-07541), as filed on October 26, 2023).   |
| 4.22.8                      | Hertz Holdings<br>Hertz | Amended and Restated French Master Lease and Servicing Agreement, amended and restated on June 26, 2024, by and among RAC Finance SAS., Hertz France SAS., those Permitted Lessees from time to time becoming Lessees thereunder, and BNP Paribas Trust Corporation UK Limited (incorporated by reference to Exhibit 10.9 to the Quarterly Report on Form 10-Q of Hertz Global Holdings, Inc. (File No. 001-37665) and The Hertz Corporation (File No. 001-07541), as filed on August 1, 2024).   |
| 4.22.9                      | Hertz Holdings<br>Hertz | Amended and Restated German Master Lease and Servicing Agreement, amended and restated on<br>September 22, 2023, by and among Hertz Fleet Limited, Hertz Autovermietung GMBH, those Permitted<br>Lessees from time to time becoming Lessees thereunder, and BNP Paribas Trust Corporation UK Limited<br>(incorporated by reference to Exhibit 10.6 to the Quarterly Report on Form 10-Q of Hertz Global Holdings,<br>Inc. (File No. 001-37665) and The Hertz Corporation (File No. 001-07541), as filed on October 26, 2023).   |
| 4.22.10                     | Hertz Holdings<br>Hertz | Amended and Restated German Master Lease and Servicing Agreement, amended and restated on June 26, 2024, by and among Hertz Fleet Limited, Hertz Autovermietung GMBH, those Permitted Lessees from time to time becoming Lessees thereunder, and BNP Paribas Trust Corporation UK Limited (incorporated by reference to Exhibit 10.10 to the Quarterly Report on Form 10-Q of Hertz Global Holdings, Inc. (File No. 001-37665) and The Hertz Corporation (File No. 001-07541), as filed on August 1, 2024).   |
| 4.22.11                     | Hertz Holdings<br>Hertz | Italian Master Lease Agreement dated as of December 20, 2022, by and among IFM SPV S.R.L., Hertz<br>Italiana S.R.L., those Permitted Lessees from time to time becoming Lessees thereunder, Hertz Fleet Italiana<br>S.R.L., International Fleet Financing No. 2 B.V., and Banca Finanziaria Internationazionale S.P.A.<br>(incorporated by reference to Exhibit 4.14.5 to the Annual Report on Form 10-K of Hertz Global Holdings, Inc.<br>(File No. 001-37665) and The Hertz Corporation (File No. 001-07541), as filed on February 7, 2023).                                  |
| 4.22.12                     | Hertz Holdings<br>Hertz | Amended and Restated Italian Master Lease Agreement, amended and restated on June 26, 2024, by and<br>among IFM SPV S.R.L., Hertz Italiana S.R.L., those Permitted Lessees from time to time becoming Lessees<br>thereunder, Hertz Fleet Italiana S.R.L., International Fleet Financing No. 2 B.V., and Banca Finanziaria<br>Internationazionale S.P.A. (incorporated by reference to Exhibit 10.11 to the Quarterly Report on Form 10-Q<br>of Hertz Global Holdings, Inc. (File No. 001-37665) and The Hertz Corporation (File No. 001-07541), as filed<br>on August 1, 2024). |

# EXHIBIT INDEX (Continued)

| Exhibit<br>Number           | Description  |
|-----------------------------|--|
| 4.22.13 Hertz Hold<br>Hertz | ngs <u>Amended and Restated Spanish Master Lease and Servicing Agreement, amended and restated on</u><br><u>September 22, 2023, by and among Stuurgroep Fleet (Netherlands) B.V., Stuurgroep Fleet (Netherlands)</u><br><u>B.V., Sucursal en Espana, Hertz de Espana, S.L.U., those Permitted Lessees from time to time becoming</u><br><u>Lessees thereunder, and BNP Paribas Trust Corporation UK Limited (incorporated by reference to Exhibit</u><br><u>10.7 to the Quarterly Report on Form 10-Q of Hertz Global Holdings, Inc. (File No. 001-37665) and The Hertz</u><br><u>Corporation (File No. 001-07541), as filed on October 26, 2023).</u>   |
| 4.22.14 Hertz Hold<br>Hertz | ngs Amended and Restated Spanish Master Lease and Servicing Agreement, amended and restated on June 26,<br>2024, by and among Stuurgroep Fleet (Netherlands) B.V., Stuurgroep Fleet (Netherlands) B.V., Sucursal en<br>Espana, Hertz de Espana, S.L.U., those Permitted Lessees from time to time becoming Lessees thereunder,<br>and BNP Paribas Trust Corporation UK Limited (incorporated by reference to Exhibit 10.12 to the Quarterly<br>Report on Form 10-Q of Hertz Global Holdings, Inc. (File No. 001-37665) and The Hertz Corporation (File No.<br>001-07541), as filed on August 1, 2024).   |
| 4.22.15 Hertz Hold<br>Hertz | ngs <u>Belgian Master Instalment Sale and Administration Agreement, dated June 26, 2024, by and among Stuurgroep Fleet (Netherlands) B.V., Hertz Belgium BV, those Permitted Instalment Purchasers from time to time becoming Instalment Purchasers thereunder, and BNP Paribas Trust Corporation UK Limited (incorporated by reference to Exhibit 10.13 to the Quarterly Report on Form 10-Q of Hertz Global Holdings, Inc. (File No. 001-37665) and The Hertz Corporation (File No. 001-07541), as filed on August 1, 2024).</u>   |
| 4.22.16 Hertz Hold<br>Hertz | September 22, 2023, by and among International Fleet Financing No. 2 B.V., Hertz Automobielen Nederland<br>B.V., Stuurgroep Fleet (Netherlands) B.V., Hertz France S.A.S., RAC Finance S.A.S., Hertz De Espana SL,<br>Hertz Autovermietung GMBH, Hertz Fleet Limited, Eurotitrisation S.A., BNP Paribas, BNP Paris, Italian<br>Branch, BNP Paribas S.A., Hertz Italiana S.R.L., IFM SPV S.R.L., Hertz Fleet Italiana S.R.L., Credit Agricole<br>Corporate and Investment Bank, Hertz Europe Limited, The Hertz Corporation, BNP Paribas, Luxembourg<br>Branch, TMF SFS Management BV, TMF France Management SARL, TMF France SAS, KPMG Advisory<br>SAS., BNP Paribas Trust Corporation UK Limited, BNP Paribas S.A., Dublin Branch, BNP Paribas S.A.,<br>Netherlands Branch, Banca Nazionale Del Lavoro S.P.A., Sanne Trustee Services Limited, certain committed<br>note purchasers, conduit investors and funding agents named therein, Hertz Holdings Netherlands 2 B.V. and<br>Hertz International Limited (incorporated by reference to Exhibit 10.2 to the Current Report on Form 8-K/A of<br>Hertz Global Holdings, Inc. (File No. 001-37665) and The Hertz Corporation (File No. 001-07541), as filed on<br>September 26, 2023). |
| 4.22.17 Hertz Hold<br>Hertz | ngs Amended and Restated Master Definitions and Constructions Agreement as amended and restated on June 26, 2024, by and among International Fleet Financing No. 2 B.V., Hertz Automobielen Nederland B.V., Stuurgroep Fleet (Netherlands) B.V., Hertz France S.A.S., RAC Finance S.A.S., Hertz De Espana SLU, Hertz Autovermietung GMBH, Hertz Fleet Limited, Eurotitrisation S.A., BNP Paribas, BNP Paribas, Italian Branch, BNP Paribas S.A., Hertz Italiana S.R.L., IFM SPV S.R.L., Hertz Fleet Italiana S.R.L., Credit Agricole Corporate and Investment Bank, Hertz Europe Limited, The Hertz Corporation, BNP Paribas, Luxembourg Branch, TMF SFS Management BV, TMF France Management SARL, TMF France SAS, KPMG Advisory SAS, BNP Paribas Trust Corporation UK Limited, BNP Paribas S.A., Dublin Branch, BNP Paribas S.A., Netherlands Branch, Banca Nazionale Del Lavoro S.P.A., Sanne Trustee Services Limited, certain committed note purchasers, conduit investors and funding agents named therein, Hertz Holdings Netherlands 2 B.V. and Hertz Global Holdings, Inc. (File No. 001-37665) and The Hertz Corporation (File No. 001-07541), as filed on June 28, 2024).   |
| 10.1 Hertz Hold<br>Hertz    | ngs Tax Matters Agreement, dated June 30, 2016, by among Herc Holdings Inc., The Hertz Corporation, Herc Rentals Inc. and Hertz Global Holdings, Inc. (incorporated by reference to Exhibit 10.2 to the Current Report on Form 8-K of Hertz Global Holdings, Inc. (File No. 001-37665), as filed on July 7, 2016).   |

# EXHIBIT INDEX (Continued)

| Exhibit<br>Number<br>10.2 | Hertz Holdings<br>Hertz | Description<br>Employee Matters Agreement, dated June 30, 2016, by and between Hertz Global Holdings, Inc. and Herc<br>Holdings Inc. (incorporated by reference to Exhibit 10.3 to the Current Report on Form 8-K of Hertz Global  |
|---------------------------|-------------------------|--|
| 10.3                      | Hertz Holdings<br>Hertz | Holdings, Inc. (File No. 001-37665), as filed on July 7, 2016).<br>Stock and Asset Purchase Agreement by and between Hertz Global Holdings, Inc., Donlen Corporation,<br>certain subsidiaries of Donlen Corporation and Freedom Acquirer LLC, dated November 25, 2020<br>(incorporated by reference to Exhibit 10.1 to the Current Report on Form 8-K of Hertz Global Holdings, Inc.<br>(File No. 001-37665) and The Hertz Corporation (File No. 001-07541), as filed on November 30, 2020).   |
| 10.4                      | Hertz Holdings<br>Hertz | Warrant Agreement, dated as of June 30, 2021, by and between Hertz Global Holdings, Inc. and Computershare Inc. and Computershare Trust Company, N.A., collectively as warrant agent (incorporated by reference to Exhibit 10.1 to the Current Report on Form 8-K of Hertz Global Holdings, Inc. (File No. 001-37665) and The Hertz Corporation (File No. 001-07541), as filed on July 7, 2021).   |
| 10.5                      | Hertz Holdings<br>Hertz | Registration Rights Agreement, dated as of June 30, 2021, by and among Hertz Global Holdings, Inc. and the Holder Party thereto (incorporated by reference to Exhibit 10.2 to the Current Report on Form 8-K of Hertz Global Holdings, Inc. (File No. 001-37665) and The Hertz Corporation (File No. 001-07541), as filed on July 7, 2021).  |
| 10.5.1                    | Hertz Holdings<br>Hertz | Amendment to Registration Rights Agreement dated as of October 26, 2021 by and among Hertz Global Holdings, Inc. and the stockholders signatory thereto (incorporated by reference to Exhibit 10.1 to the Current Report on Form 8-K of Hertz Global Holdings, Inc. (File No. 001-37665) and The Hertz Corporation (File No. 001-07541), as filed on October 27, 2021).  |
| 10.6                      | Hertz Holdings<br>Hertz | Credit Agreement, dated as of June 30, 2021, by and among The Hertz Corporation and the Subsidiary<br>Borrowers party thereto as borrowers, the Several Lenders and Issuing Lenders from time to time parties<br>thereto, and Barclays Bank PLC, as administrative agent and collateral agent (incorporated by reference to<br>Exhibit 10.3 to the Current Report on Form 8-K of Hertz Global Holdings, Inc. (File No. 001-37665) and The<br>Hertz Corporation (File No. 001-07541), as filed on July 7, 2021).                              |
| 10.6.1                    | Hertz Holdings<br>Hertz | Amendment No. 1 dated August 3, 2021 to Credit Agreement dated June 30, 2021, by and among The Hertz Corporation and the Subsidiary Borrowers party thereto as borrowers, the Several Lenders and Issuing Lenders from time to time parties thereto, and Barclays Bank PLC, as administrative agent and collateral agent (incorporated by reference to Exhibit 10.4 to the Quarterly Report on Form 10-Q of Hertz Global Holdings, Inc. (File No. 001-37665) and The Hertz Corporation (File No. 001-07541), as filed on April 27, 2022).    |
| 10.6.2                    | Hertz Holdings<br>Hertz | Amendment No. 2 dated November 23, 2021 to Credit Agreement dated June 30, 2021, by and among The Hertz Corporation and the Subsidiary Borrowers party thereto as borrowers, the Several Lenders and Issuing Lenders from time to time parties thereto, and Barclays Bank PLC, as administrative agent and collateral agent (incorporated by reference to Exhibit 10.5 to the Quarterly Report on Form 10-Q of Hertz Global Holdings, Inc. (File No. 001-37665) and The Hertz Corporation (File No. 001-07541), as filed on April 27, 2022). |
| 10.6.3                    | Hertz Holdings<br>Hertz | Amendment No. 3 dated March 31, 2022 to Credit Agreement dated June 30, 2021, by and among The Hertz Corporation and the Subsidiary Borrowers party thereto as borrowers, the Several Lenders and Issuing Lenders from time to time parties thereto, and Barclays Bank PLC, as administrative agent and collateral agent (incorporated by reference to Exhibit 10.4 to the Current Report on Form 8-K of Hertz Global Holdings, Inc. (File No. 001-37665) and The Hertz Corporation (File No. 001-07541), as filed on April 1, 2022).        |
| 10.6.4                    | Hertz Holdings<br>Hertz | Amendment No. 4 dated May 13, 2022 to Credit Agreement dated June 30, 2021, by and among The Hertz Corporation and the Subsidiary Borrowers party thereto as borrowers, the Several Lenders and Issuing Lenders from time to time parties thereto, and Barclays Bank PLC, as administrative agent and collateral agent (incorporated by reference to Exhibit 10.1 to the Current Report on Form 8-K of Hertz Global Holdings, Inc. (File No. 001-37665) and The Hertz Corporation (File No. 001-07541), as filed on May 13, 2022).           |

# EXHIBIT INDEX (Continued)

| Exhibit<br>Number |                         | Description  |
|-------------------|-------------------------|--|
| 10.6.5            | Hertz Holdings<br>Hertz | Amendment No. 5 dated June 23, 2022 to Credit Agreement dated June 30, 2021, by and among The Hertz<br>Corporation and the Subsidiary Borrowers party thereto as borrowers, the Several Lenders and Issuing<br>Lenders from time to time parties thereto, and Barclays Bank PLC, as administrative agent and collateral<br>agent (incorporated by reference to Exhibit 10.2 to the Current Report on Form 8-K of Hertz Global Holdings,<br>Inc. (File No. 001-37665) and The Hertz Corporation (File No. 001-07541), as filed on June 27, 2022). |
| 10.6.6            | Hertz Holdings<br>Hertz | Amendment No. 6 dated May 3, 2023 to Credit Agreement dated June 30, 2021, by and among The Hertz Corporation and the Subsidiary Borrowers party thereto as borrowers, the Several Lenders and Issuing Lenders from time to time parties thereto, and Barclays Bank PLC, as administrative agent and collateral agent (incorporated by reference to Exhibit 10.1 to the Quarterly Report on Form 10-Q of Hertz Global Holdings, Inc. (File No. 001-37665) and The Hertz Corporation (File No. 001-07541), as filed on July 27, 2023).            |
| 10.6.7            | Hertz Holdings<br>Hertz | Amendment No. 7 dated November 17, 2023 to Credit Agreement dated June 30, 2021, by and among The Hertz Corporation and the Subsidiary Borrowers party thereto as borrowers, the Several Lenders and Issuing Lenders from time to time parties thereto, and Barclays Bank PLC, as administrative agent and collateral agent (incorporated by reference to Exhibit 10.1 to the Current Report on Form 8-K of Hertz Global Holdings, Inc. (File No. 001-37665) and The Hertz Corporation (File No. 001-07541), as filed on November 17, 2023).     |
| 10.6.8            | Hertz Holdings<br>Hertz | Amendment No. 8, dated April 16, 2024, to Credit Agreement, dated June 30, 2021, by and among The Hertz Corporation, the Subsidiary Borrowers party thereto, Rental Car Intermediate Holdings, LLC, the other guarantors party thereto, Barclays Bank PLC, as administrative agent, and the Revolving Lenders party thereto (incorporated by reference to Exhibit 10.1 to the Current Report on Form 8-K of Hertz Global Holdings, Inc. (File No. 001-37665) and The Hertz Corporation (File No. 001-07541), as filed on April 22, 2024).        |
| 10.6.9            | Hertz Holdings<br>Hertz | Amendment No. 9, dated as of May 3, 2024, to Credit Agreement, dated as of June 30, 2021, by and among The Hertz Corporation, the Subsidiary Borrowers party thereto, and Barclays Bank PLC, as administrative agent and collateral agent (incorporated by reference to Exhibit 10.3 to the Quarterly Report on Form 10-Q of Hertz Global Holdings, Inc. (File No. 001-37665) and The Hertz Corporation (File No. 001-07541), as filed on August 1, 2024).   |
| 10.7              | Hertz Holdings<br>Hertz | Note Purchase Agreement, dated as of June 19, 2024, among The Hertz Corporation and the several investors party thereto (incorporated by reference to Exhibit 10.1 to the Current Report on Form 8-K of Hertz Global Holdings, Inc. (File No. 001-37665) and The Hertz Corporation (File No. 001-07541), as filed on June 21, 2024).   |
| 10.8              | Hertz Holdings<br>Hertz | Guarantee Agreement, dated as of July 26, 2024, by and between Hertz Global Holdings, Inc. and Barclays<br>Bank PLC, as administrative agent (incorporated by reference to Exhibit 10.3 to the Current Report on Form<br>8-K of Hertz Global Holdings, Inc. (File No. 001-37665) and The Hertz Corporation (File No. 001-07541), as<br>filed on July 26, 2024).  |
| 10.9              | Hertz Holdings<br>Hertz | Aircraft Time Sharing Agreement, dated as of April 22, 2022 between The Hertz Corporation and Stephen M. Scherr (incorporated by reference to Exhibit 10.21 to the Quarterly Report on Form 10-Q of Hertz Global Holdings, Inc. (File No. 001-37665) and The Hertz Corporation (File No. 001-07541), as filed on July 28, 2022). <sup>+</sup>  |
| 10.10             | Hertz Holdings<br>Hertz | The Hertz Corporation Account Balance Defined Benefit Pension Plan (incorporated by reference to Exhibit 10.12 to Amendment No. 1 to the Registration Statement on Form S-1 of The Hertz Corporation (File No. 333-125764), as filed on August 30, 2005).†   |
| 10.11             | Hertz Holdings<br>Hertz | The Hertz Corporation (U.K.) 1972 Pension Plan (incorporated by reference to Exhibit 10.13 to Amendment No. 1 to the Registration Statement on Form S-1 (File No. 333-125764), as filed on August 30, 2005).†  |
| 10.11.1           | Hertz Holdings<br>Hertz | The Hertz Corporation (U.K.) Supplementary Unapproved Pension Scheme (incorporated by reference to Exhibit 10.14 to Amendment No. 1 to the Registration Statement on Form S-1 of The Hertz Corporation (File No. 333-125764), as filed on August 30, 2005).†   |

# EXHIBIT INDEX (Continued)

| Exhibit<br>Number |                         | Description   |
|-------------------|-------------------------|---|
|                   |                         | Description   |
| 10.12             | Hertz Holdings<br>Hertz | Form of Director and Officer Indemnification Agreement (incorporated by reference to Exhibit 10.10 to the Annual Report on Form 10-K of Hertz Global Holdings, Inc. (File No. 001-37665) and The Hertz Corporation (File No. 001-07541), as filed on February 23, 2022).  |
| 10.13             | Hertz Holdings<br>Hertz | Hertz Global Holdings, Inc. Amended and Restated Directors' Compensation Policy, dated January 31, 2024<br>(incorporated by reference to Exhibit 10.10 to the Annual Report on Form 10-K of Hertz Global Holdings, Inc.<br>(File No. 001-37665) and The Hertz Corporation (File No. 001-07541), as filed on February 12, 2024). |
| 10.14             | Hertz Holdings<br>Hertz | Hertz Global Holdings, Inc. 2021 Omnibus Incentive Plan (incorporated by reference to Exhibit 10.1 to the Current Report on Form 8-K of Hertz Global Holdings, Inc. (File No. 001-37665) and The Hertz Corporation (File No. 001-07541), as filed on November 2, 2021).   |
| 10.15             | Hertz Holdings<br>Hertz | Form of Non-Employee Director Restricted Stock Unit Agreement under the 2021 Omnibus Incentive Plan (incorporated by reference to Exhibit 10.4 to the Current Report on Form 8-K of Hertz Global Holdings, Inc. (File No. 001-37665) and The Hertz Corporation (File No. 001-07541), as filed on November 2, 2021).             |
| 10.16             | Hertz Holdings<br>Hertz | Form of Employee Stock Option Agreement under the 2021 Omnibus Incentive Plan (incorporated by reference to Exhibit 10.2 to the Current Report on Form 8-K of Hertz Global Holdings, Inc. (File No. 001-37665) and The Hertz Corporation (File No. 001-07541), as filed on November 2, 2021).                                   |
| 10.17             | Hertz Holdings<br>Hertz | Form of Restricted Stock Unit Agreement (2022) under the 2021 Omnibus Incentive Plan (incorporated by reference to Exhibit 10.18 to the Quarterly Report on Form 10-Q of Hertz Global Holdings, Inc. (File No. 001-37665) and The Hertz Corporation (File No. 001-07541), as filed on July 28, 2022).                           |
| 10.18             | Hertz Holdings<br>Hertz | Form of Restricted Stock Unit Agreement (2024) under the 2021 Omnibus Incentive Plan (incorporated by reference to Exhibit 10.1 to the Quarterly Report on Form 10-Q of Hertz Global Holdings, Inc. (File No. 001-37665) and The Hertz Corporation (File No. 001-07541), as filed on April 25, 2024).                           |
| 10.19             | Hertz Holdings<br>Hertz | Form of Performance Stock Unit Agreement (2022) under the 2021 Omnibus Incentive Plan (incorporated by reference to Exhibit 10.19 to the Quarterly Report on Form 10-Q of Hertz Global Holdings, Inc. (File No. 001-37665) and The Hertz Corporation (File No. 001-07541), as filed on July 28, 2022).†                         |
| 10.20             | Hertz Holdings<br>Hertz | Form of Performance Stock Unit Agreement (2024) under the 2021 Omnibus Incentive Plan (incorporated by reference to Exhibit 10.2 to the Quarterly Report on Form 10-Q of Hertz Global Holdings, Inc. (File No. 001-37665) and The Hertz Corporation (File No. 001-07541), as filed on April 25, 2024).                          |
| 10.21             | Hertz Holdings<br>Hertz | Form of Executive Sign-On Performance Stock Unit Agreement under the 2021 Omnibus Incentive Plan (incorporated by reference to Exhibit 10.20 to the Quarterly Report on Form 10-Q of Hertz Global Holdings, Inc. (File No. 001-37665) and The Hertz Corporation (File No. 001-07541), as filed on July 28, 2022).               |
| 10.22             | Hertz Holdings<br>Hertz | 2021 Hertz Global Holdings, Inc. Severance Plan for Senior Executives, amended and restated as of December 11, 2023. <sup>†</sup> *   |
| 10.23             | Hertz Holdings<br>Hertz | Offer Letter, dated May 29, 2024, between Scott Haralson and Hertz Global Holdings, Inc. (incorporated by reference to Exhibit 10.16 to the Quarterly Report on Form 10-Q of Hertz Global Holdings, Inc. (File No. 001-37665) and The Hertz Corporation (File No. 001-07541), as filed on August 1, 2024).                      |
| 10.24             | Hertz Holdings<br>Hertz | Employment Agreement, dated as of February 3, 2022, between Hertz Global Holdings, Inc., and Stephen M. Scherr (incorporated by reference to Exhibit 10.7 to the Quarterly Report on Form 10-Q of Hertz Global Holdings, Inc. (File No. 001-37665) and The Hertz Corporation (File No. 001-07541), as filed on April 27, 2022). |
| 10.25             | Hertz Holdings<br>Hertz | Employment Agreement, dated March 15, 2024, between Hertz Global Holdings, Inc. and Gil West (incorporated by reference to Exhibit 10.1 to the Current Report on Form 8-K of Hertz Global Holdings, Inc. (File No. 001-37665) and The Hertz Corporation (File No. 001-07541), as filed on March 18, 2024).                      |

# EXHIBIT INDEX (Continued)

| Exhibit |                         | Description   |
|---------|-------------------------|---|
| Number  |                         | Description   |
| 10.26   | Hertz Holdings<br>Hertz | Offer Letter between Colleen Batcheler and Hertz Global Holdings, Inc. dated April 4, 2022 (incorporated by reference to Exhibit 10.25 to the Annual Report on Form 10-K of Hertz Global Holdings, Inc. (File No. 001-<br>37665) and The Hertz Corporation (File No. 001-07541), as filed on February 7, 2023).   |
| 10.27   | Hertz Holdings<br>Hertz | Offer Letter between Eric Leef and Hertz Global Holdings, Inc. dated September 2, 2020 (incorporated by reference to Exhibit 10.28 to the Annual Report on Form 10-K of Hertz Global Holdings, Inc. (File No. 001-37665) and The Hertz Corporation (File No. 001-07541), as filed on February 7, 2023).   |
| 10.28   | Hertz Holdings<br>Hertz | Offer Letter between Alexandra Brooks and Hertz Global Holdings, Inc. dated July 25, 2023 (incorporated by reference to Exhibit 10.9 to the Quarterly Report on Form 10-Q of Hertz Global Holdings, Inc. (File No. 001-37665) and The Hertz Corporation (File No. 001-07541), as filed on October 26, 2023).  |
| 10.29   | Hertz Holdings<br>Hertz | Offer Letter between Justin Keppy and Hertz Global Holdings, Inc. dated October 12, 2023 (incorporated by reference to Exhibit 10.25 to the Annual Report on Form 10-K of Hertz Global Holdings, Inc. (File No. 001-37665) and The Hertz Corporation (File No. 001-07541), as filed on February 12, 2024).  |
| 10.30   | Hertz Holdings<br>Hertz | Separation Agreement and General Release of All Claims, entered on June 6, 2024, by and among Justin Keppy, Hertz Global Holdings, Inc. and The Hertz Corporation (incorporated by reference to Exhibit 10.17 to the Quarterly Report on Form 10-Q of Hertz Global Holdings, Inc. (File No. 001-37665) and The Hertz Corporation (File No. 001-07541), as filed on August 1, 2024). |
| 10.31   | Hertz Holdings<br>Hertz | Offer Letter, dated June 28, 2024, between Sandeep Dube and Hertz Global Holdings, Inc. (incorporated by reference to Exhibit 10.4 to the Quarterly Report on Form 10-Q of Hertz Global Holdings, Inc. (File No. 001-37665) and The Hertz Corporation (File No. 001-07541), as filed on November 12, 2024).   |
| 10.32   | Hertz Holdings<br>Hertz | Offer Letter, dated June 25, 2024, between Katherine Lee Martin and Hertz Global Holdings, Inc. (incorporated by reference to Exhibit 10.5 to the Quarterly Report on Form 10-Q of Hertz Global Holdings, Inc. (File No. 001-37665) and The Hertz Corporation (File No. 001-07541), as filed on November 12, 2024).   |
| 19.1    | Hertz Holdings<br>Hertz | Insider Trading Policy.*  |
| 21.1    | Hertz Holdings<br>Hertz | The List of Subsidiaries of Hertz Global Holdings, Inc. and The Hertz Corporation.*   |
| 23.1    | Hertz Holdings          | Consent of Independent Registered Public Accounting Firm.*  |
| 31.1    | Hertz Holdings          | Certification of Chief Executive Officer pursuant to Rule 13a-14(a)/15d-14(a).*   |
| 31.2    | Hertz Holdings          | Certification of Chief Financial Officer pursuant to Rule 13a-14(a)/15d-14(a).*   |
| 31.3    | Hertz                   | Certification of Chief Executive Officer pursuant to Rule 13a-14(a)/15d-14(a).*   |
| 31.4    | Hertz                   | Certification of Chief Financial Officer pursuant to Rule 13a-14(a)/15d-14(a).*   |
| 32.1    | Hertz Holdings          | Certification of Chief Executive Officer pursuant to 18 U.S.C. Section 1350.**  |
| 32.2    | Hertz Holdings          | Certification of Chief Financial Officer pursuant to 18 U.S.C. Section 1350.**  |
| 32.3    | Hertz                   | Certification of Chief Executive Officer pursuant to 18 U.S.C. Section 1350.**  |
| 32.4    | Hertz                   | Certification of Chief Financial Officer pursuant to 18 U.S.C. Section 1350.**  |
| 97.1    | Hertz Holdings<br>Hertz | Hertz Global Holdings, Inc. Covered Officer Compensation Clawback Policy, effective as of October 2, 2023<br>(incorporated by reference to Exhibit 97.1 to the Annual Report on Form 10-K of Hertz Global Holdings, Inc.<br>(File No. 001-37665) and The Hertz Corporation (File No. 001-07541), as filed on February 12, 2024).  |

# **EXHIBIT INDEX (Continued)**

| Exhibit<br>Number<br>101.INS | Hertz Holdings<br>Hertz | <b>Description</b><br>Inline XBRL Instance Document (The instance document does not appear in the Interactive Data File<br>because its XBRL tags are embedded within the Inline XBRL document.)* |
|------------------------------|-------------------------|--|
| 101.SCH                      | Hertz Holdings<br>Hertz | Inline XBRL Taxonomy Extension Schema Document.*   |
| 101.CAL                      | Hertz Holdings<br>Hertz | Inline XBRL Taxonomy Extension Calculation Linkbase Document.*   |
| 101.DEF                      | Hertz Holdings<br>Hertz | Inline XBRL Taxonomy Extension Definition Linkbase Document.*  |
| 101.LAB                      | Hertz Holdings<br>Hertz | Inline XBRL Taxonomy Extension Label Linkbase Document.*   |
| 101.PRE                      | Hertz Holdings<br>Hertz | Inline XBRL Taxonomy Extension Presentation Linkbase Document.*  |
| 104                          | Hertz Holdings<br>Hertz | Cover Page Interactive Data File (Embedded within the Inline XBRL document and included in Exhibit 101).*  |

† Indicates management contract or compensatory plan or arrangement.

\* Filed herewith

\*\*Furnished herewith

#### HERTZ GLOBAL HOLDINGS, INC. AND SUBSIDIARIES THE HERTZ CORPORATION AND SUBSIDIARIES

#### SIGNATURES

Pursuant to the requirements of Section 13 or 15(d) of the Securities Exchange Act of 1934, the registrants have duly caused this report to be signed on its behalf by the undersigned, thereunto duly authorized, in Lee County, Florida on the 18th day of February 2025.

HERTZ GLOBAL HOLDINGS, INC. THE HERTZ CORPORATION (Registrants)

| By:    | /s/ SCOTT M. HARALSON                                |
|--------|--|
| Name:  | Scott M. Haralson                                    |
| Title: | Executive Vice President and Chief Financial Officer |

171

#### HERTZ GLOBAL HOLDINGS, INC. AND SUBSIDIARIES THE HERTZ CORPORATION AND SUBSIDIARIES

Pursuant to the requirements of the Securities Exchange Act of 1934, this report has been signed below by the following persons on behalf of the registrants and in the capacities indicated on February 18, 2025:

| Signature  | Title  |  |
|--|--|--|
| /s/ W. GIL WEST<br>W. Gil West                           | Chief Executive Officer of the Registrants and Director of the Registrants (Principal Executive Officer)                                       |  |
| /s/ SCOTT M. HARALSON<br>Scott M. Haralson               | Executive Vice President and Chief Financial Officer of the Registrants and<br>Director of The Hertz Corporation (Principal Financial Officer) |  |
| /s/ FRANCIS S. BLAKE<br>Francis S. Blake                 | Director of Hertz Global Holdings, Inc.  |  |
| /s/ LUCY CLARK DOUGHERTY                                 | Director of Hertz Global Holdings, Inc.  |  |
| Lucy Clark Dougherty<br>/s/ COLIN FARMER<br>Colin Farmer | Director of Hertz Global Holdings, Inc.  |  |
| /s/ JENNIFER FEIKIN<br>Jennifer Feikin                   | Director of Hertz Global Holdings, Inc.  |  |
| /s/ MARK FIELDS<br>Mark Fields                           | Director of Hertz Global Holdings, Inc.  |  |
| /s/ VINCENT J. INTRIERI<br>Vincent J. Intrieri           | Director of Hertz Global Holdings, Inc.  |  |
| /s/ MICHAEL GREGORY O'HARA<br>Michael Gregory O'Hara     | Director of Hertz Global Holdings, Inc.  |  |
| /s/ ANDREW SHANNAHAN<br>Andrew Shannahan                 | Director of Hertz Global Holdings, Inc.  |  |
| /s/ EVANGELINE VOUGESSIS                                 | Director of Hertz Global Holdings, Inc.  |  |
| Evangeline Vougessis                                     |  |  |
| /s/ THOMAS WAGNER<br>Thomas Wagner                       | Director of Hertz Global Holdings, Inc.  |  |
| /s/ SANDEEP DUBE   | Director of The Hertz Corporation  |  |
| Sandeep Dube   |  |  |

172

#### 2021 HERTZ GLOBAL HOLDINGS, INC. SEVERANCE PLAN FOR SENIOR EXECUTIVES

WHEREAS, the Company wishes to establish the 2021 Hertz Global Holdings, Inc. Severance Plan for Senior Executives, as may be amended from time to time (the "Plan") as set forth herein, which shall replace the prior Amended and Restated Hertz Global Holdings, Inc. Severance Plan for Senior Executives that was originally adopted on February 1, 2008, as amended on each of November 14, 2012, February 11, 2013, February 25, 2016, January 3, 2017, May 22, 2020, and December 11, 2023 (the "Prior Plan").

NOW, THEREFORE, the Company establishes the Plan in accordance with the following terms:

#### ARTICLE I BACKGROUND, PURPOSE AND TERM OF PLAN

Section 1.01 Purpose of the Plan. The purpose of the Plan is to provide Participants with certain compensation and benefits as set forth in the Plan in the event the Participant's employment with the Company or a Subsidiary is terminated in a Qualifying Termination. The Plan is not intended to be an "<u>employee pension benefit plan</u>" or "<u>pension plan</u>" within the meaning of Section 3(2) of ERISA. Rather, the Plan is intended to be a "<u>welfare benefit plan</u>" within the meaning of Section 3(1) of ERISA and to meet the descriptive requirements of a plan constituting a "<u>severance pay plan</u>" within the meaning of the United States Department of Labor regulations Section 2510.3-2(b), and shall be interpreted and administered accordingly.

Section 1.02 Term of the Plan. The Plan shall generally be effective as of the Effective Date and, with respect to Participants hereunder, shall, except as provided herein with respect to the Senior Management Severance Benefits, supersede the Prior Plan, any program or policy under which the Company or any Subsidiary provided severance benefits to any Participant prior to the Effective Date of the Plan. The Plan shall continue until terminated pursuant to Article VII of the Plan.

#### ARTICLE II DEFINITIONS

Section 2.01 "Base Salary" shall mean, in the case of a Participant, such Participant's highest annual base salary in effect at any time within the 12-month period preceding the Participant's Termination Date.

Section 2.02 "Board" shall mean the Board of Directors of the Company, or any successor thereto.

Section 2.03 "Bonus" shall mean, in the case of a Participant, 100% of the participant's target bonus for the year in which the Termination Date occurs.

Section 2.04 "<u>Cause</u>" shall mean a Participant's (i) failure to perform the Participant's material duties with the Company (other than any such failure resulting from the Participant's incapacity as a result of physical or mental illness) after a written demand for performance specifying the manner in which the Participant has not performed such duties is delivered to the Participant by the person or entity that supervises or manages the Participant, (ii) engaging in serious misconduct that is injurious to the Company or any of its Subsidiaries, (iii) one or more acts of fraud or personal dishonesty resulting in or intended to result in personal enrichment at the expense of the Company or any of its Subsidiaries, (iv) abusive use of alcohol, drugs or similar substances that, in the sole judgment of the Company, impairs the Participant's job performance, (v) violation of any Company policy that results in harm to the Company or any of its Subsidiaries or (vi) indictment for or conviction of (or plea of guilty or nolo contendere) to a felony or of any crime (whether or not a felony) involving moral turpitude. A termination for "Cause" shall include a determination by the Plan Administrator following a Participant's termination of employment for any other reason that, prior to such termination of employment, circumstances constituting Cause existed with respect to the Participant.

Section 2.05 "<u>COBRA</u>" shall mean the Consolidated Omnibus Budget Reconciliation Act of 1985, as amended, and the regulations thereunder.

Section 2.06 "Code" shall mean the Internal Revenue Code of 1986, as amended, and the regulations thereunder.

Section 2.07 "<u>Committee</u>" shall mean the Compensation Committee of the Board or such other committee appointed by the Board to assist the Company in making determinations required under the Plan in accordance with its terms. The Committee may delegate its authority under the Plan to an individual or another committee.

Section 2.08 "<u>Company</u>" shall mean Hertz Global Holdings, Inc. and any successor to its business and/or assets as set forth in Section 10.05 that assumes and agrees to perform the Plan by operation of law, or otherwise. Unless it is otherwise clear from the context, Company shall generally include participating Subsidiaries.

Section 2.09 "Effective Date" shall mean \_\_\_\_\_ 2021.

Section 2.10 "<u>ERISA</u>" shall mean the Employee Retirement Income Security Act of 1974, as amended, and regulations thereunder.

Section 2.11 "<u>Participant</u>" shall mean those senior executives of the Company designated by the Committee as eligible to participate in the Plan by their inclusion in <u>Annex A</u>.

Section 2.12 "<u>Performance Bonus</u>" shall mean such performance bonuses, as applicable, under and in accordance with the Company's Annual Incentive Plan, as the

same may be amended from time to time, and any other performance bonus plan(s) that the Company may adopt.

Section 2.13 "<u>Permanent Disability</u>" shall mean a physical or mental disability or infirmity that prevents or is reasonably expected to prevent the performance of a Participant's employment- related duties for a period of six (6) months or longer and, within thirty (30) days after the Company notifies the Participant in writing that it intends to terminate his or her employment, the Participant shall not have returned to the performance of his employment-related duties on a full-time basis. The Company's judgment of Permanent Disability shall be final, binding and conclusive, provided that with respect to any payments that constitute deferred compensation subject to Section 409A of the Code, "Disability" shall have the meaning set forth in Section 409A(a)(2)(c) of the Code. Notwithstanding the foregoing, if the Participant is a party to an employment agreement with the Company or any Subsidiary, "Permanent Disability" shall have the meaning, if any, specified in such employment agreement.

Section 2.14 "<u>Plan</u>" shall mean this 2021 Hertz Global Holdings, Inc. Severance Plan for Senior Executives as set forth herein, and as the same may from time to time be amended.

Section 2.15 "<u>Plan Administrator</u>" shall mean the individual(s) appointed by the Committee to administer the terms of the Plan as set forth herein and if no individual is appointed by the Committee to serve as the Plan Administrator for the Plan, the Plan Administrator shall be the Executive Vice President and Chief Human Resources Officer (or the equivalent). Notwithstanding the preceding sentence, in the event the Plan Administrator is entitled to Severance Benefits under the Plan, the Committee or its delegate shall act as the Plan Administrator for purposes of administering the terms of the Plan with respect to the Plan Administrator. The Plan Administrator may delegate all or any portion of its authority under the Plan to any other person(s).

Section 2.16 "<u>Prior Plan</u>" shall mean the Amended and Restated Hertz Global Holdings, Inc. Severance Plan for Senior Executives that was originally adopted on February 1, 2008, as amended on each of November 14, 2012, February 11, 2013, February 25, 2016, January 3, 2017 and May 22, 2020.

Section 2.17 "<u>Qualifying Termination</u>" shall mean a termination of the Participant's employment initiated by the Company or a Subsidiary for any reason other than Cause, Permanent Disability or death. For the avoidance of doubt, a Retirement or any voluntary termination by a Participant shall not constitute a Qualifying Termination.

Section 2.18 "<u>Release</u>" shall mean the Separation of Employment and General Release Agreement, which shall include a written agreement to abide by the agreement to the confidentiality, non- solicitation, and non-competition provisions in Article V for the periods provided for herein, in substantially the form attached hereto as Exhibit A; provided that the Plan Administrator shall have the discretion to modify the Release if

necessary or appropriate under any applicable law to effect a complete and total release of claims by the Participant as of the Termination Date.

Section 2.19 "<u>Reorganization Effective Date</u>" means the "Effective Date" as defined under the Second Modified Third Amended Joint Chapter 11 Plan of Reorganization of the Hertz Corporation and its Debtor Affiliates.

Section 2.20 "<u>Restriction Period</u>" shall mean the greater of 12 months or the Severance Period, if applicable.

Section 2.21 "<u>Retirement</u>" shall mean a Participant's voluntary termination of employment with the Company under any of the Company's retirement plans.

Section 2.22 "<u>Senior Management Group</u>" means (i) Paul Stone, (ii) Kenny Cheung, (iii) M. David Galainena, (iv) Opal Perry, (v) Darren Arrington, (vi) Eric Leef, (vii) Laura Suenon Nestar, and (viii) Joseph McPherson.

Section 2.23 "<u>Senior Management Severance Benefits</u>" means the severance benefits for the Senior Management Group described on <u>Annex B</u>.

Section 2.24 "<u>Separation from Service Date</u>" shall mean, in the case of a Participant, the date of the Participant's "<u>separation from service</u>" within the meaning of Section 409A(a)(2)(i)(A) of the Code and determined in accordance with the regulations promulgated under Section 409A of the Code.

Section 2.25 "<u>Severance Benefit</u>" shall mean the benefits that a Participant is eligible to receive pursuant to Article IV of the Plan, except for those benefits described in Section 4.01 of the Plan.

Section 2.26 "<u>Severance Factor</u>" and "<u>Severance Period</u>" shall mean, in the case of a Participant, the amount or period, as the case may be, set forth on <u>Annex A</u> opposite such Participant's position.

Section 2.27 "<u>Specified Employee</u>" shall mean a "<u>specified employee</u>" within the meaning of Section 409A(a)(2) (B)(1) of the Code, as determined in accordance with the uniform methodology and procedures adopted by the Company and then in effect.

Section 2.28 "<u>Subsidiary</u>" shall mean any corporation in which the Company owns, directly or indirectly, stock representing 50% or more of the combined voting power of all classes of stock entitled to vote, and any other business organization, regardless of form, in which the Company possesses, directly or indirectly, 50% or more of the total combined equity interests in such organization.

Section 2.29 "<u>Termination Date</u>" shall mean the date as of which the active employment of the Participant by the Company and its Subsidiaries is severed.

#### ARTICLE III ELIGIBILITY FOR BENEFITS

Section 3.01 <u>Eligibility</u>. Each Participant in the Plan who incurs a Qualifying Termination and who satisfies the conditions of Section 3.02 shall be eligible to receive the Severance Benefits described in the Plan, except that any such Participant who is a party to an employment agreement or Change in Control Severance Agreement (or similar agreement) with the Company pursuant to which such Participant is entitled to severance benefits shall not be eligible to receive the Severance Benefits described in the Plan, members of the Senior Management Group shall not be eligible for benefits under this plan for any termination within twelve months following the Reorganization Effective Date (the "Senior Management Group shall be eligible for benefits under this plan for benefits under this plan.

#### Section 3.02 Conditions.

(a) Eligibility for any Severance Benefits is expressly conditioned on (i) execution by the Participant of the Release, and lapsing of the revocation period for the Release, within 60 days after the Participant's Termination Date (the "<u>Release Period</u>") and (ii) compliance by the Participant with all the material terms and conditions of such Release. If the Participant has not fully complied with any of the applicable terms of Article V and/or the Release, the Plan Administrator may deny unpaid Severance Benefits or discontinue the payment of the Participant's Severance Benefit and may require the Participant, by providing at least 10 days' prior written notice of such repayment obligation to the Participant during which period the Participant may cure such failure to comply (if capable of being cured), and if not so cured the Participant shall be obligated to repay any portion of the Severance Benefit already received under the Plan. If the Plan Administrator notifies a Participant that repayment of all or any portion of the Severance Benefit received under the Plan is required, such amounts shall be repaid within thirty (30) calendar days of the date the written notice is sent. Any remedy under this subsection (a) shall be in addition to, and not in place of, any other remedy, including injunctive relief, that the Company may have.

(b) The Plan Administrator shall determine a Participant's eligibility to receive Severance Benefits in its sole discretion.

#### ARTICLE IV DETERMINATION OF BENEFITS

Section 4.01 <u>Benefits Upon Any Termination of Employment.</u> In the event of any termination of employment, regardless of whether the Participant is eligible for benefits under the Plan, the Company shall pay or provide to the Participant the following benefits, in each case to the extent vested and payable as provided in each applicable plan: (a) all earned but unpaid compensation through the Termination Date and (b) any

other payments or benefits pursuant to any other compensation plans, programs or employment agreements then in effect.

Section 4.02 <u>Severance Benefits</u>. Subject to the other provisions of the Plan, the Severance Benefits to be provided to each Participant who has a Qualifying Termination and meets the requirements for such benefits under the Plan (each an "<u>Eligible Participant</u>") shall be the following:

(a) a pro rata portion of the Performance Bonus that would have been payable to the Eligible Participant, if any, based upon actual achievement of performance metrics for the entire year, with such amount pro rated amount based on the portion of the year the Eligible Participant was employed prior to his or her Termination Date, such pro rata amount to be paid at the same time as such bonuses are otherwise generally paid to the Company's executives and in any event, no later than March 15 of the year following the end of the performance period;

(b) an amount equal to  $(\underline{x})$  the sum of the Eligible Participant's Base Salary plus such Eligible Participant's Bonus, multiplied by  $(\underline{y})$  such Eligible Participant's Severance Factor, payable in equal installments over the Eligible Participant's Severance Period on the Company's regular payroll cycles, commencing with the first payroll cycle ending after the Release becomes effective (provided, if the Release Period crosses over two calendar years, payment shall commence with the first payroll cycle following the later of the Release becoming effective or January 1st of the second calendar year);

(c) all medical, health and accident insurance or other similar health care arrangements for the benefit of such Eligible Participant and his dependents, at the same level and same cost as in effect immediately prior to the Termination Date, through such Eligible Participant's Severance Period (or, if earlier, the date such Eligible Participant becomes eligible for comparable benefits provided by a subsequent employer), (the "Benefit Continuation Period"), provided, that, if the Company determines in its sole discretion that it cannot provide the foregoing coverage without potentially violating or causing the Company to incur additional expense as a result of noncompliance with applicable law, the Company instead will pay the Eligible Participant a taxable monthly payment during the Benefit Continuation Period in an amount equal to the monthly COBRA premium that the Eligible Participant's termination; and

(d) eligibility for executive outplacement services during the Severance Period up to an aggregate amount of \$25,000.

Notwithstanding the foregoing provisions of this Section 4.02, however, to the extent that any payment under the Plan constitutes "deferral of compensation" within the meaning of Section 409A of the Code, such payment will not be made or commence until the Eligible Participant's Separation from Service Date. In addition, if, as of the Separation from Service Date, the Eligible Participant is a Specified Employee, then,

except to the extent that the Plan does not provide for a "<u>deferral of compensation</u>" within the meaning of Section 409A of the Code, the following shall apply: (<u>1</u>) no payments shall be made and no benefits shall be provided to Executive, in each case, during the period beginning on the Separation from Service Date and ending on the six-month anniversary of such date or, if earlier, the date of the Eligible Participant's death, and (<u>2</u>) on the first business day of the first month following the month in which occurs the six-month anniversary of the Separation from Service Date or, if earlier, the Eligible Participant's death, and (<u>2</u>) on the first business day of the first month following the month in which occurs the six-month anniversary of the Separation from Service Date or, if earlier, the Eligible Participant's death, the Company shall make a one-time, lump-sum cash payment to the Eligible Participant (or his beneficiary, if applicable) in an amount equal to the sum of the amounts otherwise payable to the Eligible Participant under the Plan during the period described in clause (<u>1</u>) above.

Section 4.03 <u>Termination for Cause/Termination other than a Qualifying Termination</u>. If any Participant's employment terminates on account of termination by the Company for Cause, or a termination other than a Qualifying Termination, the Participant shall not be entitled to receive Severance Benefits under the Plan except as provided under Section 4.01 and shall be entitled only to those benefits that are legally required to be provided to the Participant. Notwithstanding any other provision of the Plan to the contrary, if a Participant has engaged in conduct that constitutes Cause at any time prior to the Participant's Termination Date, or breaches any covenants in Article V hereof following the Termination Date, the Plan Administrator may by written notice to the Participant determine that any Severance Benefit payable to the Participant under Section 4.02 of the Plan shall immediately cease, and that the Participant shall be required to return any Severance Benefits paid to the Participant prior to such determination. The Company may withhold paying Severance Benefits under the Plan pending resolution of an inquiry that could lead to a finding resulting in Cause. If the Company has offset other payments owed to the Participant under any other plan or program, it may, in its sole discretion, waive its repayment right solely with respect to the amount of the offset so credited.

Section 4.04 <u>Reduction of Severance Benefits</u>. The Plan Administrator reserves the right to make deductions in accordance with applicable law for the stated amount of monies owed to the Company by the Participant or the value of Company property that the Participant has retained in his/her possession. Any payment made pursuant to the Plan shall be subject to applicable withholding obligations in an amount sufficient to satisfy U.S. or foreign federal, provincial, state and local or other applicable withholding tax requirements.

Section 4.05 <u>Other Arrangements</u>. The Severance Benefits under the Plan are not additive or cumulative to severance or termination benefits that a Participant might also be entitled to receive under the terms of a written employment agreement, a severance agreement, a retention plan or agreement, or any other arrangement with the Company. As a condition of participating in the Plan, except with respect to members of the Senior Management Group eligible for the Senior Management Severance Benefits, each individual must expressly agree that the Plan supersedes all prior agreements, including, without limitation, the Prior Plan, and sets forth the entire Severance Benefit

to which he or she is entitled to while a Participant in the Plan. The provisions of the Plan may provide for payments to the Participant under certain compensation or bonus plans under circumstances where such plans would not provide for payment thereof. It is the specific intention of the Company that the provisions of the Plan shall supersede any provisions to the contrary in such plans, to the extent permitted by applicable law, and such plans shall be deemed to have been amended to correspond with the Plan without further action by the Company or the Board. However, if the Participant is a party to a Change in Control Agreement (or similar agreement), such agreement, and not the Plan, shall apply under the circumstances described therein. The Plan and the Severance Benefits provided pursuant to the Plan are being made available on a voluntary basis by the Company and are not required by any legal obligation. Benefits under the Plan are not intended to duplicate other benefits. Any Severance Benefit under this Plan may be in lieu of any severance pay, notice period or benefits required or provided under any federal, state, or local law or ordinance. The Plan Administrator shall determine how to apply this provision, and may override other provisions of the Plan in doing so.

Section 4.06 <u>Termination of Eligibility for Benefits</u>. All Participants shall cease to be eligible to participate in the Plan, and all Severance Benefit payments shall cease upon the occurrence of the earlier of:

(a) Subject to Article VII, termination or modification of the Plan;

(b) Completion of payment to the Participant of the Severance Benefit for which the Participant is eligible under Article IV; or

(c) Upon reemployment by the Participant with the Company.

#### ARTICLE V CONFIDENTIALITY, COVENANT NOT TO COMPETE AND NOT TO SOLICIT

Section 5.01 <u>Confidential Information</u>. At no time during the term of Participant's Employment or at any time following Participant's Termination Date, shall the Participant, without the prior written consent of the Company, use, divulge, disclose or make accessible to any other person, firm, partnership, corporation or other entity any <u>Confidential Information</u> pertaining to the business of the Company or any of its affiliates, except (i) while employed by the Company, in the business of and for the benefit of the Company, or (ii) when required to do so by a court of competent jurisdiction, by any governmental agency having supervisory authority over the business of the Company, or by any administrative body or legislative body (including a committee thereof) with jurisdiction to order the Participant to divulge, disclose or make accessible such information. For purposes of this Section 5.01, "<u>Confidential Information</u>" shall mean any trade secret or other non-public information concerning the financial data, strategic business plans, product development (or other proprietary product data), customer lists, marketing plans and other non-public, proprietary and confidential information of the Company or its affiliates, that, in any case, is not

otherwise available to the public (other than by Participant's breach of the terms hereof) or known to persons in the industry generally.

Section 5.02 <u>Non-Competition</u>. The Participant agrees that, during the term of his or her employment with the Company, and thereafter during the Restriction Period, he or she shall not directly or indirectly become associated, as an owner, partner, shareholder (other than as a holder of not in excess of 5% of the outstanding voting shares of any publicly traded company), director, officer, manager, employee, agent, consultant or otherwise, with (a) any car or equipment rental or comparable company, which competes with the business, and for the customer base, of the Company and/or (b) any creditor, equityholder, or creditor committee member of, or lender or financial advisor to, the Companies (a "<u>Competitive Business</u>"). This Section 5.02 shall not be deemed to restrict (a) a Participant who is a lawyer from working for or being associated with a law firm as long as the Participant does not provide legal services to a Competitive Business or (b) association with any enterprise that conducts unrelated business or that has material operations outside of the geographic area that encompasses the Company's customer base (or where the Company had plans at the Termination Date to enter) for so long as the Participant's role whether direct or indirect (e.g., supervisory), is solely with respect to such unrelated business or other geographic area (as the case may be).

Section 5.03 <u>Non-Solicitation</u>. The Participant agrees that, during the term of his or her employment with the Company, and thereafter during the Restriction Period, he or she shall not directly or indirectly employ or seek to employ, or solicit or contact or cause others to solicit or contact with a view to engage or employ, any person who is or was a managerial level employee of the Company at the time of the Participant's Termination Date or at any time during the 12-month period preceding such date. This Section 5.03 shall not be deemed to be violated solely by (a) placing an advertisement or other general solicitation or (b) serving as a reference.

Section 5.04 <u>Non-Disparagement</u>. The Participant agrees that he or she shall not at any time disparage the Company or any officer, director, employee or greater than ten percent (10%) shareholder (or beneficial owner) of the Company, and shall not, without the prior written consent of the Company, make any written or oral statement concerning the termination of his or her employment or any circumstances, terms or conditions relating thereto. Nothing in this Section 5.04 shall prevent the lawful filing or prosecution of any claim against the Company in any judicial, arbitration, governmental, or other appropriate forum for adjudication of disputes, any response or disclosure by the Participant compelled by legal process or required by applicable law or any bona-fide exercise by the Participant of any shareholder rights he or she may otherwise have.

Section 5.05 <u>Reasonableness</u>. In the event the provisions of this Article V shall ever be deemed to exceed the time, scope or geographic limitations permitted by applicable laws, then such provisions shall be reformed to the maximum time, scope or geographic limitations, as the case may be, permitted by applicable laws.

Section 5.06 <u>Acknowledgment</u>. The Plan Administrator shall require, as a condition to a Participant's participation in the Plan, that such Participant enter into a written acknowledgment of the terms of this Article V (and such other provisions hereof as the Plan Administrator determines appropriate), in such form as the Plan Administrator shall determine appropriate from time to time.

#### Section 5.07 Equitable Relief.

(a) By participating in the Plan, the Participant acknowledges that the restrictions contained in this Article V are reasonable and necessary to protect the legitimate interests of the Company, its Subsidiaries and its affiliates, that the Company would not have established the Plan in the absence of such restrictions, and that any violation of any provision of this Article V will result in irreparable injury to the Company. By agreeing to participate in the Plan, the Participant represents that his or her experience and capabilities are such that the restrictions contained in this Article V will not prevent the Participant from obtaining employment or otherwise earning a living at the same general level of economic benefit as is currently the case. The Participant further represents and acknowledges that (i) he or she has been advised by the Company to consult his or her own legal counsel in respect of the Plan, and (ii) that he or she has had full opportunity, prior to agreeing to participate in the Plan, to review thoroughly the Plan with his or her counsel.

(b) The Participant agrees that the Company shall be entitled to preliminary and permanent injunctive relief, without the necessity of proving actual damages or posting any bond, and a court or arbitration may also order an equitable accounting of all earnings, profits and other benefits arising from any violation of this Article V, which rights shall be cumulative and in addition to any other rights or remedies to which the Company may be entitled.

(c) The Participant and the Company irrevocably and unconditionally (i) agree that any suit, action or other legal proceeding arising out of this Article V, including without limitation, any action commenced by the Company for preliminary and permanent injunctive relief or other equitable relief, may be brought in the United States District Court whose jurisdiction includes Lee County, Florida, or if such court does not have jurisdiction or will not accept jurisdiction, in any court of general jurisdiction in Florida, (<u>ii</u>) consent to the non-exclusive jurisdiction of any such court in any such suit, action or proceeding, and (<u>iii</u>) waive any objection which Participant may have to the laying of venue of any such suit, action or proceeding in any such court.

(d) If any term or other provision or portion of this Article V is adjudicated to be invalid, illegal or incapable of being enforced by any rule of law, or public policy, all other conditions and provisions of this Article V shall nevertheless remain in full force and effect so long as the economic or legal substance of the transactions contemplated hereby is not affected in any manner adverse to any Party and this Article V shall be deemed amended to delete therefrom such provision or portion adjudicated to be invalid

or unenforceable, such amendment to apply only with respect to the operation of this Article V in the particular jurisdiction in which such adjudication is made.

Section 5.08 <u>Survival of Provisions</u>. The obligations contained in this Article V shall survive the termination of Participant's employment with the Company or a Subsidiary (or termination of the Plan) and shall be fully enforceable thereafter.

#### ARTICLE VI THE PLAN ADMINISTRATOR

Section 6.01 <u>Authority and Duties</u>. It shall be the duty of the Plan Administrator, on the basis of information supplied to it by the Company and the Committee, to properly administer the Plan. The Plan Administrator shall have the full power, authority and discretion to construe, interpret and administer the Plan, to make factual determinations, to correct deficiencies therein, and to supply omissions, and to make all other determinations deemed necessary or advisable for the Plan. The Plan Administrator shall have the sole discretion to make decisions and take actions with respect to questions arising in connection with the Plan, including but not limited to the determination of questions of eligibility and participation, and the amount, manner and timing of benefits. All decisions, actions and interpretations of the Plan Administrator shall be subject only to determinations by the Named Appeals Fiduciary (as defined in Section 9.04), with respect to denied claims for Severance Benefits, and in the event of any judicial or arbitral proceeding shall be subject to de novo review. The Plan Administrator may adopt such rules and regulations and may make such decisions as it deems necessary or desirable for the proper administration of the Plan. Notwithstanding anything else herein to the contrary, all decisions, actions and interpretations of the Named Appeals Fiduciary shall be subject to de novo review by the arbitrator pursuant to Section 9.05 hereof.

Section 6.02 <u>Compensation of the Plan Administrator</u>. The Plan Administrator shall receive no compensation for services as such. However, all reasonable expenses of the Plan Administrator shall be paid or reimbursed by the Company upon proper documentation. The Plan Administrator shall be indemnified by the Company against personal liability for actions taken in good faith in the discharge of the Plan Administrator's duties.

Section 6.03 <u>Records, Reporting and Disclosure</u>. The Plan Administrator shall keep a copy of all records relating to the payment of Severance Benefits to Participants and former Participants and all other records necessary for the proper operation of the Plan. All Plan records shall be made available to the Committee, the Company and to each Participant for examination during business hours except that a Participant shall examine only such records as pertain exclusively to the examining Participant and to the Plan. The Plan Administrator shall prepare and shall file as required by law or regulation all reports, forms, documents and other items required by ERISA, the Code, and every other relevant statute, each as amended, and all regulations thereunder (except that the Company, as payor of the Severance Benefits, shall prepare and distribute to the proper

recipients all forms relating to withholding of income or wage taxes, Social Security taxes, and other amounts that may be similarly reportable).

#### ARTICLE VII AMENDMENT, TERMINATION AND DURATION

Section 7.01 <u>Amendment, Suspension and Termination</u>. Except as otherwise provided in this Section 7.01, the Board or the Committee or the delegee of the Board or the Committee shall have the right any time and from time to time, to amend, suspend or terminate the Plan in whole or in part, for any reason or without reason, and without either the consent of or the prior notification to any Participant, by a formal written action. Plan amendments may include, but are not limited to, elimination or reduction in the level or type of benefits provided to a Participant and may be retroactive or prospective in nature. No such amendment shall give the Company the right to recover any amount paid to a Participant prior to the date of such amendment or to cause the cessation of Severance Benefits already approved for a Participant who has executed a Release as required under Section 3.02. Severance Benefits provided under the Plan are at the discretion of the Company and are not a contractual obligation. Nothing in the Plan shall give, or be construed to give, any Participant the vested right to any benefit under the Plan.

Section 7.02 <u>Duration</u>. Unless terminated sooner by the Board or the Committee or the delegee of the Board or the Committee in accordance with Section 7.01, the Plan shall continue in full force and effect until termination of the Plan pursuant to Section 7.01.

#### ARTICLE VIII DUTIES OF THE COMPANY, THE COMMITTEE AND THE PLAN ADMINISTRATOR

Section 8.01 <u>Records</u>. The Company or a Subsidiary thereof shall supply to the Committee and the Plan Administrator, as the case may be, all records and information necessary to the performance of the Committee's and the Plan Administrator's duties.

Section 8.02 <u>Payment</u>. Payments of Severance Benefits to Participants shall be made by the Company in such amount as determined by the Committee under Article IV, from the Company's general assets or from a supplemental unemployment benefits trust, in accordance with the terms of the Plan, as directed by the Committee.

Section 8.03 <u>Discretion</u>. Any decisions, actions or interpretations to be made under the Plan by the Board, the Committee and the Plan Administrator, acting on behalf of either, (i) shall be made in each of their respective sole discretion, not in any fiduciary capacity, and (ii) need not be uniformly applied to similarly situated individuals. Notwithstanding anything else herein to the contrary, all decisions, actions and interpretations of the Plan Administrator and the Named Appeals Fiduciary shall be accorded deference by the arbitrator pursuant to Section 9.05 hereof and by a court of

competent jurisdiction entering the award of such arbitrator, in each case to the maximum extent permitted by applicable law.

#### ARTICLE IX CLAIMS PROCEDURES

Section 9.01 <u>Claim</u>. Each Participant under the Plan may contest the administration of the Severance Benefits awarded by completing and filing with the Plan Administrator a written request for review in the manner specified by the Plan Administrator. No person may bring an action for any alleged wrongful denial of Plan benefits in a court of law unless the claims procedures described in this Article IX are exhausted and a final determination is made by the Plan Administrator and/or the Named Appeals Fiduciary. No person may bring legal action, including a lawsuit, either in law or equity, more than one year after a final decision is rendered on a claim. In order to raise an issue in any legal action related to the claim, such person must have clearly raised such issue during the claims and appeals procedure described herein.

Section 9.02 Initial Claim. Before the date on which payment of a Severance Benefit occurs, any claim relating to the administration of such Severance Benefit must be supported by such information as the Plan Administrator deems relevant and appropriate. In the event that any such claim is denied in whole or in part, the terminated Participant or his or her beneficiary ("Claimant") whose claim has been so denied shall be notified of such denial in writing by the Plan Administrator within ninety (90) days after the receipt of the claim for benefits. This period may be extended an additional ninety (90) days if the Plan Administrator determines such extension is necessary and the Plan Administrator provides notice of extension to the Claimant prior to the end of the initial ninety (90) day period. The notice advising of the denial shall (i) specify the reason or reasons for denial, (ii) make specific reference to the Plan provisions on which the determination was based, (iii) describe any additional material or information necessary for the Claimant to perfect the claim (explaining why such material or information is needed), and (iv) describe the Plan's review procedures and the time limits applicable to such procedures, including a statement of the Claimant's right to bring a civil action under Section 502(a) of ERISA following an adverse benefit determination on review.

Section 9.03 <u>Appeals of Denied Administrative Claims</u>. All appeals shall be made by the following procedure:

(a) A Claimant whose claim has been denied shall file with the Plan Administrator a notice of appeal of the denial. Such notice shall be filed within sixty (60) calendar days of notification by the Plan Administrator of the denial of a claim, shall be made in writing, and shall set forth all of the facts upon which the appeal is based. Appeals not timely filed shall be barred.

(b) The Named Appeals Fiduciary shall consider the merits of the Claimant's written presentations, the merits of any facts or evidence in support of the denial of

benefits, and such other facts and circumstances as the Named Appeals Fiduciary shall deem relevant.

(c) The Named Appeals Fiduciary shall render a determination upon the appealed claim which determination shall be accompanied by a written statement as to the reasons therefor. The determination shall be made to the Claimant within sixty (60) days of the Claimant's request for review, unless the Named Appeals Fiduciary determines that special circumstances require an extension of time for processing the claim. In such case, the Named Appeals Fiduciary shall notify the Claimant of the need for an extension of time to render its decision prior to the end of the initial sixty (60) day period, and the Named Appeals Fiduciary shall have an additional sixty (60) day period to make its determination. If the determination is adverse to the Claimant, the notice shall (i) provide the reason or reasons for denial, (ii) make specific reference to the Plan provisions on which the determination was based, (iii) include a statement that the Claimant is entitled to receive, upon request and free of charge, reasonable access to, and copies of, all documents, records and other information relevant to the Claimant's claim for benefits, and (iv) state that the Claimant has the right to bring an action under Section 502(a) of ERISA, and such determination shall be subject to de novo review by the arbitrator as provided in Section 9.05 hereof.

Section 9.04 Appointment of the Named Appeals Fiduciary. The "<u>Named Appeals Fiduciary</u>" shall be the person or persons named as such by the Board or Committee, or, if no such person or persons be named, then the person or persons named by the Plan Administrator as the Named Appeals Fiduciary. Named Appeals Fiduciaries may at any time be removed by the Board or Committee, and any Named Appeals Fiduciary named by the Plan Administrator may be removed by the Plan Administrator. All such removals may be with or without cause and shall be effective on the date stated in the notice of removal. The Named Appeals Fiduciary shall be a "<u>Named Fiduciary</u>" within the meaning of ERISA, and, unless appointed to other fiduciary responsibilities, shall have no authority, responsibility, or liability with respect to any matter other than the proper discharge of the functions of the Named Appeals Fiduciary as set forth herein.

Section 9.05 <u>Arbitration; Expenses</u>. In the event of any dispute under the provisions of the Plan, other than a dispute in which the primary relief sought is an equitable remedy such as an injunction, the parties shall have the dispute, controversy or claim settled by arbitration in Estero, Florida (or such other location as may be mutually agreed upon by the Employer and the Participant) in accordance with the National Rules for the Resolution of Employment Disputes then in effect of the American Arbitration Association, before a single arbitrator selected by agreement of the parties (or, in the absence of such agreement, appointed by the American Arbitration Association). Any award entered by the arbitrator shall be final, binding and nonappealable and judgment may be entered thereon by either party in accordance with applicable law in any court of competent jurisdiction. This arbitration provision shall be specifically enforceable. The arbitrator shall have no authority to modify any provision of the Plan or to award a remedy for a dispute involving the Plan other than a benefit specifically provided under or by virtue of the Plan. If the Participant substantially

prevails on any material issue that is the subject of such arbitration or lawsuit, the Company shall be responsible for all of the fees of the American Arbitration Association and the arbitrator and any expenses relating to the conduct of the arbitration (including the Company's and Participant's reasonable attorneys' fees and expenses). Otherwise, each party shall be responsible for its own expenses relating to the conduct of the arbitration (including reasonable attorneys' fees and expenses) and shall share the fees of the American Arbitration Association.

#### ARTICLE X MISCELLANEOUS

Section 10.01 <u>Nonalienation of Benefits</u>. None of the payments, benefits or rights of any Participant shall be subject to any claim of any creditor of any Participant, and, in particular, to the fullest extent permitted by law, all such payments, benefits and rights shall be free from attachment, garnishment (if permitted under applicable law), trustee's process, or any other legal or equitable process available to any creditor of such Participant. No Participant shall have the right to alienate, anticipate, commute, plead, encumber or assign any of the benefits or payments that he may expect to receive, contingently or otherwise, under the Plan, except for the designation of a beneficiary as contemplated in Section 10.02.

Section 10.02 <u>Beneficiary Designation</u>. Each Participant under the Plan may from time to time name any beneficiary or beneficiaries (who may be named contingently or successively) to whom any benefit under the Plan is to be paid or by whom any right under the Plan is to be exercised in case of his or her death. Each designation will revoke all prior designations by the same Participant, shall be in a form prescribed by the Plan Administrator, and will be effective only when filed by the Participant in writing with the Plan Administrator during his lifetime. In the absence of any such designation, benefits remaining unpaid at the Participant's death shall be paid to or exercised by the Participant's surviving spouse, if any, or otherwise to or by his or her estate.

Section 10.03 <u>Notices</u>. All notices and other communications required hereunder shall be in writing and shall be delivered personally or mailed by registered or certified mail, return receipt requested, or by overnight express courier service. In the case of the Participant, mailed notices shall be addressed to him or her at his or her most recent address as shown on the books and records of the Company or Subsidiary employing the Participant. In the case of the Company, mailed notices shall be addressed to the Plan Administrator, with copies to the Executive Vice President, Chief Human Resources Officer, and the General Counsel of the Company.

Section 10.04 <u>409A Compliance</u>. The Plan is intended to be administered in a manner consistent with the requirements, where applicable, of Section 409A of the Code. Where reasonably possible and practicable, the Plan shall be administered in a manner to avoid the imposition on Participants of immediate tax recognition and additional taxes pursuant to such Section 409A. The Plan (and any payments) may be amended (in accordance with Article VII of the Plan) in any respect deemed necessary

or desirable (including retroactively) by the Company with the intent to preserve exemption from or compliance with Section 409A of the Code. The preceding shall not be construed as a guarantee of any particular tax effect for Plan payments.

Neither the Company nor the Plan Administrator shall have any liability to any person in the event such Section 409A of the Code applies to any payments or benefits hereunder in a manner that results in adverse tax consequences for the Participant or any of his beneficiaries. A Participant (or his beneficiary, as applicable) is solely responsible and liable for the satisfaction of all taxes and penalties that may be imposed on such person in connection with the Plan (including any taxes and penalties under Section 409A of the Code), and neither the Company nor the Plan Administrator shall have any obligation to indemnify or otherwise hold such person harmless from any or all of such taxes or penalties.

Section 10.05 <u>Successors and Assigns</u>. The rights under the Plan are personal to the Participant and without the prior written consent of the Company shall not be assignable by the Participant otherwise than by will or the laws of descent and distribution. The Plan shall inure to the benefit of and be enforceable by the Participant's legal representatives. The Plan shall inure to the benefit of and be binding upon the Company and its successors and assigns. The Company will require any successor (whether direct or indirect, by purchase, merger, consolidation or otherwise) to all or substantially all of the business and/or assets of the Company to assume expressly and agree to perform the Plan in the same manner and to the same extent that the Company would be required to perform it if no such succession had taken place (with a copy of such assumption provided to the Participant).

Section 10.06 <u>No Impact On Benefits</u>. Except as may otherwise be specifically stated under any employee benefit plan, policy or program, no amount payable under the Plan shall be treated as compensation for purposes of calculating a Participant's right under any such plan, policy or program.

Section 10.07 <u>Timing of Reimbursements; Effect on Other Payments</u>. Except as otherwise provided in the Plan, no Participant shall be entitled to any cash payments or other severance benefits under any of the Company's then current severance pay policies for a termination that is covered by the Plan for the Participant. Anything in the Plan to the contrary notwithstanding, no reimbursement payable to Participant pursuant to any provisions of the Plan or pursuant to any plan or arrangement of the Company covered by the Plan shall be paid later than the last day of the calendar year following the calendar year in which the related expense was incurred, and no such reimbursement during any calendar year shall affect the amounts eligible for reimbursement in any other calendar year, except, in each case, to the extent that the right to reimbursement does not provide for a "deferral of compensation" within the meaning of Section 409A of the Code.

Section 10.08 <u>No Mitigation</u>. A Participant shall not be required to mitigate the amount of any Severance Benefit provided for in the Plan by seeking other employment

or otherwise, nor shall the amount of any Severance Benefit provided for herein be reduced by any compensation earned by other employment or otherwise or subject to offset except as otherwise expressly provided for herein.

Section 10.09 <u>No Contract of Employment</u>. Neither the establishment of the Plan, nor any modification thereof, nor the creation of any fund, trust or account, nor the payment of any benefits shall be construed as giving any Participant or any person whosever, the right to be retained in the service of the Company.

Section 10.10 <u>Severability of Provisions</u>. If any provision of the Plan be held invalid or unenforceable by a court of competent jurisdiction, such invalidity or unenforceability shall not affect any other provisions hereof, and the Plan shall be construed and enforced as if such provisions had not been included.

Section 10.11 <u>Heirs, Assigns, and Personal Representatives</u>. The Plan shall be binding upon the heirs, executors, administrators, successors and assigns of the parties, including each Participant, present and future.

Section 10.12 <u>Headings and Captions</u>. The headings and captions herein are provided for reference and convenience only, shall not be considered part of the Plan, and shall not be employed in the construction of the Plan.

Section 10.13 <u>Gender and Number</u>. Where the context admits, words in any gender shall include any other gender, and, except where otherwise clearly indicated by context, the singular shall include the plural, and vice versa.

Section 10.14 <u>Unfunded Plan</u>. The Plan shall not be funded. No Participant shall have any right to, or interest in, any assets of the Company that may be applied by the Company to the payment of Severance Benefits.

Section 10.15 <u>Payments to Incompetent Persons</u>. Any benefit payable to or for the benefit of a minor, an incompetent person or other person incapable of receipting therefor shall be deemed paid when paid to such person's guardian or to the party providing or reasonably appearing to provide for the care of such person, and such payment shall fully discharge the Company, the Committee and all other parties with respect thereto.

Section 10.16 Lost Payees. A benefit shall be deemed forfeited if the Plan Administrator is unable to locate a Participant to whom a Severance Benefit is due. Such Severance Benefit shall be reinstated if application is made by the Participant for the forfeited Severance Benefit while the Plan is in operation.

Section 10.17 <u>Controlling Law</u>. The Plan shall be construed and enforced according to the laws of the State of Florida to the extent not superseded by Federal law.

Section 10.18 <u>Clawback</u>. Notwithstanding any other provisions in this Plan, the Participant acknowledges and agrees that this Plan and any compensation or other benefits or amounts described herein are subject to the terms and conditions of the Company's clawback policy or policies (if any) as may be in effect from time to time, including specifically to implement Section 10D of the Securities Exchange Act of 1934 and any applicable rules or regulations promulgated thereunder (including applicable rules and regulations of any national securities exchange on which the Company's securities may be traded) (collectively, the "Compensation Recovery Policy"), and that applicable sections of this Plan and/or any related documents shall be deemed superseded by and subject to the terms and conditions of the Compensation Recovery Policy from and after the effective date thereof.

| Annex | Α |
|-------|---|
|-------|---|

| Positions  | Severance Factor | Severance Period |
|--|------------------|------------------|
| Chief Executive Officer and Executive Vice<br>Presidents | 1.5              | 18 months        |

Page | 19

# <u>Hertz</u>

# LEGL-4 – Insider Trading Policy

**Responsible Leader: EVP General Counsel and Corporate Secretary** 

Approved by: EVP General Counsel and Corporate Secretary

**Function: Legal & Compliance** 

Last Reviewed/Updated: 12/11/2024

**Overview** 

#### Scope

This Worldwide Procedure applies to all Divisions, Subsidiaries and Headquarters Activities of Hertz Global Holdings, Inc.

#### Purpose

To explain the policy of Hertz Global Holdings, Inc. and its subsidiaries, including The Hertz Corporation, with respect to trading in securities of any company, including Hertz Global Holdings, Inc. and The Hertz Corporation, while in possession of material non-public information.

#### **Key Revisions**

This Policy has been reissued (from the issuance on August 2, 2024) to provide changes in sections B.1 and B.5 in response to recent insider trading case law.

#### Contents

- A. General
- B. Prohibition Against "Insider" Trading and "Tipping" (Applicable to All Company Associates)
- C. Additional Prohibited Transactions (Applicable to All Company Associates)
- D. Special Trading Restrictions on Designated Insiders
- E. Special Procedures for Section 16 Insiders
- F. Post-Termination Transactions
- G. Assistance with Compliance
- H. No Third-Party Beneficiaries
- I. Adding / Removing a Designated Insider
- Exhibit 1 Contact Information
- Exhibit 2 Form of Broker Instruction/Representation
- Exhibit 3 Rule 10b5-1 Plan Guidelines

## **General Information**

#### **Definitions**

As used in this Policy, the terms below have the meanings so noted.

<u>Company</u> – Hertz Global Holdings, Inc. and its subsidiaries worldwide, including The Hertz Corporation.

<u>Company Associate or You</u> – any Director, Officer or employee (which includes consultants, contractors and temporary workers throughout this Policy) of the Company; any member of the immediate family of any such person; or any other persons living in their households; any other person or entity to whom any of those persons provide information (whether or not such information is provided in accordance with Company procedures); any entities that you control, including any corporations, partnerships or trusts (collectively referred to as "Controlled Persons"). (Note: Transactions by these Controlled Persons should be treated for the purposes of this Policy and applicable securities laws as if they were for your own account.)

<u>Company Securities</u> – any (1) Company Stock of Hertz Global Holdings, Inc., (2) debt securities (such as bonds or debentures) or other securities of Hertz Global Holdings, Inc., or (3) option, deferred purchase or sale contract, derivative contract or derivative security, regardless of counterparty or issuer, on, or with respect to which the value is substantially determined by reference to the value of, any securities described in clauses (1) or (2).

<u>Company Stock</u> – common stock of Hertz Global Holdings, Inc. and any other equity securities (such as warrants, options or preferred stock) issued by Hertz Global Holdings, Inc. that are listed on a stock exchange in the United States.

<u>Designated Insider</u> – any Company Officer, Director or employee who routinely has access to material non-public information. Designated Insiders specifically include (1) all Section 16 Insiders, (2) all individuals who are designated as a member of the Company's Senior Leadership Team from time to time by the Board of Directors or its Compensation Committee, (3) anyone who is a direct report to the Chief Executive Officer or Chief Financial Officer of the Company, (4) anyone in the Legal Department and (5) any other employee having access to the Company's or a business unit's financial results and projections before they become public, including employees having access to drafts of the Company's quarterly and annual report.

Exchange Act – the Securities Exchange Act of 1934, as amended.

Policy – this Insider Trading Policy.

<u>SEC</u> – the United States Securities and Exchange Commission.

Section 16 Insider – any "Director" or "Officer" of Hertz Global Holdings, Inc., as those terms are employed in Section 16 of the Securities Exchange Act of 1934, as amended, and the regulations thereunder.

#### Policy

#### A. General

1. The Company's reputation for integrity and high ethical standards in the conduct of its affairs is of paramount importance. To preserve this reputation, it is essential that all transactions in Company Securities are executed in compliance with the securities laws and in a manner that avoids even the appearance of impropriety.

2. All Directors, Officers and employees of the Company must familiarize themselves with this Policy and abide by it. Violations of this Policy may result in severe civil and criminal penalties under U.S. securities laws, including, but not limited to, fines up to \$5 million or imprisonment for up to twenty (20) years. In addition, violations of this Policy will be deemed as serious matters subject to discipline, which may include termination of employment. It is the personal responsibility of each Director, Officer and employee to comply with this Policy. You must contact the Legal Department (refer to <u>Contact Information (Exhibit 1)</u>) if you become aware of a breach of this Policy.

#### B. Prohibition Against "Insider" Trading and "Tipping" (Applicable to All Company Associates)

- 1. It is unlawful for you to, at any time, directly or indirectly, purchase or sell Company Securities while in possession of material non-public information concerning the Company. Similarly, you are prohibited from trading in the securities of another company with which the Company does business or with which the Company engages in transactions if you are aware of material non-public information about that company or material non-public information that could affect the share price of that other company when that information is obtained during the course of your employment with the Company or while you are otherwise performing services on behalf of the Company. It is also unlawful for you to provide information to another person who trades in Company Securities even if you do not trade in those securities ("tipping"). Insider trading and tipping are violations of civil and criminal law. Transactions that may be necessary or justifiable for independent reasons (such as the need to raise money for an emergency situation) are no exceptions.
- 2. Ensuring the confidentiality of non-public information is an essential step to minimizing the risk of insider trading and tipping. Accordingly, all Company Associates must seek to ensure the confidentiality of information to which they have access. This means that, unless the information is otherwise publicly available, you must limit access to information to recipients who have a reasonable "need to know" of the information for the purpose of legitimate employment duties. Special confidentiality agreements may be required for certain recipients, including outside business consultants and associates, governmental agencies and trade associations. Business conversations must be avoided in public places, such as elevators, hallways, lobbies, restrooms and public transportation facilities to preserve the confidentiality of non-public information.
- 3. <u>Who is an Insider?</u> Anyone who possesses material non-public information about the Company that comes directly or indirectly from the Company may be considered an "Insider" under the securities laws.
- 4. <u>What is Material Non-Public Information?</u> Whether information is material is difficult to evaluate in the abstract and is generally assessed on the basis of hindsight. There is always information about the Company that is not generally known to the public. This information is "material" if it would be likely to affect the price of Company Securities, or if it would be relevant to a reasonable investor in making a decision about whether to buy, hold or sell Company Securities. Put another way, information is material if there is a substantial likelihood that the disclosure of the information would be viewed by a reasonable investor as significantly altering the total mix of available information. Either positive or negative information may be material. If not yet publicly disclosed, examples of material inside information could be, but is not limited to, the following:
  - financial results and other earnings information;
  - financial forecasts and plans;
  - possible acquisitions, dispositions, joint ventures and other major transactions;
  - major personnel or management changes;

- information that would have an impact on earnings (such as unanticipated write-downs or gains, and operating losses or gains);
- the gain or loss of a significant customer or supplier;
- a major lawsuit or governmental investigation;
- development of a significant new product, service or process;
- significant labor disputes;
- a change in auditor, substantial changes in accounting methodologies or auditor notification that an issuer may no longer rely on an audit report;
- a new issuance of stock or debt or other significant financing developments (e.g., defaults, repurchase plans, stock splits); and
- a possible change in control.
- 5. Material information about the Company must be considered to be non-public, unless there is certainty that the information is publicly available. For example, you must assume that the information is not public, unless the information has been disclosed in a press release, in a public filing made with the SEC, in materials sent to shareholders or through other proper public dissemination and a sufficient amount of time has passed so that the information has had an opportunity to be digested by the marketplace. For the Company's quarterly earnings reports, unless determined otherwise by legal counsel to the Company, this time period is two (2) full business days.
- 6. <u>Note</u>: If you wish further clarification about whether certain information is publicly available, contact the Legal Department. (Refer to <u>Contact Information (Exhibit 1)</u>.)
- 7. Does This Policy Cover Trading in the Company Securities Only? No, the prohibition on insider trading in this Policy is not limited to trading in Company Securities. It is a violation of Company policy to trade in the securities of other companies with which the Company does business or with which the Company engages in transactions or to tip others to trade such securities if you are aware of material non-public information about that company or material non-public information that could affect the share price of that other company when that information is obtained during the course of your employment with the Company or while you are otherwise performing services on behalf of the Company. It is important to recognize that you may come into possession of non-public information concerning other companies in the ordinary course of your employment responsibilities, such as while dealing with major customers, suppliers or other parties to business transactions (*e.g.*, acquisitions, investments or sales). Remember that information that is not material to the Company may nevertheless be material to one of those other companies, and it is not permissible for you to make personal use of information gained in the course of your employment.
- 8. <u>Does This Policy Cover the Exercise of Employee Stock Options or Other Transactions Involving the Equity Grants?</u> It might. This Policy does not apply to the automatic withholding of shares to cover a tax obligation that is a feature of your equity award. Given the uncertainty that can exist, you should contact the Legal Department with any questions.
- 9. Does This Policy Cover Participation in the Employee Stock Purchase Plan? This Policy applies to elections to participate in any Employee Stock Purchase Plan (or any sub-plan adopted thereunder) that the Company may create and to requests to suspend contributions, change the rate of contributions or withdraw from an offering under any such Employee Stock Purchase Plan. This Policy also applies to sales of shares purchased under an Employee Stock Purchase Plan. In contrast, an employee who has properly elected to participate in an Employee Stock Purchase Plan may continue to do so

notwithstanding that he or she is prohibited from trading in Company Securities as of the commencement of a purchase period under the Employee Stock Purchase Plan.

 <u>Does This Policy Cover Gifts and Loans of Company Securities?</u> Gifts, loans, charitable donations and other contributions of Company Securities are also subject to this Policy. Contact the Legal Department if you have any questions or need assistance regarding these types of transactions. (<u>Refer to Contact Information (Exhibit1</u>).)

#### C. Additional Prohibited Transactions (Applicable to All Company Associates)

- The Company considers it improper and inappropriate for any Director, Officer or employee of the Company to engage in short-term or speculative transactions in Company Securities or to engage in certain other types of transactions in Company Securities that may appear to be improper for reasons described below. It, therefore, is the Company's policy that Company Associates may not engage in any of the transactions described below.
  - a. <u>Short Sales</u> Short sales of Company Securities evidence an expectation on the part of the seller that the securities will decline in value, and therefore signal to the market that the seller has no confidence in the Company or its short-term prospects. In addition, short sales may reduce the seller's incentive to improve the Company's performance. For these reasons, short sales of Company Securities are prohibited by this Policy. Moreover, Section 16(c) of the Exchange Act prohibits Section 16 Insiders from engaging in short sales.
  - b. <u>Publicly Traded Options</u> A transaction in options is, in effect, a bet on the short-term movement of Company Securities and therefore creates the appearance that the Company Associate is trading based on inside information. Transactions in options also may focus the Company Associate's attention on short-term performance at the expense of the Company's long-term objectives. Accordingly, transactions in puts, calls or other derivative securities are prohibited by this Policy.
  - c. <u>Value Lock-In Transactions</u> Certain forms of hedging or monetization transactions, such as covered calls, zero-cost collars and forward sale contracts, allow a person to lock in much of the value of his or her stock holdings, often in exchange for all or part of the potential for upside appreciation in the stock. These transactions allow the person to continue to own the covered securities but without the full risks and rewards of ownership. When that occurs, the person may no longer have the same objectives as the Company's other shareholders. Therefore, the Company prohibits Company Associates from engaging in such transactions involving Company Securities.
  - d. <u>Pledges and Trading on Margin</u> Pledging of Company Securities as collateral for a loan, granting a lien on Company Securities or trading on margin based on Company Securities may result in a Company Associate being forced to sell Company Securities, for example, to meet a margin call. Insider trading rules continue to apply to sales of Company Securities made on your behalf by your broker or lender to satisfy a pledge or a margin call, whether or not you direct the broker or lender to sell the Company Securities. Therefore, the Company prohibits you from pledging or granting any other lien on Company Securities or engaging in margin transactions based on Company Securities.

#### D. Special Trading Restrictions on Designated Insiders

 <u>Trading Blackout Periods</u> – All Company Associates are prohibited from engaging in transactions in Company Securities while in possession of material non-public information. Accordingly, all Company Associates must limit transactions to periods when they can reasonably be satisfied that there are no non-public material pending developments of which they are aware, that might have an effect on the market price of Company Securities. In addition to this general prohibition applying to all Company Associates, there are further additional trading restrictions on Designated Insiders.

- 2. Purchases and sales of Company Securities by Designated Insiders, any member of the immediate family or any other persons living in the household of any such person will not be permitted at the following times:
  - during the period commencing as of the close of the markets on the 15th day of the last month in any fiscal quarter (if the 15th falls on a date that the markets are closed (*i.e.*, a holiday or weekend), then as of the close of the markets on the next day that the markets are regularly scheduled to be open) and ending as of the close of the markets on the 2nd full trading day after the Company's quarterly or annual results are publicly released; and
  - during such other periods as to which Designated Insiders are specifically advised.
- 3. <u>Mandatory Pre-Clearance Procedure</u> Individuals described in items (1), (2) and (3) of the definition of "Designated Insider," together with their immediate family members and other persons living in their household may not engage in any transaction (including making gifts) involving Company Securities, without first obtaining pre-clearance of the transaction from the Legal Department. Any such Designated Insider that is also a member of the Legal Department must obtain pre-clearance of the transaction from the General Counsel, except that the General Counsel must obtain pre-clearance of his or her own transactions from the senior most member of the Legal Department responsible for compliance with the securities laws. A request for pre-clearance must be submitted at least one (1) business day in advance of the proposed transaction. The Legal Department will then determine whether the transaction may proceed, and if applicable, assist in complying with the SEC's reporting requirements. In the event an approved transaction is not consummated within ten (10) trading days of receiving pre-clearance, the transaction must be re-approved before it may be consummated. The Legal Department may revoke a pre-clearance at any time.
- 4. <u>Rule 10b5-1 Plans</u> A Designated Insider may be able to trade in Company Securities during the restricted periods set forth above, if the Designated Insider has entered into a so-called Rule 10b5-1 plan. Rule 10b5-1 plans allow corporate insiders to establish a defense to insider trading allegations by effecting transactions pursuant to a pre-established, written plan that specifies (by formula, actual dates, etc.) when trades are to be made. The plan can be designed to allow purchases and sales even when the Designated Insider would otherwise be blocked by a blackout period or the possession of material inside information. (Contact the Legal Department (refer to <u>Contact Information (Exhibit 1)</u>) regarding how to set up a Rule 10b5-1 plan.) In all cases, a Rule 10b5-1 plan must (a) be in writing and in a form acceptable to the Company; (b) be acknowledged in writing by the Legal Department (or such other officer of the Company as may be designated from time to time) prior to the plan becoming effective; (c) contain certain terms and conditions as may be required by Rule 10b5-1 or by the Company; (d) not be entered into during a blackout period or when the Designated Insider is in possession of material non-public information; and (e) otherwise comply with the <u>Rule 10b5-1 Plan Guidelines (Exhibit 3</u>).
- 5. <u>Reporting Requirements</u> Any Designated Insider (or his or her broker) must report any transaction effected pursuant to a Rule 10b5-1 plan by the Designated Insider, any immediate family member of the Designated Insider or any other person living in the Designated Insider's household to the Legal Department no later than the day on which the trade's amount, date and price become known. (Reliance on the terms of the Rule 10b5-1 plan will not constitute sufficient "notice.")
- 6. <u>Certification</u> Each Designated Insider must certify his or her understanding of, and intent to comply with, the procedures set forth in this Policy annually and at such other times as may be requested by the Legal Department.

#### E. Special Procedures for Section 16 Insiders

Section 16 of the Exchange Act and the regulations thereunder require Section 16 Insiders to report to the SEC numerous types of transactions in Company Stock and related derivatives in which the Section 16 Insider has a direct or indirect "pecuniary interest." Such reporting is generally made on an SEC-prescribed document known as a "Form 4." The required reporting of transactions in Company Stock by Section 16 Insiders requires close coordination between the Legal Department and the broker handling such transactions. A knowledgeable, alert broker can act as a gatekeeper, helping ensure compliance with these pre-clearance procedures and helping prevent inadvertent violations.

- <u>Broker Procedures</u> We have worked out a coordinated procedure for trading Company Stock with Merrill Lynch. Those Section 16 Insiders who are not currently using Merrill Lynch as their broker are encouraged to enter all their Company Stock transactions through that firm. Details relating to the arrangement with Merrill Lynch are available from Human Resources. (Refer to <u>Contact Information</u> (Exhibit 1).)
- 2. Whether Section 16 Insiders choose to utilize Merrill Lynch or their own personal broker, we will require that (1) Section 16 Insiders and their brokers sign a Broker Instruction/Representation Form (refer to Form of Broker Instruction & Representation (Exhibit 2)) imposing two requirements on the broker handling transactions by Section 16 Insiders in Company Stock, or (2) where a Broker Instruction/Representation cannot be obtained, that Section 16 Insiders follow alternative procedures, as determined by the Legal Department from time to time:
  - a. not to enter any order (except for orders under pre-approved Rule 10b5-1 plans) without:
    - i. first verifying with the Company that the transaction was pre-cleared; and
    - ii. complying with the brokerage firm's compliance procedures (e.g., Rule 144) and
  - b. to report immediately to the Company via:
    - i. telephone; and
    - ii. in writing (via e-mail)

the details of every transaction involving Company Stock, including gifts, transfers and all Rule 10b5-1 plan transactions.

- 3. A fully executed Broker Instruction/Representation Form, if applicable, shall be provided to the Legal Department well in advance of any trading.
- Power of Attorney In order to enable the Company to prepare and file Form 4s on a timely basis, it is imperative that Section 16 Insiders sign and return a power of attorney, a copy of which may be obtained from the Legal Department. (Refer to <u>Contact</u> <u>Information (Exhibit 1)</u>.)

#### F. Post-Termination Transactions

- 1. Securities laws continue to apply to your transactions in Company Securities even after you have terminated employment. If you are in possession of material non- public information when your employment terminates, you may not trade in Company Securities until that information has become public or is no longer material.
- 2. Section 16 Insiders may have SEC reporting obligations for a limited period following termination of employment. The Legal Department will advise you of these requirements upon your termination.

#### G. Assistance with Compliance

- 1. The ultimate responsibility for adhering to this Policy and avoiding improper securities transactions rests with you.
- If you have any questions regarding this Policy or are unsure whether information relating to the Company or any other publicly traded company is "material" or whether it has been disclosed to the public, contact the Legal Department. (Refer to <u>Contact Information</u> <u>(Exhibit 1)</u>.) This Policy is not intended to address all conceivable questions about compliance with the securities laws. You should not try to resolve uncertainties, as the rules relating to insider trading are often complex and subject to severe consequences.

#### H. No Third-Party Beneficiaries

1. This Policy has been adopted to protect the good name, reputation, assets, businesses and prospects of Hertz Global Holdings, Inc., its subsidiaries and their affiliates. The Policy is not intended to, and does not, create any legal rights in any third parties, including investors, partners, licensees, creditors, customers, suppliers and others having business relations with such entities.

#### I. Adding / Removing a Designated Insider

- It is the responsibility of management to inform the Legal Department, on a continuous basis, of any additions or deletions of Designated Insiders. An email should be sent to the Legal Department representative listed on <u>Contact Information (Exhibit 1</u>), including the action to be taken (*i.e.*, addition or removal), the affected employee's full name, department name and email address. This employee will then be added or removed from the general distribution and from your Verification List (as defined below).
- 2. On a quarterly basis, approximately ten (10) days prior to a scheduled trading blackout, the Legal Department will distribute the thencurrent list of Designated Insiders (the "Verification List") in an effort to verify the accuracy of the list and to allow for the addition of new Designated Insiders and the removal of those no longer employed by the Company or who have been deemed to no longer have access to material non-public information. The accuracy of the Verification List is ultimately the responsibility of senior managers.

# **Exhibits and Related Policies**

### Exhibits/Attachments

Exhibit 1: Contact Information

Exhibit 2: Form of Broker Instruction/Representation

Exhibit 3: Rule 10b5-1 Plan Guidelines

#### **Related Policies**

None

#### Exhibit 1

### **Contact Information**

#### Legal Department:

| [*****]<br>[*****] |  |
|--------------------|--|
| [*****]<br>[*****] |  |
| [*****]<br>[*****] |  |

#### Human Resources:

[\*\*\*\*\*] [\*\*\*\*\*]

#### Form of Broker Instruction/Representation

[Date]

[ ] (the "<u>Covered Person</u>") has been designated by Hertz Global Holdings, Inc. (the "<u>Company</u>") as a Section 16 Insider pursuant to the Company's Insider Trading Policy (the "<u>Policy</u>"). Pursuant to this Policy, the Covered Person must comply with the provisions noted below when engaging in transactions involving securities in the Company ("<u>Company Securities</u>").

- <u>Trading Blackout Periods</u>. Transactions in Company Securities by the Covered Person, including any member of the immediate family or any other persons living in the household of the Covered Person, will not be permitted during the period commencing as of the close of the markets on the 15th day of the last month in any fiscal quarter (if the 15th falls on a date that the markets are closed (*i.e.*, a holiday or weekend), then as of the close of the markets on the next day that the markets are regularly scheduled to be open) and ending as of the close of the markets on the 2nd full trading day after the Company's quarterly or annual results are publicly released.
- 2. <u>Mandatory Pre-Clearance Procedure</u>. The Covered Person, including any immediate family members and other persons living in the household of the Covered Person, may not engage in any transaction involving Company Securities, without first obtaining pre-clearance of the transaction from the Legal Department. (Contact information is provided in <u>Appendix A</u>.) A request for pre-clearance must be submitted to the Legal Department at least one (1) business day in advance of the proposed transaction. The Legal Department will then determine whether the transaction may proceed and, if so, assist in complying with Section 16 reporting requirements. In the event an approved transaction is not consummated within ten (10) trading days of receiving pre-clearance, the transaction must be re-approved before it may be consummated. The Company, however, reserves the right to withdraw a pre-clearance at any time.
- 3. Broker Procedures. A broker representing a Covered Person in transactions in Company Securities is required to agree to the following:
  - a. to not assist in any transaction without (i) confirming that the transaction was either pre-approved under an approved Rule 10b5-1 plan or verifying with the Company's Legal Department that the proposed transaction is pre-cleared, and (ii) complying with the brokerage firm's compliance procedures, including complying with Rule 144 reporting, if applicable; and
  - to report immediately to the Company's Legal Department by telephone and in writing (which may include via e-mail (see <u>Appendix A</u>)), the details of every transaction involving Company Securities, including gifts, transfers and all Rule 10b5- 1 plan transactions.

#### BROKER:

I hereby acknowledge and agree to the "Broker Procedures" set forth in this letter.

Ву:\_\_\_\_\_

Name:

Title:

#### Appendix A

#### Form of Broker Instruction/Representation

Send the Form of Broker Instruction/Representation to the individuals noted below.

[\*\*\*\*\*] Phone: [\*\*\*\*\*] Email: [\*\*\*\*\*] [\*\*\*\*\*] Phone: [\*\*\*\*\*] Email: [\*\*\*\*\*] [\*\*\*\*\*] Phone: [\*\*\*\*\*] Phone: [\*\*\*\*\*]

Email: [\*\*\*\*\*]

#### Rule 10b5-1 Plan Guidelines

In addition to the matters set forth in Section D.3 of the Policy, the rules specified below are applicable to all Rule 10b5-1 plans (the "Trading Plan") adopted by individuals subject to the Policy.

#### General:

- The person entering into a Trading Plan must affirm his or her intent for the Trading Plan to comply with Rule 10b5-1.
- The counterparty to any Trading Plan must be a brokerage firm approved by the Company.
- Unless approved by the Legal Department, no person may have more than one Trading Plan in effect at one time.
- Unless approved by the Legal Department, no person may have more than one "single trade plan" in effect in any 12-month period. A "single trade plan" is a Trading Plan designed to effect the open-market purchase or sale of the total amount of Company Securities, subject to such plan as a single transaction.

#### Material Non-Public Information and Good Faith:

- The person entering into, modifying or terminating a Trading Plan must not be in possession of any material non-public information regarding the Company or Company Securities as of the date of entering into, modifying or terminating the Trading Plan.
- A Trading Plan of a Section 16 Insider must include a certification by such person that (1) he or she is not aware of any material non-public information about the Company or Company Securities and (2) he or she is adopting the plan in good faith and not as part of a plan or scheme to evade the prohibitions of Section 10(b) of the Exchange Act or Rule 10b-5 promulgated under the Exchange Act.
- The person entering into a Trading Plan must enter into the plan in good faith and not as part of a plan or scheme to evade the prohibitions of Section 10(b) of the Exchange Act or Rule 10b-5 promulgated under the Exchange Act.
- Once a person enters into a Trading Plan, the person must act in good faith with respect to the plan.

#### Timing:

- A Trading Plan may not be entered into, modified or terminated during a blackout period (to the extent the person is a Designated Insider).
- The person entering into or modifying a Trading Plan must include a cooling-off period in such Trading Plan. The minimum period of time between the date of executing or modifying the Trading Plan and the first trade executed thereunder must meet the requirements of Rule 10b5-1 as noted below.
  - A Trading Plan entered into, or modified by, a Section 16 Insider must include a cooling-off period of at least the later of: ninety (90) days after the adoption of the Trading Plan and two (2) business days following the disclosure of the Company's financial results in a Form 10-Q or Form 10-K for the fiscal quarter in which the plan was adopted or modified; provided, however, such cooling-off period need not exceed one hundred twenty (120) days; and
  - A Trading Plan entered into, or modified by, any other individual subject to this Policy must include a cooling-off period of at least thirty (30) days.

#### **Company Oversight and Disclosure:**

- A Trading Plan entered into, modified or terminated by a Section 16 Insider must be submitted to, and approved by, the Legal Department at least one week before such plan, modification or termination is to become effective.
- A Trading Plan shall be terminated or suspended during its term if the Company's Board of Directors or any authorized committee of the Company's Board of Directors or the Chief Executive Officer determines such termination to be in the best interests of the Company and so notifies the person who has entered into the Trading Plan.
- The person entering into, or trading pursuant to, a Trading Plan must cooperate with the Company's decisions regarding public disclosure of such Trading Plan, including disclosure in accordance with requirements imposed by the SEC.

#### Hertz Global Holdings, Inc. The Hertz Corporation

#### List of Subsidiaries

| Legal Entity                          | State or Jurisdiction<br>of Incorporation | Doing Business As            |
|---------------------------------------|---|------------------------------|
| Hertz Global Holdings, Inc.           | Delaware                                  |                              |
| Rental Car Intermediate Holdings, LLC | Delaware                                  |                              |
| The Hertz Corporation                 | Delaware                                  | Firefly                      |
|                                       |   | Hertz Car Sales              |
|                                       |   | Hertz Rent-A-Car             |
|                                       |   | -                            |
|                                       |   | Thrifty<br>Dollar Rent A Car |
|                                       |   |                              |
|                                       |   | Thrifty Car Rental           |
| U.S. and Countries Outside Europe     |   |                              |
| United States                         |   |                              |
| Thrifty Insurance Agency, Inc.        | Arkansas                                  |                              |
| Dollar Thrifty Automotive Group, Inc. | Delaware                                  |                              |
| Executive Ventures, Ltd.              | Delaware                                  |                              |
| Firefly Rent A Car LLC                | Delaware                                  | Firefly                      |
| Hertz Aircraft, LLC                   | Delaware                                  |                              |
| Hertz Canada Vehicles Partnership     | Delaware                                  |                              |
| Hertz Car Exchange Inc.               | Delaware                                  |                              |
| Hertz Car Sales LLC                   | Delaware                                  | Hertz Car Sales              |
| Hertz Dealership One LLC              | Delaware                                  |                              |
| HERTZ FHV #1, LLC                     | Delaware                                  |                              |
| HERTZ FHV #2, LLC                     | Delaware                                  |                              |
| HERTZ FHV #3, LLC                     | Delaware                                  |                              |
| HERTZ FHV #4, LLC                     | Delaware                                  |                              |
| HERTZ FHV #5, LLC                     | Delaware                                  |                              |
| HERTZ FHV #6, LLC                     | Delaware                                  |                              |
| HERTZ FHV #7, LLC                     | Delaware                                  |                              |
| HERTZ FHV #8, LLC                     | Delaware                                  |                              |
| HERTZ FHV #9, LLC                     | Delaware                                  |                              |
| HERTZ FHV #10, LLC                    | Delaware                                  |                              |
| HERTZ FHV #11, LLC                    | Delaware                                  |                              |
| HERTZ FHV #12, LLC                    | Delaware                                  |                              |
| HERTZ FHV #13, LLC                    | Delaware                                  |                              |
| HERTZ FHV #14, LLC                    | Delaware                                  |                              |
| HERTZ FHV #15, LLC                    | Delaware                                  |                              |
| HERTZ FHV #16, LLC                    | Delaware                                  |                              |
| Hertz Fleet Services, LLC             | Delaware                                  |                              |
| Hertz Funding Corp.                   | Delaware                                  |                              |
| Hertz General Interest LLC            | Delaware                                  |                              |
| Hertz Global Holdings, Inc.           | Delaware                                  |                              |

| Hertz Global Services Corporation<br>Hertz International, Ltd. | Delaware<br>Delaware   |                               |
|--|------------------------|-------------------------------|
| Hertz Investments, Ltd.  | Delaware               |                               |
| Hertz Local Edition Corp.                                      | Delaware               |                               |
| Hertz Local Edition Transporting, Inc.                         | Delaware               |                               |
| HERTZ MOBILITY HOLDINGS, LLC                                   | Delaware               |                               |
| Hertz NL Holdings, Inc.  | Delaware               |                               |
| Hertz System, Inc.   | Delaware               |                               |
| Hertz Technologies, Inc.                                       | Delaware               |                               |
| Hertz Transporting, Inc.                                       | Delaware               |                               |
| Hertz Vehicle Financing II LP                                  | Delaware               |                               |
| Hertz Vehicle Financing III LLC                                | Delaware               |                               |
| Hertz Vehicle Financing LLC                                    | Delaware               |                               |
| Hertz Vehicle Interim Financing LLC                            | Delaware               |                               |
| Hertz Vehicle Sales Corporation                                | Delaware               |                               |
| Hertz Vehicles LLC   | Delaware               |                               |
| HIL2 LLC   | Delaware               |                               |
| HVF II GP Corp.  | Delaware               |                               |
| Navigation Solutions, L.L.C.                                   | Delaware               |                               |
| Rental Car Group Company, LLC                                  | Delaware               |                               |
| Rental Car Intermediate Holdings, LLC                          | Delaware               |                               |
| SellerCo FSHCO Company   | Delaware               |                               |
| Smartz Vehicle Rental Corporation                              | Delaware               |                               |
| The Hertz Corporation  | Delaware               |                               |
| Hertz Corporate Center Property Owners' Association,           | Florida                |                               |
| Inc.   | Tionda                 |                               |
| SellerCo Corporation   | Illinois               |                               |
| SellerCo Mobility Solutions, Inc.                              | Illinois               |                               |
| Dollar Rent A Car, Inc.  | Oklahoma               |                               |
| DTG Operations, Inc.   | Oklahoma               | Dollar Airport Parking        |
|  |                        | Dollar Rent A Car             |
|  |                        |                               |
|  |                        | Firefly                       |
|  |                        | Quik Stop                     |
|  |                        | Thrifty Airport Parking       |
|  |                        | Thrifty Airport Valet Parking |
|  |                        | Thrifty Car Rental            |
|  |                        | Thrifty Car Sales Outlet      |
|  |                        | Thrifty Parking               |
|  |                        | Thrifty Truck Rental          |
|  | Oklahoma               | ,<br>,                        |
| DTG Supply, LLC<br>Rental Car Finance LLC                      | Oklahoma<br>Oklahoma   |                               |
|  | -                      |                               |
| Thrifty Car Sales, Inc.  | Oklahoma<br>Oklahoma   |                               |
| Thrifty Rent-A-Car System, LLC                                 | Oklanoma<br>Oklahoma   |                               |
| Thrifty, LLC   | -                      |                               |
| TRAC Asia Pacific, Inc.  | Oklahoma               |                               |
| Australia  | Australia              |                               |
| Ace Tourist Rentals (Aus) Pty Limited<br>HA Fleet Pty Ltd.     | Australia<br>Australia |                               |
| HA FIEL FLY LLU.   | Australia              |                               |
|  |                        |                               |

| Hertz Australia Pty. Limited  | Australia            |                    |  |
|---|----------------------|--------------------|--|
| Hertz Investment (Holdings) Pty. Limited                                      | Australia            |                    |  |
| Bermuda   |                      |                    |  |
| HIRE (Bermuda) Limited  | Bermuda              |                    |  |
| Brazil  |                      |                    |  |
| Hertz Do Brasil Ltda.   | Brazil               |                    |  |
| Canada  |                      |                    |  |
| 3216173 Nova Scotia Company   | Nova Scotia          |                    |  |
| CMGC Canada Acquisition ULC   | Nova Scotia          |                    |  |
| DTG Canada Corp.  | Nova Scotia          |                    |  |
| DTG Intermediate 1, ULC   | Nova Scotia          |                    |  |
| DTG Intermediate 2, ULC   | Nova Scotia          |                    |  |
| Hertz Canada (N.S.) Company   | Nova Scotia          |                    |  |
| 2232560 Ontario Inc.  | Ontario              |                    |  |
| Dollar Thrifty Automotive Group Canada Inc.                                   | Ontario              |                    |  |
| DTGC Car Rental L.P.  | Ontario              |                    |  |
| HC Limited Partnership  | Ontario              |                    |  |
| HCE Limited Partnership   | Ontario              |                    |  |
| Hertz Canada Finance Co., Ltd. (In Quebec-<br>Financement Hertz Canada Ltee.) | Ontario              |                    |  |
| Hertz Canada Limited  | Ontario              | Dollar             |  |
|   |                      | Dollar Rent A Car  |  |
|   |                      | Firefly            |  |
|   |                      | Hertz 24/7         |  |
|   |                      | Thrifty            |  |
|   |                      | Thrifty Car Rental |  |
| TCL Funding Limited Partnership   | Ontario              | -                  |  |
| SellerCo Fleet Leasing, Ltd.  | Quebec               |                    |  |
| China   |                      |                    |  |
| Hertz Car Rental Consulting (Shanghai) Co. Ltd.                               | Doonlo's Popublic o  | f                  |  |
|   | People's Republic of |                    |  |
|   | China                |                    |  |
| Japan   |                      |                    |  |
| Hertz Asia Pacific (Japan), Ltd.  | Japan                |                    |  |
| New Zealand   |                      |                    |  |
| Hertz New Zealand Holdings Limited  | New Zealand          |                    |  |
| Hertz New Zealand Limited   | New Zealand          |                    |  |
| Tourism Enterprises Ltd   | New Zealand          |                    |  |
| Singapore   |                      |                    |  |
| Hertz Asia Pacific Pte. Ltd.  | Singapore            |                    |  |
| South Korea   |                      |                    |  |
| Hertz Asia Pacific Korea Ltd  | South Korea          |                    |  |
| EUROPE  |                      |                    |  |
| Belgium   | Delaium              |                    |  |
| Hertz Belgium b.v.b.a.  | Belgium              |                    |  |
| Czech Republic  | One of Denvil "      |                    |  |
| Hertz Autopujcovna s.r.o.   | Czech Republic       |                    |  |
| France  |                      |                    |  |

| Hertz France S.A.S.<br>RAC Finance, SAS                                       | France<br>France           |
|---|----------------------------|
| Germany   |                            |
| Hertz Autovermietung GmbH   | Germany                    |
| Ireland   | ,                          |
| Apex Processing Limited   | Ireland                    |
| Dan Ryan Car Rentals Limited  | Ireland                    |
| Hertz Europe Service Centre Limited   | Ireland                    |
| HERTZ FLEET LIMITED   | Ireland                    |
| Hertz International RE Limited  | Ireland                    |
| Probus Insurance Company Europe Designated Activity                           |                            |
| Company   | Ireland                    |
| Italy   |                            |
| Hertz Fleet (Italiana) SrL  | Italy                      |
| Hertz Italiana Srl  | Italy                      |
| IFM SPV S.r.I.  | Italy                      |
|   |                            |
| HERTZ LUXEMBOURG, S.A.R.L.  | Luxembourg                 |
| Monaco  |                            |
| Hertz Monaco, S.A.M.  | Monaco                     |
| The Netherlands   |                            |
| Fleet Management France SAS   | Netherlands                |
| Hertz Automobielen Nederland B.V.   | Netherlands<br>Netherlands |
| Hertz Claim Management B.V.   |                            |
| Fleet Management Holdings B.V.  | Netherlands<br>Netherlands |
| Hertz Holdings Netherlands 2 B.V.<br>International Fleet Financing No. 2 B.V. | Netherlands                |
| Stuurgroep Fleet (Netherlands) B.V.   | Netherlands                |
| Slovakia  | nemenanus                  |
| Hertz Autopozicovna s.r.o.  | Slovakia                   |
| Spain   | Olovakia                   |
| Hertz de Espana S.L.  | Spain                      |
| United Kingdom  | Opani                      |
| Daimler Hire Limited  | United Kingdom             |
| Hertz (U.K.) Limited  | United Kingdom             |
| Hertz Accident Support Ltd.   | United Kingdom             |
| Hertz Claim Management Limited  | United Kingdom             |
| Hertz Europe Limited  | United Kingdom             |
| Hertz Fleet Financing UK Limited  | United Kingdom             |
| Hertz Holdings III UK Limited   | United Kingdom             |
| Hertz (U.K.) Receivables Limited  | United Kingdom             |
| Hertz Vehicle Financing U.K. Limited  | United Kingdom             |
| -   |                            |

# **Consent of Independent Registered Public Accounting Firm**

We consent to the incorporation by reference in the Registration Statement (Form S-8 No. 333-260913) pertaining to the Hertz Global Holdings, Inc. 2021 Omnibus Incentive Plan of our reports dated February 18, 2025, with respect to the consolidated financial statements of Hertz Global Holdings, Inc. and subsidiaries, and the effectiveness of internal control over financial reporting of Hertz Global Holdings, Inc. and subsidiaries, included in this Annual Report (Form 10-K) for the year ended December 31, 2024.

/s/ Ernst & Young LLP

Tampa, Florida February 18, 2025

## CERTIFICATION OF CHIEF EXECUTIVE OFFICER PURSUANT TO RULE 13a-14(a)/15d-14(a)

I, W. Gil West, certify that:

- 1. I have reviewed this Annual Report on Form 10-K for the year ended December 31, 2024 of Hertz Global Holdings, Inc.;
- Based on my knowledge, this report does not contain any untrue statement of a material fact or omit to state a material fact necessary to make the statements made, in light of the circumstances under which such statements were made, not misleading with respect to the period covered by this report;
- 3. Based on my knowledge, the financial statements, and other financial information included in this report, fairly present in all material respects the financial condition, results of operations and cash flows of the registrant as of, and for, the periods presented in this report;
- 4. The registrant's other certifying officer and I are responsible for establishing and maintaining disclosure controls and procedures (as defined in Exchange Act Rules 13a-15(e) and 15d-15(e)) and internal control over financial reporting (as defined in Exchange Act Rules 13a-15(f) and 15d-15(f)) for the registrant and have:
  - a. Designed such disclosure controls and procedures, or caused such disclosure controls and procedures to be designed under our supervision, to ensure that material information relating to the registrant, including its consolidated subsidiaries, is made known to us by others within those entities, particularly during the period in which this report is being prepared;
  - b. Designed such internal control over financial reporting, or caused such internal control over financial reporting to be designed under our supervision, to provide reasonable assurance regarding the reliability of financial reporting and the preparation of financial statements for external purposes in accordance with generally accepted accounting principles;
  - c. Evaluated the effectiveness of the registrant's disclosure controls and procedures and presented in this report our conclusions about the effectiveness of the disclosure controls and procedures, as of the end of the period covered by this report based on such evaluation; and
  - d. Disclosed in this report any change in the registrant's internal control over financial reporting that occurred during the registrant's most recent fiscal quarter (the registrant's fourth fiscal quarter in the case of an annual report) that has materially affected, or is reasonably likely to materially affect, the registrant's internal control over financial reporting; and
- 5. The registrant's other certifying officer and I have disclosed, based on our most recent evaluation of internal control over financial reporting, to the registrant's auditors and the audit committee of the registrant's board of directors (or persons performing the equivalent functions):
  - a. All significant deficiencies and material weaknesses in the design or operation of internal control over financial reporting which are reasonably likely to adversely affect the registrant's ability to record, process, summarize and report financial information; and
  - b. Any fraud, whether or not material, that involves management or other employees who have a significant role in the registrant's internal control over financial reporting.

Date: February 18, 2025

By: /s/ W. GIL WEST

#### CERTIFICATION OF CHIEF FINANCIAL OFFICER PURSUANT TO RULE 13a-14(a)/15d-14(a)

I, Scott M. Haralson, certify that:

- 1. I have reviewed this Annual Report on Form 10-K for the year ended December 31, 2024 of Hertz Global Holdings, Inc.;
- Based on my knowledge, this report does not contain any untrue statement of a material fact or omit to state a material fact necessary to make the statements made, in light of the circumstances under which such statements were made, not misleading with respect to the period covered by this report;
- 3. Based on my knowledge, the financial statements, and other financial information included in this report, fairly present in all material respects the financial condition, results of operations and cash flows of the registrant as of, and for, the periods presented in this report;
- 4. The registrant's other certifying officer and I are responsible for establishing and maintaining disclosure controls and procedures (as defined in Exchange Act Rules 13a-15(e) and 15d-15(e)) and internal control over financial reporting (as defined in Exchange Act Rules 13a-15(f) and 15d-15(f)) for the registrant and have:
  - a) Designed such disclosure controls and procedures, or caused such disclosure controls and procedures to be designed under our supervision, to ensure that material information relating to the registrant, including its consolidated subsidiaries, is made known to us by others within those entities, particularly during the period in which this report is being prepared;
  - b) Designed such internal control over financial reporting, or caused such internal control over financial reporting to be designed under our supervision, to provide reasonable assurance regarding the reliability of financial reporting and the preparation of financial statements for external purposes in accordance with generally accepted accounting principles;
  - c) Evaluated the effectiveness of the registrant's disclosure controls and procedures and presented in this report our conclusions about the effectiveness of the disclosure controls and procedures, as of the end of the period covered by this report based on such evaluation; and
  - d) Disclosed in this report any change in the registrant's internal control over financial reporting that occurred during the registrant's most recent fiscal quarter (the registrant's fourth fiscal quarter in the case of an annual report) that has materially affected, or is reasonably likely to materially affect, the registrant's internal control over financial reporting; and
- 5. The registrant's other certifying officer and I have disclosed, based on our most recent evaluation of internal control over financial reporting, to the registrant's auditors and the audit committee of the registrant's board of directors (or persons performing the equivalent functions):
  - a) All significant deficiencies and material weaknesses in the design or operation of internal control over financial reporting which are reasonably likely to adversely affect the registrant's ability to record, process, summarize and report financial information; and
  - b) Any fraud, whether or not material, that involves management or other employees who have a significant role in the registrant's internal control over financial reporting.

Date: February 18, 2025

By: /s/ SCOTT M. HARALSON

## CERTIFICATION OF CHIEF EXECUTIVE OFFICER PURSUANT TO RULE 13a-14(a)/15d-14(a)

I, W. Gil West, certify that:

- 1. I have reviewed this Annual Report on Form 10-K for the year ended December 31, 2024 of The Hertz Corporation;
- Based on my knowledge, this report does not contain any untrue statement of a material fact or omit to state a material fact necessary to make the statements made, in light of the circumstances under which such statements were made, not misleading with respect to the period covered by this report;
- 3. Based on my knowledge, the financial statements, and other financial information included in this report, fairly present in all material respects the financial condition, results of operations and cash flows of the registrant as of, and for, the periods presented in this report;
- 4. The registrant's other certifying officer and I are responsible for establishing and maintaining disclosure controls and procedures (as defined in Exchange Act Rules 13a-15(e) and 15d-15(e)) and internal control over financial reporting (as defined in Exchange Act Rules 13a-15(f) and 15d-15(f)) for the registrant and have:
  - a. Designed such disclosure controls and procedures, or caused such disclosure controls and procedures to be designed under our supervision, to ensure that material information relating to the registrant, including its consolidated subsidiaries, is made known to us by others within those entities, particularly during the period in which this report is being prepared;
  - b. Designed such internal control over financial reporting, or caused such internal control over financial reporting to be designed under our supervision, to provide reasonable assurance regarding the reliability of financial reporting and the preparation of financial statements for external purposes in accordance with generally accepted accounting principles;
  - c. Evaluated the effectiveness of the registrant's disclosure controls and procedures and presented in this report our conclusions about the effectiveness of the disclosure controls and procedures, as of the end of the period covered by this report based on such evaluation; and
  - d. Disclosed in this report any change in the registrant's internal control over financial reporting that occurred during the registrant's most recent fiscal quarter (the registrant's fourth fiscal quarter in the case of an annual report) that has materially affected, or is reasonably likely to materially affect, the registrant's internal control over financial reporting; and
- 5. The registrant's other certifying officer and I have disclosed, based on our most recent evaluation of internal control over financial reporting, to the registrant's auditors and the audit committee of the registrant's board of directors (or persons performing the equivalent functions):
  - a. All significant deficiencies and material weaknesses in the design or operation of internal control over financial reporting which are reasonably likely to adversely affect the registrant's ability to record, process, summarize and report financial information; and
  - b. Any fraud, whether or not material, that involves management or other employees who have a significant role in the registrant's internal control over financial reporting.

Date: February 18, 2025

By: /s/ W. GIL WEST

#### CERTIFICATION OF CHIEF FINANCIAL OFFICER PURSUANT TO RULE 13a-14(a)/15d-14(a)

I, Scott M. Haralson, certify that:

- 1. I have reviewed this Annual Report on Form 10-K for the year ended December 31, 2024 of The Hertz Corporation;
- Based on my knowledge, this report does not contain any untrue statement of a material fact or omit to state a material fact necessary to make the statements made, in light of the circumstances under which such statements were made, not misleading with respect to the period covered by this report;
- 3. Based on my knowledge, the financial statements, and other financial information included in this report, fairly present in all material respects the financial condition, results of operations and cash flows of the registrant as of, and for, the periods presented in this report;
- 4. The registrant's other certifying officer and I are responsible for establishing and maintaining disclosure controls and procedures (as defined in Exchange Act Rules 13a-15(e) and 15d-15(e)) and internal control over financial reporting (as defined in Exchange Act Rules 13a-15(f) and 15d-15(f)) for the registrant and have:
  - a) Designed such disclosure controls and procedures, or caused such disclosure controls and procedures to be designed under our supervision, to ensure that material information relating to the registrant, including its consolidated subsidiaries, is made known to us by others within those entities, particularly during the period in which this report is being prepared;
  - b) Designed such internal control over financial reporting, or caused such internal control over financial reporting to be designed under our supervision, to provide reasonable assurance regarding the reliability of financial reporting and the preparation of financial statements for external purposes in accordance with generally accepted accounting principles;
  - c) Evaluated the effectiveness of the registrant's disclosure controls and procedures and presented in this report our conclusions about the effectiveness of the disclosure controls and procedures, as of the end of the period covered by this report based on such evaluation; and
  - d) Disclosed in this report any change in the registrant's internal control over financial reporting that occurred during the registrant's most recent fiscal quarter (the registrant's fourth fiscal quarter in the case of an annual report) that has materially affected, or is reasonably likely to materially affect, the registrant's internal control over financial reporting; and
- 5. The registrant's other certifying officer and I have disclosed, based on our most recent evaluation of internal control over financial reporting, to the registrant's auditors and the audit committee of the registrant's board of directors (or persons performing the equivalent functions):
  - a) All significant deficiencies and material weaknesses in the design or operation of internal control over financial reporting which are reasonably likely to adversely affect the registrant's ability to record, process, summarize and report financial information; and
  - b) Any fraud, whether or not material, that involves management or other employees who have a significant role in the registrant's internal control over financial reporting.

Date: February 18, 2025

By: /s/ SCOTT M. HARALSON

## CERTIFICATION OF CHIEF EXECUTIVE OFFICER PURSUANT TO 18 U.S.C. SECTION 1350

In connection with the Annual Report of Hertz Global Holdings, Inc. (the "Company") on Form 10-K for the period ending December 31, 2024 as filed with the Securities and Exchange Commission on the date hereof (the "Report"), I, W. Gil West, Chief Executive Officer and Director of the Company, certify, pursuant to 18 U.S.C. Section 1350, as adopted pursuant to Section 906 of the Sarbanes-Oxley Act of 2002, that to my knowledge:

- (1) the Report, to which this statement is furnished as an Exhibit, fully complies with the requirements of section 13(a) or 15(d) of the Securities Exchange Act of 1934; and
- (2) the information contained in the Report fairly presents, in all material respects, the financial condition and results of operations of the Company.

Date: February 18, 2025

By: /s/ W. GIL WEST

## CERTIFICATION OF CHIEF FINANCIAL OFFICER PURSUANT TO 18 U.S.C. SECTION 1350

In connection with the Annual Report of Hertz Global Holdings, Inc. (the "Company") on Form 10-K for the period ending December 31, 2024 as filed with the Securities and Exchange Commission on the date hereof (the "Report"), I, Scott M. Haralson, Executive Vice President and Chief Financial Officer of the Company, certify, pursuant to 18 U.S.C. Section 1350, as adopted pursuant to Section 906 of the Sarbanes-Oxley Act of 2002, that to my knowledge:

- (1) the Report, to which this statement is furnished as an Exhibit, fully complies with the requirements of section 13(a) or 15(d) of the Securities Exchange Act of 1934; and
- (2) the information contained in the Report fairly presents, in all material respects, the financial condition and results of operations of the Company.

Date: February 18, 2025

By: /s/ SCOTT M. HARALSON

## CERTIFICATION OF CHIEF EXECUTIVE OFFICER PURSUANT TO 18 U.S.C. SECTION 1350

In connection with the Annual Report of The Hertz Corporation (the "Company") on Form 10-K for the period ending December 31, 2024 as filed with the Securities and Exchange Commission on the date hereof (the "Report"), I, W. Gil West, Chief Executive Officer and Director of the Company, certify, pursuant to 18 U.S.C. Section 1350, as adopted pursuant to Section 906 of the Sarbanes-Oxley Act of 2002, that to my knowledge:

- (1) the Report, to which this statement is furnished as an Exhibit, fully complies with the requirements of section 13(a) or 15(d) of the Securities Exchange Act of 1934; and
- (2) the information contained in the Report fairly presents, in all material respects, the financial condition and results of operations of the Company.

Date: February 18, 2025

By: /s/ W. GIL WEST

## CERTIFICATION OF CHIEF FINANCIAL OFFICER PURSUANT TO 18 U.S.C. SECTION 1350

In connection with the Annual Report of The Hertz Corporation (the "Company") on Form 10-K for the period ending December 31, 2024 as filed with the Securities and Exchange Commission on the date hereof (the "Report"), I, Scott M. Haralson, Executive Vice President and Chief Financial Officer of the Company, certify, pursuant to 18 U.S.C. Section 1350, as adopted pursuant to Section 906 of the Sarbanes-Oxley Act of 2002, that to my knowledge:

- (1) the Report, to which this statement is furnished as an Exhibit, fully complies with the requirements of section 13(a) or 15(d) of the Securities Exchange Act of 1934; and
- (2) the information contained in the Report fairly presents, in all material respects, the financial condition and results of operations of the Company.

Date: February 18, 2025

By: /s/ SCOTT M. HARALSON