







KOHĽS

Q3 2024 Results Presentation

November 26, 2024













Cautionary Statement Regarding Forward-Looking Information

This presentation contains "forward-looking statements" within the meaning of the Private Securities Litigation Reform Act of 1995. The Company intends forward-looking terminology such as "believes," "expects," "may," "will," "should," "anticipates," "plans," or similar expressions to identify forward-looking statements. Forward-looking statements include, but are not limited to, comments about Kohl's financial and capital allocation outlook, future financial plans, capital generation, management and deployment strategies, adequacy of capital resources and the competitive environment. Such statements are subject to certain risks and uncertainties, which could cause the Company's actual results to differ materially from those anticipated by the forward-looking statements. These risks and uncertainties include, but are not limited to, risks described more fully in Item 1A in the Company's Annual Report on Form 10-K, which are expressly incorporated herein by reference, and other factors as may periodically be described in the Company's filings with the SEC. Any number of risks and uncertainties could cause actual results to differ materially from those Kohl's expresses in its forward-looking statements, including macroeconomic conditions such as inflation. Forward-looking statements relate to the date initially made, and Kohl's undertakes no obligation to update them.

Non-GAAP Financial Measures

In addition, this presentation contains non-GAAP financial measures, including Adjusted Free Cash Flow. Reconciliations of all non-GAAP measures to the most directly comparable GAAP measures are included in the Appendix of this presentation.





- Our Strategic Priorities
- 2024 Outlook
- Q3 2024 Results

"Our third quarter results did not meet our expectations as sales remained soft in our apparel and footwear businesses. Although we had a strong collective performance across our key growth areas, including Sephora, home decor, gifting, and impulse, and also benefited from the opening of Babies "R" Us shops in 200 of our stores, these were unable to offset the declines in our core business. Importantly, we delivered gross margin expansion and managed expenses tightly in the quarter."

"We are not satisfied with our performance in 2024 and are taking aggressive action to reverse the sales declines. We must execute at a higher level and ensure we are putting the customer first in everything we do. We are approaching our financial outlook for the year more conservatively given the third quarter underperformance and our expectation for a highly competitive holiday season,"

Tom Kingsbury

Chief Executive Officer



Kohl's is building on a solid foundation









Our Strategic Priorities

FOCUSED ON FOUR OVERARCHING PRIORITIES TO

Drive Improved Sales and Profitability









Enhance the Customer Experience

- Re-establishing stores as key focal point to regain sales productivity
- Sephora sales expected to exceed \$2 billion by 2025
- \$2+ billion of incremental sales opportunity in new categories
- Driving customer engagement through more relevant apparel and footwear offerings

Accelerate and Simplify Our Value Strategies

- Increasing productivity through targeted offers and timely clearance events
- Enhancing value perception by offering more competitive and consistent pricing
- Expansion of co-brand credit card represents significant opportunity
- Leverage industry leading loyalty program (Kohl's Cash, Kohl's Rewards, Kohl's Card)

Manage Inventory and Expenses with Discipline

- Increasing inventory turns by embedding new inventory management processes
- Planning inventory down mid-single digits % with increased ability to chase
- Continuing to manage expenses tightly with greater marketing efficiency and automation

Strengthen the Balance Sheet

- Driving cash flow through inventory management and lower capital spend in 2024
- Reducing long-term debt and overall leverage
- Maintaining balanced capital allocation strategy and commitment to dividend

Sephora at Kohl's is a beauty share leader



- Total Sephora at Kohl's sales increased approximately 15% in Q3, including comparable sales growth of 9%
- Solid demand across offering, especially in our fragrance and hair care offerings driven in part by growth in brands such as Yves Saint Laurent, Sephora Collection, and Laneige
- Opportunity to strengthen cross-shopping through assortment and loyalty enhancements
- Highly accretive margins will remain a tailwind to overall company operating margin

\$1.4B+Sales in 2023

\$2B+ Sales Goal by 2025

~140

New Shops Opened in 2024 1,000+

Sephora at Kohl's shops as of Q3 2024

SEPHORA+KOHLS

COHES

Building early success in underpenetrated categories







- Underpenetrated categories represent a significant sales opportunity in the coming years
- Delivered incremental sales from our expanded assortments in home decor and pet, with seasonal and everyday decor up more than 50%
- Impulse sales in Q3 grew more than 40% as we introduced queuing lines in 200 additional stores
- Initial sales contribution from our partnership with Babies "R" Us as we opened ~200 in-store baby shops and expanded our baby gear and accessories presence on Kohls.com
- Expanded gifting assortment in Q3 to prepare for the holiday season





KOHLS

Taking aggressive action to improve sales trend







Drive Increased Traffic

- Increasing touchpoints with our most engaged customers through more targeted offers and direct mail
- Lean into social and digital marketing to drive new customer acquisition and capitalize on opportunity to leverage millions of new Kohl's Rewards members during the holiday season
- · Continuing to leverage Kohl's Cash and Kohl's Rewards as a value differentiator

Increase Inventory in Private Apparel Brands

- Balance our inventory buys in the near-term to ensure we have the proper support for our key private brands, which is already underway as evident with increased in-transit inventory at end of Q3
- Ensure we are leveraging market brands opportunistically through a chase approach rather than as a replacement for private brands

Regain Traction in Select Categories

- Jewelry: Reintroduced fine jewelry in 200 stores and expanded in-aisle placement of bridge jewelry in all stores this holiday season
- · Petites: Re-establishing presence by increasing offering and expanding to all stores in Q4
- Intimates: Accelerating newness with enhanced depth in key brands with incremental marketing support in Q4
- Legacy home (kitchen electrics, floor care, and bedding): Increasing innovation, new brand introductions, and stronger value messaging during the holiday season

2024 Outlook

2024 Outlook

METRIC **FULL YEAR GUIDANCE**

Net Sales (7%) to (8%) vs. 2023

Comp Sales (6%) to (7%) vs. 2023

Operating Margin

3.0% to 3.2%

Diluted EPS \$1.20 to \$1.50

Capital Allocation Outlook

- Capex: Approximately \$500 million
- Dividend: \$0.50 quarterly dividend payable December 24, 2024




















2024 Holiday

- Well-positioned to deliver the great experience and holiday value that customers expect from Kohl's in stores and digitally
- Compelling holiday assortment with expanded selection across apparel (sweaters, fleece, dresses) and gifting (Sephora, toys, jewelry, cozy bedding)
- Key growth categories of Sephora, home decor, gifting, impulse, and Babies "R" Us as well as seasonally relevant businesses like toys, jewelry, and home increase in importance in Q4
- Amplifying Kohl's Cash and Rewards to drive engagement and maximize important holiday shopping days



KOHES

Capital allocation priorities support balance sheet goals



→ Invest in the Business

Support growth-driving initiatives (Sephora, impulse, Babies "R" Us) with capex of ~\$500M in 2024

- Committed to Dividend

Return ~\$220M annually to shareholders through \$2.00 dividend per share (\$0.50 quarterly)

→ Reduce Debt

Pay off revolver and opportunistically address long-term maturities, including reducing long-term debt by \$113M in Q2 2024

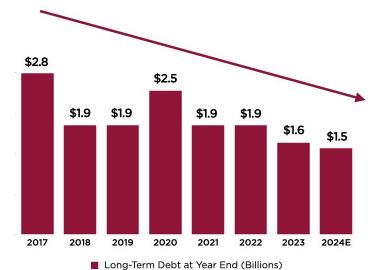
→ Share Repurchases

Resume share repurchases over the long-term with excess cash flow following improvement in overall leverage

COHES 14

Strengthening the balance sheet by reducing long-term debt

Kohl's has reduced long-term debt by more than \$1 billion since 2017



\$275M of notes retired in 2023

\$113M

May 2025 notes retired in June 2024

Key Balance Sheet Priorities

- Capitalize on additional opportunities to reduce debt
- Pay down revolver balance
- Rebuild cash balance

| Maturity | Coupon | \$ O/S (Millions) |
|----------|------------|----------------------|
| 7/2025 | 4.25% | 353 |
| 2029 | 7.25% | 42 |
| 2031 | 4.625% (1) | 500 |
| 2033 | 6.00% | 112 |
| 2037 | 6.875% | 101 |
| 2045 | 5.55% | 427 |
| Total | 5.12% | 1,535 |

Q3 2024 Results

KOHĽS

Q3 2024 Summary

Key Takeaways

- Q3 results did not meet our expectations as sales remained soft in our core apparel and footwear businesses
- Strong collective performance in our key growth areas, including Sephora, home decor, gifting, and impulse, and also benefited from the opening of Babies "R" Us shops in 200 of our stores
- Expanded gross margin by 20 basis points and managed expenses down approximately (5%)
- Reduced inventory by (3%) as compared to last year despite in-transit inventory increasing more than 40%

Q3 2024

- Q3 net sales declined (8.8%) versus Q3 2023 and comparable sales declined (9.3%)
- Gross margin increased 20 bps to last year driven by inventory management and lower freight expense, partially offset by higher digital penetration and increased promotional activity
- SG&A expense declined (5.1%) benefiting from tightly managed expenses across the organization, especially in corporate and store-related expenses
- Operating income of \$98M and net income of \$22M or \$0.20 per diluted share





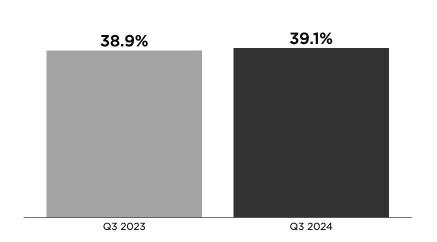


KOHĽS

Q3 2024 Gross Margin & SG&A Expense Performance

Gross Margin

Increased 20 bps vs Q3 2023

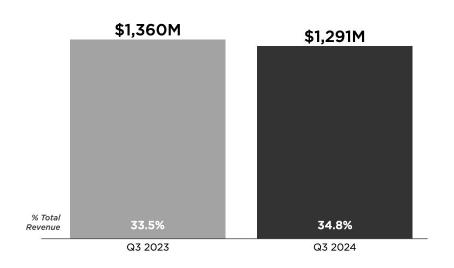


Q3 2024 Gross Margin Takeaways

- Inventory management and lower freight expense
- Higher digital penetration and increased promotional activity

SG&A Expense

Deleveraged 125 basis points vs Q3 2023



Q3 2024 SG&A Takeaways

- Tightly managed expenses across the organization, especially in corporate and store-related expenses
- · Investments in marketing, technology, and growth categories

COHES 18

Q3 Key Metrics

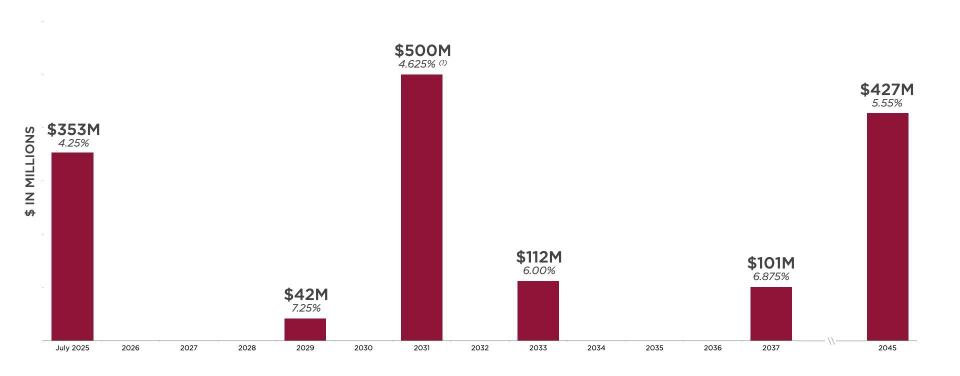
| Consolidated Statement of Operations | Three Months Ended | | | |
|--------------------------------------|--------------------|------------------|--|--|
| (Dollars in Millions) | November 2, 2024 | October 28, 2023 | | |
| Net Sales | \$ 3,507 | \$ 3,843 | | |
| Total Revenue | 3,710 | 4,054 | | |
| Gross Margin Rate | 39.1% | 38.9% | | |
| SG&A | 1,291 | 1,360 | | |
| Depreciation | 184 | 188 | | |
| Operating Income | 98 | 157 | | |
| Interest Expense | 76 | 89 | | |
| (Benefit) Provision for Income Taxes | - | 9 | | |
| Net Income | 22 | 59 | | |
| Diluted EPS | \$0.20 | \$0.53 | | |

| Key Balance Sheet Items (Dollars in Millions) | November 2, 202 | 24 | October 28, 2023 | |
|--|-----------------|-------|------------------|-------|
| Cash and Cash Equivalents | \$ | 174 | \$ | 190 |
| Merchandise Inventories | | 4,099 | | 4,239 |
| Accounts Payable | | 1,873 | | 1,918 |
| Borrowings under revolving credit facility | | 749 | | 625 |
| Current portion of Long-term debt | | 353 | | 111 |
| Long-term Debt | | 1,174 | | 1,638 |

| Key Cash Flow items | November 2, 2024 Three Months Ended | | November 2, 2024 Nine Months Ended | |
|--|-------------------------------------|-------|------------------------------------|-------|
| (Dollars in Millions) | | | | |
| Operating Cash Flow | \$ | (195) | \$ | 52 |
| Capital Expenditures | | (128) | | (367) |
| Net, Finance lease and Financing obligations | | (19) | | (61) |
| Adj. Free Cash Flow ⁽¹⁾ | \$ | (342) | \$ | (376) |

Appendix

Healthy debt stack with opportunities to address near-term maturities



Reconciliations

| Key Cash Flow Items (Dollars in Millions) | November 2, 2024 Three Months Ended | | November 2, 2024 Nine Months Ended | |
|---|--|-------|---------------------------------------|-------|
| Operating Cash Flow | \$ | (195) | \$ | 52 |
| Capital Expenditures | | (128) | | (367) |
| Free Cash Flow | | (323) | | (315) |
| Finance lease and financing obligation payments | | (20) | | (62) |
| Proceeds from financing obligations | | 1 | | 1 |
| Adjusted Free Cash Flow | | (342) | | (376) |

KOHL'S 2























